

Samsung Flash Memory Protector Version 1.1

FIPS 140-2 Non-Proprietary Security Policy Version 1.1

Last Update: 2016-05-09

Prepared by:
atsec information security corporation
9130 Jollyville Road, Suite 260
Austin, TX 78759
www.atsec.com

TABLE OF CONTENTS

1. INTRODUCTION	
1.1 Purpose of the Security Policy	
1.2 TARGET AUDIENCE	
1.3 DOCUMENT ORGANIZATION / COPYRIGHT	
2. CRYPTOGRAPHIC MODULE SPECIFICATION	4
2.1. DESCRIPTION OF MODULE	
2.2. DESCRIPTION OF APPROVED MODE	
2.3. CRYPTOGRAPHIC MODULE BOUNDARY	
2.3.1. Software Block Diagram	
3. CRYPTOGRAPHIC MODULE PORTS AND INTERFACES	
4. ROLES, SERVICES AND AUTHENTICATION	10
4.1. Roles	10
4.2. Services	10
4.3. OPERATOR AUTHENTICATION	
4.4. MECHANISM AND STRENGTH OF AUTHENTICATION	
5. PHYSICAL SECURITY	12
6. OPERATIONAL ENVIRONMENT	13
6.1. POLICY	13
7. CRYPTOGRAPHIC KEY MANAGEMENT	14
7.1. KEY AND CSP LIST	14
7.2. KEY/CSP GENERATION, ENTRY AND OUTPUT	
7.3. Key/CSP Storage and Zeroization	
8. ELECTROMAGNETIC INTERFERENCE/ELECTROMAGNETIC COMPATIBILITY (EMI/EMC)	16
9. POWER-UP TESTS	17
9.1. Cryptographic Algorithm Tests	17
9.2. Integrity Tests	17
10. DESIGN ASSURANCE	18
10.1. CONFIGURATION MANAGEMENT	
10.1.1. Versioning for FMP Driver	
10.1.2. Versioning for FMP	
10.2. DELIVERY AND OPERATION	
11. MITIGATION OF OTHER ATTACKS	
12. GLOSSARY AND ABBREVIATIONS	20
13 REFERENCES	21

 $^{^{\}circ}$ 2016 Samsung Electronics Co., Ltd./atsec information security. This document can be reproduced and distributed only whole and intact, including this copyright notice.

1.Introduction

This document is the non-proprietary FIPS 140-2 Security Policy for the Samsung Flash Memory Protector V1.1 cryptographic module. It contains a specification of the rules under which the module must operate and describes how this module meets the requirements as specified in FIPS PUB 140-2 (Federal Information Processing Standards Publication 140-2) for a Security Level 1 Software-Hybrid cryptographic module. This security policy is for the revalidation of the Samsung Flash Memory Protector module to include information about new test platform and minor code changes for performance enhancement. The security policy from the previous validated version of the module can be found on CMVP validation website under certificate #2507.

In this document, the terms "Samsung Flash Memory Protector", "cryptographic module" or "module" are used interchangeably to refer to the Samsung Flash Memory Protector.

1.1 Purpose of the Security Policy

There are three major reasons that a security policy is needed:

- it is required for FIPS 140-2 validation,
- it allows individuals and organizations to determine whether the cryptographic module, as implemented, satisfies the stated security policy, and
- it describes the capabilities, protection, and access rights provided by the cryptographic module, allowing individuals and organizations to determine whether it will meet their security requirements.

1.2 Target Audience

This document is part of the package of documents that are submitted for FIPS 140-2 conformance validation of the module. It is intended for the following people:

- Developers working on the release
- FIPS 140-2 testing lab
- Cryptographic Module Validation Program (CMVP)
- Consumers

1.3 Document Organization / Copyright

This non-proprietary security policy document may be reproduced and distributed only in its original entirety without any revision, ©2016 Samsung Electronics Co., Ltd.

2. Cryptographic Module Specification

2.1.Description of Module

The Samsung Flash Memory Protector V1.1 is classified as a multi-chip standalone software-hybrid module for FIPS 140-2 purposes. It is designed for the on-the-fly hardware encryption to flash memory including Disk Encryption, File Encryption and Dual Encryption (i.e. both File and Disk Encryption.) The logical cryptographic boundary for the module includes the cryptographic module software backed by hardware cryptography to support hardware-based cryptographic algorithms. The module includes the following components:

- Flash Memory Protector Driver
- Flash Memory Protector

The Flash Memory Protector Driver (FMP Driver) is the software component of the cryptographic module running in the Linux Kernel which calls the cryptographic algorithms implemented in the FMP hardware module for power-up self-tests, and also holds the FIPS status of the entire cryptographic module once the power-up self-test is completed successfully. All actual cryptographic functions are implemented within the hardware.

The Flash Memory Protector (FMP) is the hardware component of the cryptographic module which supports AES with CBC mode and XTS-AES encryption and decryption for confidentiality on storage devices. It resides in the Samsung Exynos Processor 8890. It is located between the external DRAM and Flash memory Device so that it can encrypt and decrypt the data quickly and reduce power consumption.

The hybrid cryptographic module is specified in the following table:

Component	Туре	Version Number	Parts Number / File Name
FMP Driver	Software	1.2	boot.img
FMP	Hardware	3.0.1	Samsung Exynos Processor 8890

Table 1: Components of the Hybrid Cryptographic Module

The module has been tested on the following platforms:

Device	Processor	0/S & Ver.
Samsung Galaxy S7 edge	ARMv8	Android Marshmallow 6.0.1

Table 2: Tested Platforms

The module is intended to meet the requirements of FIPS 140-2 Security Level 1 Overall. The table below shows the security level claimed for each of the eleven sections that comprise the validation:

FIPS 140-2 Sections	Security Level				
	N/A	1	2	3	4
Cryptographic Module Specification		Х			
Cryptographic Module Ports and Interfaces		Х			

[©] 2016 Samsung Electronics Co., Ltd./atsec information security. This document can be reproduced and distributed only whole and intact, including this copyright notice.

Roles, Services and Authentication		Х	
Finite State Model		Х	
Physical Security		X	
Operational Environment		Х	
Cryptographic Key Management		Х	
EMI/EMC		Х	
Self Tests		Х	
Design Assurance		Х	
Mitigation of Other Attacks	Х		

Table 3: Security Levels

2.2. Description of Approved Mode

The module supports only FIPS mode.

When the module is initialized during the kernel boot-up, the power-up self-test (including both software and hardware components) is executed automatically without any operator intervention. The module enters FIPS mode automatically if the power-up self-test completes successfully.

If any of self-tests fail during power-up, the module sets a global flag to FMP_FIPS_ERR_STATE and goes into Error state. All cryptographic services are prohibited in error state.

The status of the module can be determined using the following Linux command:

```
adb shell cat /sys/devices/fips_fmp/fips-fmp/fips_fmp_status
```

If the module is in FIPS mode, the above command returns the string "passed" to indicate that the power-up self-tests completed successfully. If the module is in an Error state, the above command returns the string "failed".

The module provides the following CAVP validated algorithms implemented in the FMP hardware module and FMP Driver:

Components	Algorithms	Standards	CAVS Certs #
FMP	AES CBC mode encryption and decryption with 128 and 256 bits key	FIPS 197	#3839
FMP	XTS-AES encryption and decryption with 128 and 256 bits key	SP 800-38E	#3839
FMP Driver	SHA-256	FIPS 180-4	#3163
FMP Driver	HMAC-SHA-256	FIPS 198-1	#2490

Table 4: Approved Algorithms

Note: According to SP 800-38E, the XTS-AES mode was designed only for the cryptographic protection of data on storage devices. This mode is only approved for storage application. The

[©] 2016 Samsung Electronics Co., Ltd./atsec information security. This document can be reproduced and distributed only whole and intact, including this copyright notice.

module also checks the XTS-AES key (i.e., concatenation of two AES keys: Key_1 and Key_2) to ensure Key_1 is different than Key_2.

2.3. Cryptographic Module Boundary

The physical boundary of the module is the physical boundary of the device that contains the module. Consequently, the embodiment of the module is a multi-chip standalone cryptographic module.

2.3.1.Software Block Diagram

In the following diagram, the bidirectional arrows depict the flow of the status, control and data. The operations within the logical cryptographic boundary (the blue dotted region) use the cipher from the hardware that is included in the logical boundary.

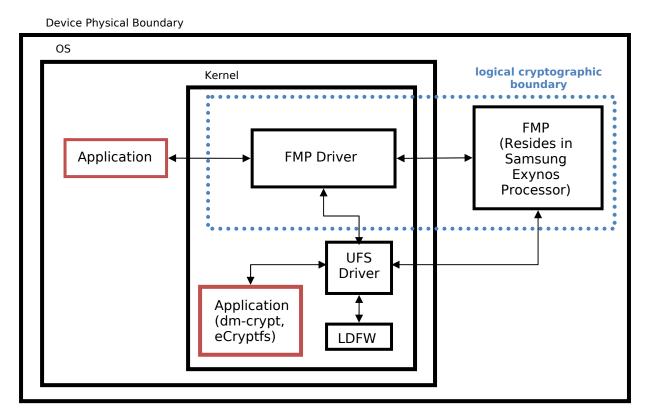


Figure 1: Cryptographic Boundary

2.3.2.Hardware Block Diagram

The following figure illustrates the various data, status and control paths through the cryptographic module. Inside, the physical boundary of the module, the mobile device consists of standard integrated circuits, including processors and memory. These do not include any security-relevant, semi- or custom integrated circuits or other active electronic circuit elements.

[©] 2016 Samsung Electronics Co., Ltd./atsec information security. This document can be reproduced and distributed only whole and intact, including this copyright notice.

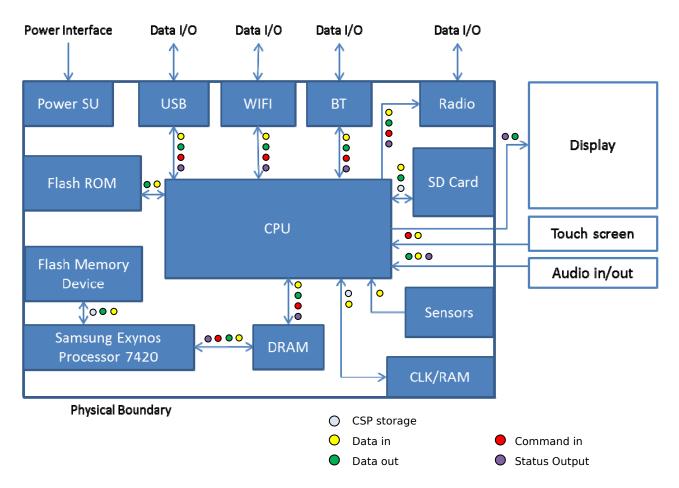


Figure 2: Device Physical Boundary



Figure 3: Samsung Exynos Processor 8890

[©] 2016 Samsung Electronics Co., Ltd./atsec information security. This document can be reproduced and distributed only whole and intact, including this copyright notice.

In the following diagram, the bidirectional arrows depict the flow of the status, control and data. The CSPs and settings are passed via memory and processed by the FMP hardware module.

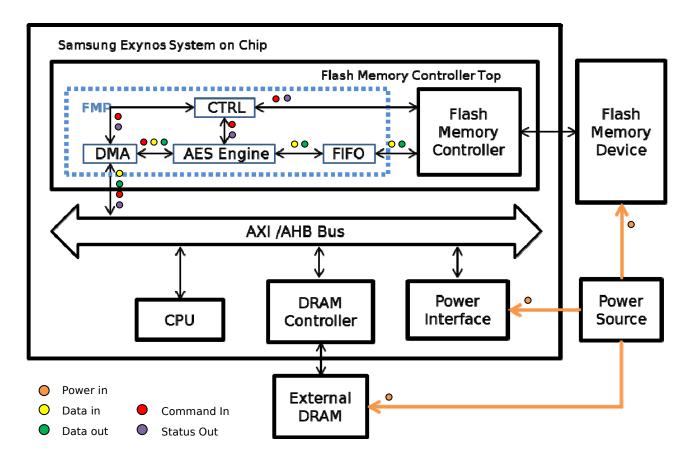


Figure 4: FMP Hardware Block Diagram

[©] 2016 Samsung Electronics Co., Ltd./atsec information security. This document can be reproduced and distributed only whole and intact, including this copyright notice.

3. Cryptographic Module Ports and Interfaces

FIPS Interface	API Interface	Physical Interface
Data Input	API input parameters	DMA, FIFO
Data Output	API output parameters	DMA, FIFO
Control Input	API function calls	DMA, CTRL
Status Output	API return codes, kernel log messages, /sys/devices/fips_fmp/fips- fmp/fips_fmp_status	DMA, CTRL
Power Input	Physical power connector	Outside of the FMP

Table 5: Ports and Interfaces

4. Roles, Services and Authentication

4.1.Roles

Role	Description
User	Perform general security services, including cryptographic operations and other Approved security functions.
Crypto Officer (CO)	Perform initialization of Module.

Table 6: Roles

The module meets all FIPS 140-2 level 1 requirements for Roles and Services, implementing both User and Crypto Officer roles. The module does not allow concurrent operators.

The User and Crypto Officer roles are implicitly assumed by the entity accessing services implemented by the module. No further authentication is required. The Crypto Officer can initialize the module.

4.2.Services

The module does not support bypass capability. The DW3 field in the DMA descriptor stores the flag for mode and algorithm that will be used for Disk Encryption and/or File Encryption in the FMP. When security functions are requested from the FMP (i.e. the flags are set to b01 or b10), all plaintext entered in the FMP will be encrypted. When the flag is set to b00 for both Disk Encryption and File Encryption, no security function is requested from the FMP and no plaintext enters within the module boundary.

The following table describes the services available in FIPS-Approved mode:

Service	Roles		Keys/CSPs	Access (Read "R",	
	User	8		Write "W", Execute "X")	
AES encryption and decryption with CBC mode for File Encryption Input: DMA descriptor Output: Return success or fail	✓		128 and 256 bit keys	R, W, X	
XTS-AES encryption and decryption for File Encryption Input: DMA descriptor Output: Return success or fail	✓		128 and 256 bit keys	R, W, X	
XTS-AES encryption and decryption for Disk Encryption Input: DMA descriptor Output: Return success or fail	√		128 and 256 bit keys	R, W, X	

[©] 2016 Samsung Electronics Co., Ltd./atsec information security. This document can be reproduced and distributed only whole and intact, including this copyright notice.

Service	Roles		Roles		Roles		Roles		Keys/CSPs	Access (Read "R",
	User	8		Write "W", Execute "X")						
Self-Test (Self-test is executed automatically when device is booted or restarted)	√		HMAC key for Integrity Test, 128 and 256 bit AES keys for Known- Answer Test	R, X						
Check Status/Get State	✓		N/A	R						
Zeroization	✓		AES 128 or 256 bits key	R, W, X						
Module Initialization		✓	N/A	N/A						

Table 7: Approved Services

Note: The SHA and HMAC implementations in the module are only used for Integrity Test of the module during power-on. They should not be used for any other purpose.

4.3. Operator Authentication

There is no operator authentication; assumption of role is implicit by action.

4.4. Mechanism and Strength of Authentication

No authentication is required at security level 1; authentication is implicit by assumption of the role.

5.Physical Security

The Samsung Flash Memory Protector is a software-hybrid module that operates on a multi-chip standalone platform which conforms to the Level 1 requirements for physical security. The hardware portion of the cryptographic module is a production grade component. The cryptographic module must be used in a commercial off the shelf (COTS) mobile device. The mobile device shall be comprised of production grade components with standard passivation (a sealing coat applied over the chip circuitry to protect it against environmental and other physical damage) and a production grade enclosure that completely surrounds the cryptographic module.

© 2016 Samsung Electronics Co., Ltd./atsec information security. This document can be reproduced and distributed only whole and intact, including this copyright notice.

6.Operational Environment

The operating system shall be restricted to a single operator mode of operation. The procurement, build and configuring procedure are controlled. The module is installed into a commercial off-the-shelf (COTS) mobile device by the customer. Therefore the operational environment is considered non-modifiable.

6.1.Policy

The operating system shall be restricted to a single operator mode of operation (i.e., concurrent operators are explicitly excluded). The external application that makes calls to the cryptographic module is the single user of the cryptographic module, even when the application is serving multiple clients.

7. Cryptographic Key Management

7.1.Key and CSP List

The CSPs are provided in a DMA descriptor that is setup by the third party applications. The DMA descriptor includes the following information: the address for the data blocks, data length, key length, mode, algorithm, Disk Encryption IV, File Encryption IV, File Encryption Key and File Tweak Key. The Flash Memory Controller (FMC) reads the information in the DMA descriptor and passes it into the FMP module. The Disk Encryption Key is stored in a loadable firmware (LDFW) where the LDFW is out of the module boundary, and loaded into a register for FMP when Disk Encryption services are requested.

The following table lists the Keys and CSPs in the module:

Name	Size	Entry/ Output	Storage	Zeroization
AES CBC key for File Encryption	256 bits		1	API to clear out the
XTS-AES key for File Encryption		FMP module at the hardware level.	descriptor.	sensitive information in the DMA descriptor.
XTS-AES key for Disk Encryption		register for the FMP module to read.	firmware that is outside of the module. The third party applications load the key in the register before requesting the cryptographic	Call the zeroization API to clear out the sensitive information in the DMA descriptor and the Disk Encryption Key in firmware.
Note: The following keys are not a CSP according to IG 7.4 as they are only used for integrity test and known-answer tests during power-up of the module.				
HMAC key for Integrity Test	344 bits		the binary.	Key zeroization is not subject for these
AES keys for Known-Answer Test	128 or 256 bits	N/A		keys according to IG 7.4.

Table 8: Keys and CSPs

7.2.Key/CSP Generation, Entry and Output

The module does not provide any key generation service or perform key generation for any of its Approved algorithms. The keys are provided by the third party applications and stored in a DMA descriptor located in the memory.

The cryptographic module does not provide any asymmetrical algorithms or key establishment methods. Manual key entry or key output capabilities are not provided. All CSPs can only be exchanged in the memory via a DMA descriptor which occurs within the physical boundary of the device and therefore may be passed to the module in plaintext.

^{© 2016} Samsung Electronics Co., Ltd./atsec information security. This document can be reproduced and distributed only whole and intact, including this copyright notice.

7.3.Key/CSP Storage and Zeroization

As all CSPs are stored in a DMA descriptor located in the memory, it is the user's responsibility to destroy the sensitive information in the DMA descriptor using FIPS Pub 140-2 compliant procedures. The cryptographic module itself does not destroy externally stored keys and secrets since it does not own these CSPs. The zeroization API function is provided by the module to clear out the sensitive information stored in PRD table for DMA descriptor with 0s. No CSP is passed in the FMP Driver and no CSP is stored within the cryptographic module boundary.

© 2016 Samsung Electronics Co., Ltd./atsec information security. This document can be reproduced and distributed only whole and intact, including this copyright notice.

8. Electromagnetic Interference/Electromagnetic Compatibility (EMI/EMC)

The module is a software-hybrid module that has been tested on the test platform listed in section 2.1. The Samsung FMP hardware component cannot be certified by the FCC as it is not a standalone device. The test platform is accepted by the FCC with the following information:

Test Firm: PCTEST Engineering Laboratory, Inc.

Test Firm Registration Number: #159966

The test platform which runs the module conforms to the EMI/EMC requirements specified by 47 Code of Federal Regulations, Part 15, Subpart B, Unintentional Radiators, Digital Devices, Class B (i.e., for home use).

FCC ID: A3LSMG935F

© 2016 Samsung Electronics Co., Ltd./atsec information security. This document can be reproduced and distributed only whole and intact, including this copyright notice.

9.Power-Up Tests

Power-Up tests consist of software integrity tests and known-answer tests (KAT) of algorithm implementations. The power-up self-tests are automatically performed without any operator intervention during loading of the module. If any of the power-up self-tests fail, the module will returns the error codes to the calling application, print the specific error message in the kernel log, set the global variable fmp_fips_state to FMP_FIPS_ERR_STATE and set the global variable fips_fmp_result to 0 which the status Linux command listed in section 2.2 will return the string "failed" to indicate the module is in error state. Data output is prohibited and no further cryptographic operation is allowed in the error state. To recover from the error state, reinitialization is possible by doing a reboot to set the module to the power-on state.

If the power-up self-tests are completed successfully, the module will set the global variable fmp_fips_state to FMP_FIPS_SUCCESS_STATE and set the global variable fips_fmp_result to 1 which the status Linux command will return the string "passed" to indicate the module is in FIPS mode.

FIPS 140-2 explicitly allows that the on-demand test can be fulfilled with a power cycle of the module. Hence, a power cycle and its associated power-on self-test is the methodology used to perform the "on-demand" tests.

9.1. Cryptographic Algorithm Tests

Algorithm	Test
AES with CBC mode	KAT – Encryption and Decryption are tested separately
XTS-AES	KAT – Encryption and Decryption are tested separately
SHA-256	KAT
HMAC-SHA-256	KAT

Table 9: Power-Up Cryptographic Algorithm Tests

9.2.Integrity Tests

At build time, the HMAC-SHA-256 values of only the module code (available in .text, .rodata and .init.text sections of kernel image) are calculated based on different offset values which the offset values define the kernel position at boot. Then, these HMAC-SHA-256 values of the module code with their associated offset values are updated in the kernel image itself as a read-only data.

At run time, the module calculates the HMAC-SHA-256 value of only the module code (.text, .init.text and .rodata sections of running kernel). Then, the module retrieves the build time HMAC-SHA-256 value of the module based on the offset value in the current kernel position and compares the build time HMAC-SHA-256 value with the calculated run-time HMAC-SHA-256 value. If this calculated run-time HMAC-SHA-256 value is the same as the build time HMAC-SHA-256 value, Integrity test is considered passed. If calculated and stored values do not match, set error state, FMP_FIPS_ERR_STATE.

[©] 2016 Samsung Electronics Co., Ltd./atsec information security. This document can be reproduced and distributed only whole and intact, including this copyright notice.

10.Design Assurance

10.1.Configuration Management

10.1.1. Versioning for FMP Driver

Perforce is used as the repository for both source code and documents for the FMP Driver. All source code and documents are maintained in an internal server. Release is based on the Changelist number, which is auto-generated. Every check-in process creates a new Changelist number.

Versions of controlled items include information about each version. For documentation, revision history inside the document provides the current version of the document. Version control maintains the all the previous versions and the version control system automatically numbers revisions. For source code, unique information is associated with each version such that source code versions can be associated with binary versions of the final product. The source code of the module available in the Samsung internal Perforce repository is used to build the target binary.

10.1.2. Versioning for FMP

IMS IP configuration management system is a Samsung in-house management system used to maintain documentation for the FMP and the delivery of different versions of the FMP hardware design to the chip development team. Each version of IMS is composed as {Module Category} {Module Name} {Version Number}.

The individual design files of the FMP hardware are maintained by Perforce in an internal server. Every check-in process creates a new Changelist number, which is auto-generated, to keep track of the changes of the individual design files of the FMP hardware.

10.2. Delivery and Operation

The cryptographic module is never released as source code. The module sources are stored and maintained at a secure development facility with controlled access.

The FMP Driver is a built-in kernel module within the device Linux kernel image. A product that does not need a FIPS 140-2 certified cryptographic module may decide to change the build flag CONFIG_FIPS_FMP in Kernel config. The development team and the manufacturing factory share a secured internal server for exchanging binary software images. The factory is also a secure site with strict access control to the manufacturing facilities. The module binary is installed on the mobile devices (phone and tablets) using direct binary image installation at the factory. The mobile devices are then delivered to mobile service operators. Users cannot install or modify the module. The developer also has the capability to deliver software updates to service operators who in turn can update end-user phones and tablets using Over-The-Air (OTA) updates. Alternatively, the users may bring their mobile devices to service stations where authorized operators may use developer-supplied tools to install software updates on the phone. The developer vets all service providers and establishes secure communication with them for delivery of tools and software updates. If the binary is modified by an unauthorized entity, the device has a feature to detect the change and thus not accept the binary modified by the unauthorized entity.

11. Mitigation of Other Attacks

No other attacks are mitigated.

 $^{\circ}$ 2016 Samsung Electronics Co., Ltd./atsec information security. This document can be reproduced and distributed only whole and intact, including this copyright notice.

12. Glossary and Abbreviations

AES Advanced Encryption Specification

CAVP Cryptographic Algorithm Validation Program

CBC Cipher Block Chaining

CMVP Cryptographic Module Validation Program

CO Crypto Officer

COTS Commercial Off The Shelf **CSP** Critical Security Parameter

DMA Direct Memory Access

FCC Federal Communications Commission

FIPS Federal Information Processing Standards Publication

FMC Flash Memory Controller Flash Memory Protector

HMAC Hash Message Authentication Code

IV Initial Vector

KAT Known Answer TestLDFW Loadable Firmware

NIST National Institute of Science and Technology

O/S Operating System

OTA Over-The-Air

SHA Secure Hash Algorithm

XTS XEX Tweakable Block Cipher with Ciphertext Stealing

13.References

- [1] FIPS 140-2 Standard, http://csrc.nist.gov/groups/STM/cmvp/standards.html
- [2] FIPS 140-2 Implementation Guidance, http://csrc.nist.gov/groups/STM/cmvp/standards.html
- [3] FIPS 140-2 Derived Test Requirements, http://csrc.nist.gov/groups/STM/cmvp/standards.html
- [4] FIPS 197 Advanced Encryption Standard, http://csrc.nist.gov/publications/PubsFIPS.html
- [5] FIPS 180-4 Secure Hash Standard, http://csrc.nist.gov/publications/PubsFIPS.html
- [6] FIPS 198-1 The Keyed-Hash Message Authentication Code (HMAC), http://csrc.nist.gov/publications/PubsFIPS.html
- [7] SP 800-38E Recommendation for Block Cipher Modes of Operation: The XTS-AES Mode for Confidentiality on Storage Devices, http://csrc.nist.gov/publications/PubsSPs.html