| 1 2 | Draft NIST Special Publication 800-116 Revision 1 |
|--------|--|
| 3 | A Recommendation for the Use of PIV |
| 4 | Credentials in Physical Access Control |
| 4 | |
| 5 | Systems (PACS) |
| 6 | |
| 7 | Hildegard Ferraiolo |
| 8 | David Cooper |
| 9 | Nabil Ghadiali |
| 10 | Jason Mohler |
| 11 | Vincent Johnson |
| 12 | Steven Brady |
| 13 | |
| 14 | |
| 15 | This publication is available free of charge |
| 16 | |
| 17 | |
| 18 | |
| 19 | INFORMATION SECURITY |
| 20 | |
| 21 | |



| Draft NIST Special Publication 800-11 Revision | 22 23 |
|--|----------|
| | |
| | 24 |
| A Recommendation for the Use of PIV | 25 |
| Credentials in Physical Access Contro | 26 |
| Systems (PACS | 27 |
| Hildegard Ferraio | 28 |
| David Coop | 29 |
| Computer Security Division | 30 |
| Information Technology Laborato | 31 |
| | 32 |
| Nabil Ghadia | 33 |
| National Gallery of A | 34 |
| Washington, L | 35 36 |
| Jason Mohl | 30 37 |
| Vincent Johnse | 38 |
| Steven Brad | 39 |
| Electrosoft Services, In | 40 |
| Reston, Virgin | 41 |
| | 42 |
| This publication is available free of char | 43 |
| | 44 |
| | 45 |
| December 20 | 46 |
| | 47 |
| SUPPTINENT OF COMMENT SUPPTINENT OF COMMENT SUPPTINE SUPPTINE SUPPTINE SUPPTINE SUPPTINE SUPPTINE SUPPTINE SUPPTINE SUPPTINE SUPPTINE SUPPTINE SUPPTINE SUPPTINE SUPPTINE SUPPTINE SUPPTINE SUPPTINE S | 48 49 |
| | 47 |

National Institute of Standards and Technology Willie May, Under Secretary of Commerce for Standards and Technology and Director

U.S. Department of Commerce Penny Pritzker, Secretary

Authority

56 This publication has been developed by NIST in accordance with its statutory responsibilities under the 57 Federal Information Security Modernization Act (FISMA) of 2014, 44 U.S.C. § 3541 et seq., Public Law 58 (P.L.) 113-283. NIST is responsible for developing information security standards and guidelines, 59 including minimum requirements for federal information systems, but such standards and guidelines shall 60 not apply to national security systems without the express approval of appropriate federal officials exercising policy authority over such systems. This guideline is consistent with the requirements of the 61 62 Office of Management and Budget (OMB) Circular A-130.

63 Nothing in this publication should be taken to contradict the standards and guidelines made mandatory 64 and binding on federal agencies by the Secretary of Commerce under statutory authority. Nor should 65 these guidelines be interpreted as altering or superseding the existing authorities of the Secretary of Commerce, Director of the OMB, or any other federal official. This publication may be used by 66 67 nongovernmental organizations on a voluntary basis and is not subject to copyright in the United States. 68 Attribution would, however, be appreciated by NIST.

| 6 | [|
|----|---|
| 70 | ĺ |
| 7 | 1 |

73

National Institute of Standards and Technology Special Publication 800-116 Revision 1 9 0 Natl. Inst. Stand. Technol. Spec. Publ. 800-116 Revision 1, 85 pages (December 2015) 71 CODEN: NSPUE2 72

This publication is available free of charge

74 Certain commercial entities, equipment, or materials may be identified in this document in order to describe an 75 experimental procedure or concept adequately. Such identification is not intended to imply recommendation or 76 endorsement by NIST, nor is it intended to imply that the entities, materials, or equipment are necessarily the best 77 available for the purpose.

78 There may be references in this publication to other publications currently under development by NIST in 79 accordance with its assigned statutory responsibilities. The information in this publication, including concepts and 80 methodologies, may be used by federal agencies even before the completion of such companion publications. Thus, 81 until each publication is completed, current requirements, guidelines, and procedures, where they exist, remain 82 operative. For planning and transition purposes, Federal agencies may wish to closely follow the development of 83 these new publications by NIST.

84 Organizations are encouraged to review all draft publications during public comment periods and provide feedback 85 to NIST. Many NIST cybersecurity publications, other than the ones noted above, are available at 86 http://csrc.nist.gov/publications.

87 Public comment period: December 28, 2015through February 1, 2016 88 All comments are subject to release under the Freedom of Information Act (FOIA). 89 National Institute of Standards and Technology 90 Attn: Computer Security Division, Information Technology Laboratory 91 100 Bureau Drive (Mail Stop 8930) Gaithersburg, MD 20899-8930 92 Email: piv comments@nist.gov

Reports on Computer Systems Technology

95 The Information Technology Laboratory (ITL) at the National Institute of Standards and Technology (NIST) promotes the U.S. economy and public welfare by providing technical 96 leadership for the Nation's measurement and standards infrastructure. ITL develops tests, test 97 98 methods, reference data, proof of concept implementations, and technical analyses to advance 99 the development and productive use of information technology. ITL's responsibilities include the development of management, administrative, technical, and physical standards and guidelines for 100 101 the cost-effective security and privacy of other than national security-related information in 102 federal information systems. The Special Publication 800-series reports on ITL's research, 103 guidelines, and outreach efforts in information system security, and its collaborative activities 104 with industry, government, and academic organizations.

105

Abstract

106 This recommendation provides a technical guideline to use Personal Identity Verification (PIV)

107 Cards in physical access control systems (PACS); enabling federal agencies to operate as

108 government-wide interoperable enterprises. This recommendation covers the risk-based strategy

109 to select appropriate PIV authentication mechanisms as expressed within [FIPS201].

- 110
- 111

112

Keywords

- 113 credential; e-authentication; identity assurance level; identity credential; issuance; PACS; PIV
- 114 authentication mechanisms; PIV cards; PKI; validation

Acknowledgements

117 The authors of SP 800-116 Revision 1 (Hildegard Ferraiolo and David Cooper of NIST; Nabil 118 Ghadiali of the National Gallery of Art; and Jason Mohler, Vincent Johnson, and Steven Brady 119 of Electrosoft Services, Inc.) wish to thank William MacGregor, Ketan Mehta, and Karen 120 Scarfone for their substantial contribution towards the original version of this publication. The 121 authors also gratefully acknowledge and appreciate the support and contributions by many others in the public and private sectors whose helpful and beneficial comments greatly enhance the 122 utility of this publication. Special thanks to the Interagency Security Committee (ISC), the 123 124 General Services Administration, the Department of Homeland Security, the Department of 125 Defense, and the Office of Management and Budget for their review and contributions to this 126 document. 127 128 129 Audience 130 This document is intended for government officials responsible for implementing Homeland 131 Security Presidential Directive-12 (HSPD-12) compliant physical access control systems 132 (PACS). This document will also aid government executives (i.e., decision makers) in evaluating 133 business cases and developing strategies for their departments or agencies. Information in this 134 document is also useful to government contractors and physical security vendors that provide

135 HSPD-12 systems, products, and integration services.

137 Executive Summary

138 Prior to Homeland Security Presidential Directive-12 [HSPD-12], the physical access control systems (PACS) deployed in many federal buildings were facility-centric rather than enterprise-139 140 centric and utilized proprietary PACS architectures. Therefore, many issued identification (ID) cards operated only with the PACS for which they were issued. The technologies used in these 141 142 systems typically offered little or no authentication assurance, because the issued ID cards could be easily cloned or counterfeited. Many agencies continue to operate legacy PACS systems. In 143 144 addition to the lack of interoperability, these PACS technologies present the following 145 challenges: 146 + Scalability. Some legacy systems are limited in their capability to process the longer credential numbers necessary for government-wide interoperability. 147 148 + Security. Legacy PACS readers can read an identifying number from a card, but in most cases they do not perform a cryptographic challenge/response exchange. Most 149 150 bar code, magnetic stripe, and proximity cards can be copied easily. The technologies 151 used in these systems offer little or no authentication assurance. 152 + Validity. Legacy PACS control expiration of credentials through an expiration date stored in a site database. There is no simple way to synchronize the expiration or 153 154 revocation of credentials for a federal employee or contractor across multiple sites. 155 Efficiency. Use of personal identification numbers (PIN), public key infrastructure, and biometrics with some deployed PACS are managed on a site-specific basis. 156 Individuals must enroll PINs, keys, and biometrics at each site. Since PINs, keys, and 157 biometrics are often stored in a site database, they may not be technically 158 159 interoperable with PACS at other sites. 160 [HSPD-12] sets a clear goal to improve PACS through the use of government-wide standards. 161 Federal Information Processing Standard 201 [FIPS201] defines characteristics of the identity credential that can be interoperable government-wide. In the context of [HSPD-12], the term 162 163 interoperability means the ability to use any Personal Identity Verification (PIV) Card with any 164 application performing one or more PIV authentication mechanisms. [FIPS201] defines authentication mechanisms at four E-Authentication assurance levels (LITTLE or NO, SOME, 165 HIGH, and VERY HIGH), and standardizes optional credential elements that extend trust in the 166 167 PIV System to functions beyond authentication. A gap remains, however, between the concepts 168 of authentication assurance levels and their application in many PACS environments. To close this gap, this document: 169 170 + Discusses the different PIV Card capabilities so that the risk-based assessment can be aligned with the appropriate PIV authentication mechanism. 171 172 + Uses the concept of "Controlled, Limited, Exclusion" areas to employ risk-based PIV 173 authentication mechanisms for different areas within a facility. 174 + Proposes a PIV Implementation Maturity Model (PIMM) to measure the progress of 175 facility and agency implementations.

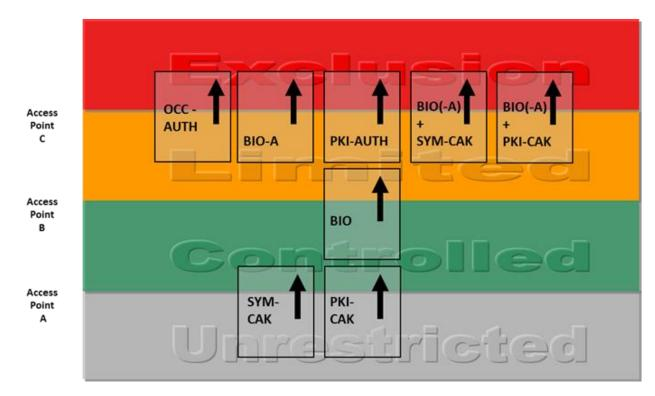
- + Recommends to federal agencies an overall strategy for the implementation of PIV authentication mechanisms with agency facility PACS.
- 178 Since the areas accessible via different access points within a facility do not all have the same
- security requirement, the PIV authentication mechanisms selected should be consistent with, and
- 180 integral to, the overall security requirements of the protected area. A single facility may need
- 181 multiple authentication mechanisms. Therefore, the designation of "Controlled, Limited,
- 182 Exclusion" areas, detailed in <u>Section 5.3</u>, is applied to the protected area. Specifically, this
- document recommends PIV authentication mechanisms for "Controlled, Limited, Exclusion" in
- terms of authentication factors as shown in <u>Table ES-1</u>. Some agencies may have different
- 185 names for their security areas, however each agency should establish their criteria to implement 186 authentication consistent with this document.

| Security Areas | Number of Authentication Factors Required |
|----------------|---|
| Controlled | 1 |
| Limited | 2 |
| Exclusion | 3 |

187

Table ES-1 - Authentication Factors for Security Areas

- 188 PIV authentication mechanisms should be implemented in accordance with <u>Table ES-1</u>. <u>Figure</u>
- 189 <u>ES-1</u> illustrates the innermost perimeter at which each PIV authentication mechanism may be
- 190 used based on the authentication assurance level of the mechanism. The combined effect of
- 191 <u>Table ES-1</u> and <u>Figure ES-1</u> determines exactly what mechanisms may be used (see <u>Section 5.3</u>).
- 192 An exhaustive list of possible uses of PIV authentication mechanisms against protected areas is
- 193 provided in <u>Appendix D</u>.
- 194 [FIPS201] identifies a number of authentication mechanisms supported by mandatory features of
- 195 PIV Cards. These mechanisms include Authentication using PIV Visual Credentials (VIS),
- 196 Authentication using the Cardholder Unique Identifier (CHUID), Authentication with the Card
- 197 Authentication Certificate Credential (PKI-CAK), Authentication Using Off-Card Biometric
- 198 Comparison (BIO), Attended Authentication Using Off-Card Biometric Comparison (BIO-A),
- and Authentication with the PIV Authentication Certificate Credential (PKI-AUTH). In addition,
- 200 PIV Cards may optionally support a number of other authentication mechanisms; these include
- 201 Authentication with the Symmetric Card Authentication Key (SYM-CAK) and Authentication
- 202 Using On-Card Biometric Comparison (OCC-AUTH). Access points should not rely solely on an
- 203 authentication mechanism that requires optional card features as it is not guaranteed that the
- 204 optional features to be used for authentication are present on all cards. Both the authentication
- 205 mechanisms that are supported by all PIV Cards and the authentication mechanisms that require
- 206 optional card capabilities are described in <u>Section 5</u>.





208

Figure ES- 1: Innermost Use of PIV Authentication Mechanisms

A risk-based migration strategy should be planned and implemented to achieve PIV enabling.
 This document recommends a model that allows agencies to incrementally PIV-enable access
 points. The model is defined in terms of maturity levels as follows:

| 212 | + | Maturity Level 1—Ad hoc PIV verification. |
|-------------------|---|--|
| 213 214 215 | + | Maturity Level 2—Systematic PIV verification to Controlled areas. PIV Cards and currently deployed non-PIV PACS cards are accepted for access to the Controlled areas at this level. |
| 216 217 | + | Maturity Level 3—Access to Exclusion areas by PIV or exception only. Non-PIV cards are not accepted for access to the Exclusion areas at this level. |
| 218 219 | + | Maturity Level 4—Access to Limited areas by PIV or exception only. Non-PIV cards are not accepted for access to the Limited or Exclusion areas at this level. |
| 220 221 222 | + | Maturity Level 5—Access to Controlled areas by PIV or exception only. Non-PIV cards are not accepted for access to any areas at this level. |

| 223 | | | Table of Contents |
|-----|----|-------|---|
| 224 | 1. | Intro | oduction1 |
| 225 | | 1.1 | Background1 |
| 226 | | 1.2 | Purpose and Scope |
| 227 | 2. | Thre | eat Environment |
| 228 | | 2.1 | Identifier Collisions4 |
| 229 | | 2.2 | Revoked PIV Cards |
| 230 | | 2.3 | Visual Counterfeiting |
| 231 | | 2.4 | Skimming6 |
| 232 | | 2.5 | Sniffing6 |
| 233 | | 2.6 | Social Engineering7 |
| 234 | | 2.7 | Electronic Cloning7 |
| 235 | | 2.8 | Electronic Counterfeiting8 |
| 236 | | 2.9 | Other Threats |
| 237 | 3. | Limi | tations of Legacy Physical Access Control Systems9 |
| 238 | | 3.1 | Cardholder Identification9 |
| 239 | | 3.2 | Door Reader Interface9 |
| 240 | | 3.3 | Authentication Capability9 |
| 241 | | 3.4 | Wiring10 |
| 242 | | 3.5 | Software Upgrades10 |
| 243 | | 3.6 | Legacy PACS Cards and PIV Card Differences11 |
| 244 | 4. | The | PIV Vision 12 |
| 245 | | 4.1 | Interoperability |
| 246 | | 4.2 | Qualities of the Complete Implementation14 |
| 247 | | 4.3 | Benefits of the Complete Implementation15 |
| 248 | | 4.4 | Infrastructure Requirements16 |
| 249 | 5. | PIV | Authentication Mechanisms18 |
| 250 | | 5.1 | Authentication Factors |
| 251 | | | 5.1.1 Authentication using PIV Visual Credentials (VIS) |
| 252 | | | 5.1.2 Authentication using the Cardholder Unique Identifier (CHUID) |
| 253 | | | 5.1.3 Authentication with the Card Authentication Certificate (PKI-CAK) |
| 254 | | | 5.1.4 Authentication with the Symmetric Card Authentication Key (SYM-CAK). 21 |
| 255 | | | 5.1.5 Unattended Authentication Using Off-Card Biometric Comparison (BIO) 21 |

| 289 290 291 292 293 294 295 296 207 | 5.2 5.3 5.4 5.5 | 5.1.6 Attended Authentication Using Off-Card Biometric Comparison (BIO-A) 22 5.1.7 Authentication with the PIV Authentication Certificate (PKI-AUTH) | 2 3 Delet 3 3 4 Deletec 8 | | | |
|--|--------------------------|--|--|--|--|--|
| 291 292 293 294 295 296 | 5.3 5.4 | 5.1.8 Authentication Using On-Card Biometric Comparison (OCC-AUTH) 2 5.1.9 (PKI-CAK SYM-CAK) + BIO(-A) Authentication 2 Multi-Factor Authentication 2 Selection of PIV Authentication Mechanisms 2 5.3.1 Migrating Away from the Legacy CHUID Authentication Mechanism 2 PIV Identifiers 3 | 3 Delet 3 3 4 Deletec 8 | | | |
| 292 293 294 295 296 | 5.3 5.4 | 5.1.9 (PKI-CAK SYM-CAK) + BIO(-A) Authentication | 3 3 4 Deletec 8 | | | |
| 293 294 295 296 | 5.3 5.4 | Multi-Factor Authentication .2 Selection of PIV Authentication Mechanisms .2 5.3.1 Migrating Away from the Legacy CHUID Authentication Mechanism .2 PIV Identifiers .3 | 3 4 Deletec 8 | | | |
| 294 295 296 | 5.3 5.4 | Selection of PIV Authentication Mechanisms | 4 Deleted 8 | | | |
| 295 296 | 5.4 | 5.3.1 Migrating Away from the Legacy CHUID Authentication Mechanism 23 PIV Identifiers | 8 | | | |
| 296 | | PIV Identifiers | | | | |
| | | | | | | |
| 207 | 5.5 | PACS Registration | 0 | | | |
| 297 | | | 1 | | | |
| 298 | 5.6 | Credential Validation and Path Validation | 2 | | | |
| 299 | 5.7 | Lost PIV Card or Suspicion of Fraudulent Use | 4 | | | |
| 3 00 6. | PAC | S Use Cases | 5 | | | |
| 301 | 6.1 | Single-Tenant Facility | 6 | | | |
| 302 | 6.2 | Multi-Tenant Facility | 6 | | | |
| 303 | 6.3 | Mixed-Multi-Tenant Facility | | | | |
| 304 | 6.4 | Single-Tenant Campus | 8 | | | |
| 305 | | 6.4.1 FSL I or II Campus Facility | 8 | | | |
| 306 | | 6.4.2 FSL III Campus Facility | 9 | | | |
| 307 | | 6.4.3 FSL IV or V Campus Facility | | | | |
| 308 | 6.5 | Multi-Tenant Campus | | | | |
| 309 | 6.6 | Role-Based Access Control | | | | |
| 310 | 6.7 | Temporary Badges4 | 1 | | | |
| 311 | 6.8 | Disaster Response and Recovery Incidents4 | 2 | | | |
| 312 7. | Mig | ration Strategy | 3 | | | |
| 313 | 7.1 | Project Planning4 | 3 | | | |
| 314 | 7.2 | Risk Assessment4 | 3 | | | |
| 315 | 7.3 | Business and Functional Requirements | | | | |
| 316 | 7.4 | Develop Migration Plan | | | | |
| 317 | 7.5 | Migration Strategy & Tactics | | | | |
| 318 | 7.6 | PIV Implementation Maturity Model (PIMM) | | | | |
| 319 | 7.7 | PIV-in-PACS Best Practices4 | 7 | | | |
| 320 | | | | | | |

| 353 | List of Appendices | |
|-----|---|-----|
| 354 | Appendix A— Improving Authentication Transaction Times 49 | |
| 355 | Appendix B— Recommendations | |
| 356 | Appendix C— FASC-N Uniqueness | |
| 357 | C.1 Full FASC-N Comparison55 | |
| 358 | C.2 FASC-N Identifier Comparison | |
| 359 | C.3 Partial FASC-N Comparison57 | |
| 360 | C.4 Isomorphic FASC-N Comparison | |
| 361 | Appendix D— Possible PIV Authentication Mechanisms in PACS 59 | |
| 362 | Appendix E— References | |
| 363 | Appendix F— Terminology65 | |
| 364 | Appendix G— Abbreviations and Acronyms73 | |
| 365 | | |
| 366 | List of Figures | |
| 367 | Figure 5-1: Innermost Use of PIV Authentication Mechanisms | |
| 368 | Figure 5-2: Examples of Mapping PIV Authentication Mechanisms | |
| 369 | Figure 6-1: Single-Tenant Facility | |
| 370 | Figure 6-2: Multi-Tenant Facility | |
| 371 | Figure 6-3: FSL I or II Campus Facility | |
| 372 | Figure 6-4: FSL III Campus Facility | |
| 373 | Figure 6-5: FSL IV or V Campus Facility | |
| 374 | Figure 7-1: Migration Strategy | |
| 375 | | |
| 376 | List of Tables | |
| 377 | Table 5-1 - PIV Authentication Mechanisms on the Contact Interface 20 | Del |
| 378 | Table 5-2 - PIV Authentication Mechanisms on the Contactless Interface | |
| 379 | Table 5-3 - Authentication Factors for Security Areas 25 | Del |
| 380 | Table 5-4 - PIV Identifiers 30 | |
| 381 | | |

1. Introduction

385 **1.1 Background**

- 386 Homeland Security Presidential Directive-12 [HSPD-12] mandated the establishment of a
- 387 government-wide standard for identity credentials to improve physical security in federally-
- 388 controlled facilities.¹ To that end, [HSPD-12] required all government employees and contractors
- be issued a new identity credential based on [FIPS201], Personal Identity Verification (PIV) for
- 390 *Federal Employees and Contractors*. Following [FIPS201], this credential is referred to herein as
- 391 the PIV Card.²
- 392 [HSPD-12] explicitly requires the use of PIV credentials "in gaining physical access to
- 393 Federally-controlled facilities and logical access to Federally-controlled information systems."
- 394 The PIV Card employs microprocessor-based smart card technology, and is designed to be
- 395 counterfeit-resistant, tamper-resistant, and interoperable across Federal Government facilities.
- Additionally, the [FIPS201] standards suite defines the authentication mechanisms as
- transactions between a PIV Card and a relying party. [FIPS201] does not, however, elaborate on
- 398 the uses and applications of the PIV Card. This document provides guidelines on the uses of PIV
- 399 Cards with physical access control systems (PACS).
- 400 Legacy PACS technologies deployed in some federal buildings are facility-centric rather than
- 401 enterprise-centric and often utilize proprietary PACS architectures. Historically, a security
- 402 advantage was seen in not having the design of the security system published or readily
- 403 accommodating substitution. For this and other reasons, many legacy PACS are not
- 404 interoperable. Moreover, lack of agency card technology standards and use of local credential
- 405 numbering systems are key factors that limit interoperability of legacy PACS across agencies. In
- 406 other words, an identity credential issued for use with one legacy PACS may not have the
- 407 capability to be used by another. To enhance security and promote interoperability, it is essential
 408 to develop an efficient and cost-effective strategy to migrate legacy PACS to standardized
- 409 methods as defined in [FIPS201]. The application of cryptographic authentication and integrity
- 410 methods allows the security of authentication to be improved, the design of authentication to rely
- 411 on open standards, and the need for secrecy regarding authentication to be concentrated on
- 412 cryptographic keys.
- 413 Full compliance with [HSPD-12], and the use of PIV authentication mechanisms for access to
- federal facilities and systems as required by [HSPD-12], should be the principal goals of a
- 415 department or agency implementation plan. Recognizing that implementation will take time,
- 416 migration goals and plans should be developed to PIV-enable PACS installations, while meeting
- 417 continuity of operations and resource constraints. Plans may include change management
- 418 strategies such as:
- 419 + Retrofit or upgrade the existing PACS to use PIV Cards.

¹ Federally controlled facilities as defined in Section 1D of OMB Memorandum [M-05-24]

² Federal agencies may refer to PIV Cards by other names, for example, "Common Access Cards (CAC)," "LincPass," "identity badges," or "access cards." In this document, all such credentials issued by an accredited PIV Card Issuer are called PIV Cards.

420 + Coexistence

+ Coexistence of PIV-enabled and existing PACS in leased multi-tenant facilities.

421 **1.2** Purpose and Scope

422 The purpose of this document is to describe a strategy allowing agencies to PIV-enable their

- 423 PACS, and migrate to government-wide interoperability. Specifically, the document
- 424 recommends a risk-based approach for selecting appropriate PIV authentication mechanisms to

425 manage physical access to Federal Government facilities and assets. With the intent to facilitate

426 and encourage greater use of PIV Cards, this document:

- 427 + Describes the desired characteristics of a target implementation of PIV-enabled PACS.
- 428 + Describes trust and infrastructure challenges that must be overcome to achieve government-wide credential interoperability.
- + Discusses the PIV Card capabilities so that a risk-based assessment can be aligned with
 the appropriate PIV authentication mechanism.
- 432 + Recommends to federal agencies an overall strategy for the implementation of PIV
 433 authentication mechanisms with agency facility PACS.
- + Proposes a PIV Implementation Maturity Model (PIMM) to measure the progress of facility and agency implementations.
- 436 As stated above, this document focuses on the use of PIV Cards to gain access to federal
- 437 buildings and facilities. This document does not address non-PIV authentication mechanisms.

438 Although the ergonomic design of PACS components is outside the scope of this publication, the

439 1998 Amendment to Section 508 of the Rehabilitation Act has special relevance to PACS

440 components [SECTION508]. PACS access controls are intended to be unavoidable.

- 441 [SECTION508] should be considered early during projects that integrate the PIV System with
- 442 PACS. [SECTION508] should be considered as it applies to enrollment software, smart card and
- biometric readers, monitoring systems, and access control point sensors and actuators. Note
- 444 [FIPS201], Section 6.2.1 footnote 31, states "when biometric authentication cannot be
- 445 performed, PKI-AUTH is the recommended alternate authentication mechanism." Further

446 information can be found at [SECTION508], in [FIPS201], and in [SP800-76], *Biometric*

447 Specifications for Personal Identity Verification.

448 Many other aspects of physical access control are outside the scope of this publication.

449 Authorization (i.e., granting permission within a PACS for an identified person to pass access

450 control points) is a critical security function, but is out of scope for the PIV System. Other out-

451 of-scope functions include area protection, intrusion detection, egress, monitoring and tracking

- 452 (other than at access control points), and enforcement of access control decisions. It is
- understood that PACS may also be integrated with surveillance systems, fire control systems,
- 454 evacuation systems, etc., within a facility. This document does not address the integration of
- 455 PACS with other facility-centric information technology (IT) systems, although it has been
- written to minimize conflicts during such integration. Therefore, if the integration of the
- 457 measures outlined in this document creates a life-safety risk, organizations will need to mitigate
- these risks before applying the measures.

459 The evaluation of specific PACS architectures or implementations is also outside the scope of

this publication, as is the standardization of PACS. The creation of specific migration plans for

461 each agency and facility is also not the intent of this document, although it offers advice on the462 construction of such plans. Unless normatively referenced, this document is a best practice

463 guideline.

464 **Recommendation 1.1:** This document recommends a risk-based approach for
 465 selecting appropriate PIV authentication mechanisms to manage physical access to
 466 Federal Government facilities and assets. Agencies should seek recommendations
 467 on PACS architectures, authorization, and facility protection from other sources.

2. Threat Environment 468

469 The PIV System is intended to enhance security and trust in identity credentials, but no practical

470 system can guarantee perfect security. This section discusses known technical threats to PIV

471 authentication mechanisms, especially the CHUID authentication mechanism, which has been

472 downgraded in [FIPS201] to indicate that it provides "LITTLE or NO" confidence in the identity 473 of the cardholder because of these threats. Methods of attack are described in general terms, and

474 this is not an exhaustive list of possible attacks. Attackers often succeed by exploiting

475 overlooked or newly introduced vulnerabilities in operational systems.

476 The PIV System protects the trustworthiness of the PIV Card data objects through PIV Card

477 access rules and digital signatures. Overall trust in the execution of a PIV authentication

478 mechanism is also dependent on correct operation of the PIV Card, the PACS, and the PIV Card

479 validation infrastructure, and, to a degree, on protecting the confidentiality, integrity, and

480 availability of the communication channels among them. Attacks may, therefore, be directed

481 against any of these components, with varying difficulty and potential impact.

- 482 The factors critical to sustained trust in the PIV System are:
- 483 + The strength of cryptographic operations.
- 484 + The protection of private and secret keys by system components.
- 485 The successful decryption and/or signature verification of data objects at expected + times. 486
- 487 + The continuous implementation of access rules by the PIV Card.
- 488 + The dependable operation of other system elements in the PIV System and the PACS.

489 To execute a PIV authentication mechanism, the cardholder presents his or her card to the PACS.

490 The presentation of the PIV Card occurs outside the security perimeter to which access is

491 requested. When the presentation occurs at the outermost perimeter of a facility, the cardholder is 492 in an Unrestricted area, and various technical attacks on PACS are easily carried out. Special

493

security precautions must be taken to ensure protection of these devices at the outermost 494 perimeters of the facility. Even at interior perimeters, the degree of protection provided by

495 enclosing perimeters may be modest when the means of attack can be easily concealed. Possible

496 attack vectors include identifier collisions, revoked PIV Cards, visual counterfeiting, skimming,

497 sniffing, social engineering, electronic cloning, and electronic counterfeiting. These methods of

498 attack, as well as others, are discussed below.

499 **Identifier Collisions** 2.1

500 By definition, a unique identifier for a PIV Card is a data artifact with a fixed value unique to

501 one particular PIV Card. PIV Card Issuers (PCIs) create unique identifiers during the card

502 issuance process. The presence of unique identifiers allows a PIV Card to be uniquely identified

503 by a relying system, such as a PACS. If the unique identifier is ever truncated, compressed,

504 hashed, or modified, information could be lost. If information is lost from the unique identifier 505 before it is compared against access control list (ACL) entries, multiple cards may generate the 506 same reduced identifier. This is called an *identifier collision*. A collision means that multiple PIV

- 507 Cards will appear to belong to the same person, and will all be granted the same access 508 privileges.
- 509 The PIV Card mitigates the risk of collision by defining a unique FASC-N Identifier for 510 the purposes of physical access control decisions. To prevent collisions, all access 511 control decisions based on the FASC-N should be made by comparing the 14 decimal 512 digit FASC-N Identifier, and optionally the values of additional FASC-N fields, against 513 the ACL entries. [FIPS201] added the mandatory Card UUID, which is also a unique 514 identifier that can be used reliably in access control decisions. See Section 5.4 for PIV 515 identifiers.

516 **Revoked PIV Cards** 2.2

517 PIV Cards may be revoked for a number of reasons, including a lost or stolen card. A revoked

- 518 PIV Card could continue to open doors with the CHUID authentication mechanism long after the
- 519 card has been revoked. As described in [FIPS201], the check for revocation should be performed
- 520 by a status check, using either the Online Certificate Status Protocol (OCSP) or certificate
- 521 revocation lists (CRL), on the PIV Authentication certificate or the Card Authentication
- 522 certificate. Credential validation (see Section 5.5) is required by [FIPS201] for all PIV
- 523 authentication mechanisms, however, validation of the CHUID and biometric credentials do not
- 524 include a revocation check. If a PIV Card is reported as lost and then revoked by the issuer, a
- 525 PACS relying on the CHUID authentication mechanism will continue to accept the CHUID until
- 526 the user is de-authorized in each of those systems. If a PACS caches the status of PIV Cards, the
- cached status of a revoked PIV Card will remain "valid" until the cache is refreshed. The process 527 for PACS de-authorization is not required or defined by [FIPS201], raising the possibility that
- 528
- 529 online credential validation may not be implemented, or not effectively implemented, where the
- 530 CHUID authentication mechanism is employed.
- 531 The PIV System mitigates the risk of use of a misappropriated PIV Card (which has been 532 successfully reported and revoked) through the process of credential validation. Section 533 5.5 of [FIPS201] states that "the presence of a valid, unexpired, and unrevoked
- 534 authentication certificate on a card is proof that the card was issued and is not revoked."
- 535 In the CHUID authentication mechanism, only the CHUID data object is read from the
- 536 PIV Card, and a reader cannot check the status of a PIV Authentication certificate on the basis of the CHUID alone. Therefore, it is recommended that path validation of the PIV
- 537 538 Authentication certificate or the Card Authentication certificate be done at PIV
- 539 registration, and periodically repeated by the PACS as long as registration is maintained.
- 540 Implementation methods are further discussed in Section 5.5 and Section 5.6.

541 **Visual Counterfeiting** 2.3

542 PIV Cards used in the VIS authentication mechanism are visually inspected by a security guard.

- 543 A visual counterfeit mimics the appearance, but not the electronic behavior, of an actual PIV
- 544 Card. A PIV replica may be created by color photocopying or graphic illustration methods and
- color printing to blank stock. Because of the required presence of one or more security features 545
- 546 on the PIV Card, a visual counterfeit is unlikely to pass close examination, provided guards are
- trained to recognize security features. However, ID cards may receive only cursory examination 547

548 when used as "flash passes."

549The PIV Card mitigates the risk of visual counterfeiting through its capability for rapid550electronic authentication, and to a lesser degree, by the presence of one or more security551features on the surface of the card. Given the ready availability of high-quality scanners,552graphic editing software, card stock, and smart card printers, electronic verification is

- 553 strongly recommended, either in place of the VIS authentication mechanism or in
- 554 combination with it. (Note that [FIPS201] downgraded the VIS Authentication mechanism
- 555 to indicate that it provides "LITTLE or NO" confidence in the identity of the cardholder.)

556 **2.4 Skimming**

557 A contactless PIV Card reader with a sensitive antenna can be concealed in a briefcase, and is 558 capable of reading [ISO/IEC 14443] contactless smart cards like the PIV Card at a distance of at 559 least 25 cm, as demonstrated in [SKIMMER]. The range of a skimmer is limited primarily by the 560 requirement for the skimmer to supply power to the PIV Card by inductive coupling. A 561 concealed skimmer could immediately obtain the free-read data from the PIV Card through the 562 contactless interface. [FIPS201] introduced the concept of an optional virtual contact interface (VCI), which allows all data on the PIV Card that is not protected by a PIN to be read once this 563 564 interface is established. [SP 800-73], Interfaces for Personal Identity Verification, specifies an 565 optional pairing code that can be used to authenticate the card reader to a PIV Card before the card establishes a VCI session. If agencies deploy PIV Cards that support establishing a VCI 566 without requiring the submission of a pairing code, all data on these cards that is not protected by 567 568 a PIN is vulnerable to skimming.

569The PIV Card mitigates the risk of skimming by implementing access rules that prevent the570release of biometric and other data over the contactless interface when a VCI has not been571established, by requiring the use of a pairing code in order to establish a VCI. The risk of572skimming can also be mitigated by employing shielding techniques that positively573deactivate the PIV Card when not in use. The electromagnetically opaque holder574mentioned in Section 2.11 of [FIPS201] is one such technique.

575 **2.5 Sniffing**

576 When a PIV Card is presented to a contactless reader at an access point, the reader supplies 577 power to the PIV Card through inductive coupling and a series of messages is exchanged 578 between the PIV Card and reader using radio frequency (RF) communications. A sniffer is a 579 passive receiver that does not supply power to the smart card. A sniffer can operate at greater 580 distance than a skimmer (sniffing at a distance of about 10 m has been reported), because a 581 legitimate reader powers the PIV Card at the nominal distance of a few centimeters, while the 582 sniffer's RF receiver is farther away. Potentially, a sniffer could capture the entire message 583 transaction between the contactless reader and the PIV Card.

584The PIV Card mitigates the risk of sniffing by the same access rules that prevent the585release of biometric and other data over the contactless interface. The CHUID can be586sniffed, however, when used over a contactless interface. Shielding techniques that587positively deactivate a PIV Card when not in use cannot mitigate the risk of sniffing,588because a PIV Card must be activated to perform a legitimate authentication transaction.

When a PIV Card that supports secure messaging³ communicates with a contactless card 589 reader, the card reader can leverage the secure channel, which would protect data objects 590 591 being read from the risk of a sniffing attack.

592 2.6 **Social Engineering**

593 If an attacker persuaded the cardholder to give them possession of the PIV Card, the attacker 594 could quickly copy all of the information that was not protected by the PIN. An attacker could 595 also attempt a remote attack similar to well-known phishing attacks by creating a web page that 596 asks the subject to "insert PIV Card and enter PIN" for an apparently legitimate purpose. If the cardholder complies, under some assumptions the attacker could capture the cardholder's PIN 597 598 and all of the PIV data objects.

- 599 The PIV Card mitigates the risk of social engineering attacks by blocking the release of all
- 600 private and secret keys, and by requiring two-factor authentication (PIV Card and PIN) to
- perform cryptographic operations with the PIV Authentication key. Moreover, the PIV 601 602
- Card is blocked upon exceeding the allocated number of bad PIN tries. Additional
- 603 technical and procedural controls may be needed to counter PIV phishing.

604 **Electronic Cloning** 2.7

605 If an attacker has successfully conducted a skimming, sniffing, or social engineering attack, he or she possesses verbatim copies of some of the data objects from an issued PIV Card. The objects 606 that are signed (e.g., the certificates and CHUID) retain their signatures, and the signatures are 607 608 valid if the original card is valid. The attacks described, however, cannot copy the private or 609 secret keys needed for cryptographic authentication methods. The attacker is thus able to create a partial clone of the PIV Card that would succeed in a CHUID authentication, but is not able to 610

- 611 create a clone that would succeed in the PKI-CAK or PKI-AUTH authentication mechanisms.
- 612 *The PIV Card mitigates the risk of electronic cloning by providing alternative*
- 613 authentication mechanisms. It is strongly recommended that agencies use an
- authentication mechanism other than the CHUID authentication mechanism (e.g., PKI-614
- 615 CAK), since [FIPS201] deprecates the use of the CHUID authentication mechanism as it
- provides 'LITTLE or NO' confidence in the identity of the cardholder. Relying systems 616
- currently implementing the CHUID authentication mechanism should phase out the 617
- mechanism as soon as possible.⁴ See Section 5.3.1 for recommendations on a transition 618
- 619 strategy.

³ Secure messaging is an optional mechanism specified in [SP 800-73] that provides confidentiality and integrity protection for the card commands that are sent to the card as well as for the responses received from the PIV Card.

⁴ Using the transition strategies described in <u>Section 5.3.1</u> will result in use of the CHUID authentication mechanism being gradually decreased until it is entirely eliminated by September 2019 once all valid PIV Cards issued without Card Authentication certificates have completed their five-year life cycle and have been replaced with cards containing Card Authentication certificates.

620 **2.8 Electronic Counterfeiting**

An attacker could construct a battery-powered, microprocessor-based device that emulates a PIV Card for purposes of the CHUID authentication mechanism. The attacker could program the microprocessor to generate and test CHUIDs repetitively against a PACS reader, changing the FASC-N credential identifier on each trial. This approach would not require prior capture of a valid CHUID, but since the counterfeit CHUIDs would not possess valid issuer signatures, a successful exploit depends on the absence of signature verification in the CHUID processing done by the reader.

The PIV Card mitigates the risk of electronic counterfeiting by storing a CHUID with a
digital signature field. Electronic counterfeiting will be extremely difficult if CHUID
signature verification is performed as required in [FIPS201]. Moreover, since many
CHUIDs may be presented while an attacker probes for a valid CHUID, the PACS should
employ methods to detect, alarm, and block repeated unsuccessful CHUID presentations.

633 **2.9 Other Threats**

634 The PIV and PACS systems are complex, and this brief discussion has focused on properties of

635 the PIV Card. A number of other attack vectors have not been discussed in detail, including

636 sophisticated technical attacks against the integrity of the PIV Card, PIV System, or PACS

637 components, and cryptanalysis of the PIV cryptographic algorithms. While the impact of

- successful attacks such as these could be moderate to high, the probability of success is believedto be extremely low.
- 640 **Recommendation 2.1:** *This sec*

Recommendation 2.1: This section emphasizes the technical risks associated with 641 the legacy CHUID authentication mechanism. If the CHUID authentication 642 mechanism is used without restriction, operational risk increases as the value of 643 targets and the availability of cloning and counterfeiting tools increase. [FIPS201] 644 deprecates the use of the CHUID authentication mechanism since it provides 645 'LITTLE or NO' confidence in the identity of the cardholder, and so relying systems 646 should phase out use of this authentication mechanism as soon as possible. NIST 647 recommends transitioning away from the CHUID authentication mechanism using 648 the strategy described in Section 5.3.1.

3. Limitations of Legacy Physical Access Control Systems

651 [FIPS201] and its supporting special publications impose specific requirements on PACS

652 interfaces with PIV Card and PIV System. These requirements will present technical challenges

653 in migrating to PIV Card use in the areas of cardholder identification, card-to-reader interface,

and authentication protocol. The following sections explore how [FIPS201] requirements differ

from the capabilities of PACS that are not PIV-enabled.

656 **3.1 Cardholder Identification**

657 Legacy PACS use cards with data formats that are often proprietary to the specific enterprise.

658 Many of the legacy PACS use an ID number based on a 26-bit standard, which is comprised of

an 8-bit site code and a 16-bit unique card ID number with 2 bits assigned to parity (the parity

bits add confidence that the data transmission has no errors). The 8-bit site code accommodates
256 unique sites and the 16-bit card ID number accommodates 65 536 unique users for that site.

- Larger ID numbers are used by some legacy systems but they are not necessarily interoperable.
- A PACS based on the 26-bit format is deployed as a standalone solution at a dedicated site.
- 664 Typically, these solutions are managed locally, and an individual with an access card for one site

cannot use the same card at a second site and must obtain a second card. [FIPS201] changes this

666 dynamic because the credential is issued through a separate process instead of as part of the

667 PACS deployment. Legacy PACS need to be upgraded or re-provisioned to support at least a

668 14-decimal-digit FASC-N Identifier or a 16-byte Card UUID (see <u>Appendix C</u>).

669 **3.2 Door Reader Interface**

670 PACS readers come in varying configurations and offer multiple interface options for the card 671 and the controller. [FIPS201] standardizes the use of the [ISO/IEC 14443] interface for the 672 contactless reader to card communication. Note that the card reader may require additional

673 conformance testing for federal acquisition. An authority for such conformance testing is the

- 674 General Services Administration (GSA) FIPS 201 Evaluation Program [FIPS 201 EP], which
- 675 defines tests and maintains a list of approved products. Not all existing PACS use this interface,
- so some agencies may have to plan to migrate from their legacy environment to the [ISO/IEC
- 677 14443] conformant interface. Alternatively, an agency may use the PIV Card's contact interface
- 678 based on [ISO/IEC 7816].

The interface from the door reader to the controller also comes in different configurations.

680 [FIPS201] does not specify which protocols can be used for this interface, as long as the

necessary data can be communicated to the controller. Typical deployed implementations

- 682 support transmitting a small amount of data (on the order of 10 to 15 bytes), but [FIPS201]
- defines data elements that are much larger. Therefore, depending on the agency's
- 684 implementation strategy, an upgrade to the door reader to controller interface may also be
- required. At a minimum, a 14-decimal-digit FASC-N Identifier or the full 16-byte Card UUID
- 686 will be supported. Note that any change to this interface may also necessitate changes to the
- 687 physical wiring and cabling infrastructures.

688 **3.3 Authentication Capability**

689 Legacy PACS readers use proximity or magnetic stripe technology to interface with identity

- 690 cards and use proprietary protocols to communicate data. Some of these proprietary protocols
- 691 employ cryptography, but their use is limited to the local site. [FIPS201] specifies identity
- 692 credentials that can be used for a new generation of identity management technology for building
- access. [FIPS201] and its supporting special publications define the credential data model and
- 694 the card-to-reader interface, and also provide requirements for implementing the digital 695 certificates
- 695 certificates.

696 [FIPS201] added a standardized contactless and contact interface, PIN, biometric fingerprints,

- optional iris images, and cryptography to the card that could be used to attain a higher level of
 identity authentication assurance. The capability to perform bi-directional data communication is
- fundamental to the deployment of secure building access. Adding cryptography to the cards
- permits agencies to validate the data objects on the card and authenticate the cardholder. Adding
- 701 credential expiration and credential validation requirements also strengthens access control
- decisions. At the same time, [FIPS201] provided the opportunity to migrate building access
 systems from LITTLE or NO confidence levels to VERY HIGH confidence levels. Legacy
- 705 Systems from LTITLE of NO confidence levels to VERY HIGH confidence levels. Legacy 704 PACS may need upgrades to take advantage of these features and functions, in coordination with
- 704 PACS may need upgrades to take advantage of these features and functions, in coordination with 705 the following guidelines and authorities:
- 706 + [FIPS201] assurance levels.
- 707 + The Risk Management Process for Federal Facilities: An Interagency Security
 708 Committee Standard [ISC-RMP].
- + OMB M-04-04, E-Authentication Guidance for Federal Agencies [M-04-04].
- 710 [FIPS201] redefines the requirements for building access in a fundamental way: instead of each
- facility issuing an access card solely for that facility's PACS architecture, a facility relies on the
- 712 PIV Card that was issued by the same, or a different, agency certified by the Federal
- 713 Government. The facility still has control over the user's access privileges, but the technology
- has been standardized to optimize interagency interoperability and the credential has been issued
- to the user as part of the [FIPS201] identity management process.

716 **3.4 Wiring**

- 717 Selecting a particular reader type and its interface with the controller requires careful attention to
- viring. Existing wiring should be assessed for its ability to meet the requirements of new readers
- and controllers and take into consideration performance. The existing wiring may be a limiting
- factor due to its capacity to transmit data and original specifications. Many recently installed
- systems use higher bandwidth cables, which are typically sufficient for a PIV-based access
- control system. In some environments, advanced signaling methods operating at higher speeds
- 723 with lower signal-to-noise margins can necessitate upgrades to the wiring.

724 **3.5 Software Upgrades**

- 725 Vendors may be able to upgrade their PACS software to minimize the hardware changes needed
- for a legacy PACS to accept PIV Cards. Software or firmware upgrades to controllers or door
- readers may be available to agencies. PACS suppliers should be asked if software or firmware
- software upgrade will have no adverse effect on the PACS system or any interconnected

730 systems.

731 **3.6 Legacy PACS Cards and PIV Card Differences**

The list below compares the basic differences in the technology offerings between the legacyPACS cards and the PIV Card.

- For the second state of the second st
- + Legacy PACS readers can read an identifying number from a card, but in most cases
 they do not perform a cryptographic challenge/response exchange. Many non-PIV
 PACS cards can be copied easily.
- 741 + When two sites use compatible legacy card technology, the risk of duplicate site
 742 identifiers for cards is always present. Without government-wide coordination of
 743 identifiers, the same identifier could be used on multiple cards at different sites.
- To achieve government-wide coordination of cardholder identifiers, enough
 identifiers must be available for all government-issued credentials. Many legacy
 PACS have a limit on the number of sites (256) and the number of users per site
 (65 536) that is too small for government-wide use and can lead to the same
 identifiers being issued to different individuals.
- + Legacy PACS control expiration of credentials through an expiration date stored in a site database, whereas with PIV Cards expiration dates can be obtained from the cards themselves. There is no simple way to synchronize the expiration of credentials for a federal employee or contractor with access to multiple sites unless all sites are tied into a centralized enterprise-wide PACS (e-PACS).
- 4 Use of PINs, public key infrastructure, and biometrics with legacy PACS is managed
 55 on a site-specific basis at the PACS server. Individuals must enroll PINs, keys, or
 56 biometrics at each site. Since PINs, keys, and biometrics are often stored in a site
 57 database, they may not be technically interoperable with the requirements of other
 58 sites.
- [FIPS201]-conformant PIV-enabled PACS eliminate or substantially reduce each of these
 limitations, relative to legacy PACS installations.

761 **4.** The PIV Vision

762 [HSPD-12] begins, "Wide variations in the quality and security of forms of identification used to 763 gain access to secure Federal and other facilities where there is potential for terrorist attacks need 764 to be eliminated." [HSPD-12] continues, in Paragraph 4, "As promptly as possible... the heads 765 of executive departments and agencies shall, to the maximum extent practicable, require the use 766 of identification by Federal employees and contractors that meets the Standard in gaining 767 newsitical secure to Federal employees and contractors that meets the Standard in gaining

- 767 physical access to Federally controlled facilities."
- 768 [HSPD-12] directs federal departments and agencies to improve identification and authentication
- of federal employees and contractors requiring access to federally controlled facilities through
- the widespread application of [FIPS201]. The standard defines the characteristics of the PIV
 System. This section describes the benefits that are expected from the use of the PIV System, to
- 771 System. This section describes the benefits that are expected from the use of the PTV System, 772 the maximum extent practicable, for authenticating people to PACS managed by the United
- 773 States Government.
- This section focuses on the benefits of electronic verification and direct integration with an
- electronic PACS. The [FIPS201] authentication mechanisms that can be performed electronically
- are PKI-CAK, SYM-CAK, BIO, BIO-A, PKI-AUTH and OCC-AUTH. The VIS authentication
- mechanism cannot be verified electronically and provides "LITTLE to NO" confidence in the
- identity of the cardholder. It should not be used when another mechanism is practical.

779 **4.1 Interoperability**

- 780 In this publication, the term interoperability means the ability of a PACS to use any PIV Card
- issued by any agency to authenticate the cardholder by performing one or more PIV
- authentication mechanisms. The data objects and keys placed on a PIV Card during issuance use
- specific cryptographic algorithms selected from the acceptable algorithms in [SP800-78],
- 784 Cryptographic Algorithms and Key Sizes for Personal Identity Verification. A PACS application
- can interrogate the card to learn which algorithms are used. To attain full interoperability, a
- relying PACS application will need to support all acceptable algorithms, key lengths, and key
- material that could be presented, either by a PIV Card or by the PIV infrastructure.
- 788 The interoperability goal of a PIV-enabled PACS can be stated:
- Any PIV Card can provide proof of identity to any electronic PACS (access is granted only if the identity is so authorized).
- After a successful authentication, the authentication mechanism provides the cardholder's authenticated identity (see Section 5.4) to the relying party.
- 793 To achieve interoperability, the PACS should at least observe the following conditions:
- Fightham 100 and the PKI-CAK authentication mechanism is performed by a PACS application, the PACS should support all of the asymmetric algorithms permitted for the asymmetric CAK, as specified in Table 3-1 of [SP800-78], i.e., RSA 2048 and ECDSA P-256, and the PACS should accept all valid Card Authentication certificates.

- 798 + If the PKI-AUTH authentication mechanism is performed by a PACS, the accepted 799 algorithms will be the same as PKI-CAK, but the PACS will accept only PIV 800 Authentication certificates and require PIN entry.
- 801 + If authentication using off-card biometric comparison is performed (BIO or BIO-A), 802 the PACS should support all of the signature algorithms and key sizes permitted by 803 Table 3-2 of [SP800-78].
- 804 + PINs required for PIV authentication mechanisms are strings of six to eight decimal digits. For PKI-AUTH, BIO, and BIO-A authentication mechanisms, a PIN entry 805 device must acquire the PIN from the cardholder and present it to the PIV Card for 806 807 activation.
- 808 The PACS supports at least one PIV authentication mechanism that is supported by 809 all PIV Cards. For example, a PACS may use the PKI-AUTH authentication mechanism to authenticate all cardholders. Alternatively, the PACS may use the BIO 810 811 authentication mechanism to authenticate most cardholders, but use the PKI-AUTH 812 authentication mechanism to authenticate those cardholders from whom fingerprints 813 could not be collected.
- 814 The PIMM presented in Section 7.6 can be used to measure progress towards the interoperability 815 goal. When PIV implementation is complete, all installed PACS readers are required to be from the approved products list of the [FIPS 201 EP], and each will be capable of one or more PIV 816 authentication mechanism, such that each PACS reader will be capable of authenticating any PIV 817 818 cardholder using a PIV authentication mechanism, including those with PIV Cards that do not
- 819 implement any of the optional card capabilities.
- 820 The ability of a PIV Card and cardholder to authenticate at a reader does not mean they will be
- granted access-it means only that the cardholder has been identified, with the assurance level of 821
- 822 the authentication mechanism employed, by the reader. A cardholder must authenticate and be 823 authorized to be granted access. Authorization policies and mechanisms are outside the scope of
- 824 [FIPS201].
- 825 Recommendation 4.1: To obtain the full benefit of PIV interoperability, PIV 826 project managers should ensure that relying systems have the capability to use all 827 cryptographic algorithms that apply to the authentication mechanism(s) performed. Departments and agencies are required to procure and deploy [HSPD-12] products 828 829 from the [FIPS 201 EP] Approved Products List where applicable,⁵ and can use the PIMM presented in Section 7 to measure progress toward the goal of 830 831 interoperability.

⁵ The Evaluation Program directly supports the acquisition process for implementing HSPD-12. OMB Memorandum [M-06-18] directs that agencies must acquire products and services that are approved as compliant with Federal policy, standards and supporting technical specifications in order to ensure government-wide interoperability.

832 **4.2** Qualities of the Complete Implementation

- The PIV System implementation will be complete when the following qualities have beenachieved.
- 835
 836
 1. PIV authentication mechanisms are used wherever they are applicable, in accordance with [HSPD-12] and [FIPS201].
- 837 2. Electronic authentication (as opposed to VIS authentication) is the common practice.
- 838 3. Electronic validation of the PIV Card is done at or near the time of authentication.⁶
- All PIV Card access control decisions are made by comparing the selected PIV
 identifier to access control list (ACL) entries. See Section 5.4 and Appendix C for
 details.
- 5. PIV authentication mechanisms are applied based on the impact assessed for the area.
- 843
 843
 6. Cryptographic and biometric authentications are applied widely in moderate- and high-impact [FIPS199] areas.
- 845 7. Agencies exhibit reciprocal trust in the process assurance of PCIs.
- 846
 8. Both new and upgraded PACS applications accept PIV Cards as proof of identity for user registration/provisioning, user authentication, or both.
- 848
 9. Authentication transactions have been optimized; especially at access points that only require one-factor authentication and that have high throughput requirements.

[HSPD-12] declares its goals are to "…enhance security, increase Government efficiency, reduce
 identity fraud, and protect personal privacy," and states specific criteria to be met by the
 implementation:

- 853 "Secure and reliable forms of identification" for purposes of this directive means
- identification that (a) is issued based on sound criteria for verifying an individual employee's
- identity; (b) is strongly resistant to identity fraud, tampering, counterfeiting, and terrorist
- exploitation; (c) can be rapidly authenticated electronically; and (d) is issued only by
- 857 providers whose reliability has been established by an official accreditation process. The
- 858 Standard will include graduated criteria, from least secure to most secure, to ensure
- 859 flexibility in selecting the appropriate level of security for each application.
- 860 The Federal Information Security Modernization Act [FISMA] mandates the standardization of
- 861 security management practices for information systems. The foundational concept of [FISMA]
- 862 security management is impact assessment and impact-based planning ("impact" being a
- generalization of "exposure" to monetary and non-monetary damage). [FIPS201] follows this
- 864 methodology by implementing authentication mechanisms at four E-Authentication confidence

⁶ In some cases, validating PIV Cards at the time of authentication is not practical. In these instances, it is possible to maintain a local cache of validated PIV Cards, provided that the cache is updated regularly.

- levels (LITTLE or NO, SOME, HIGH, and VERY HIGH). A gap remains, however, between the
- 866 concepts of impact and confidence levels. This document suggests a method to close this gap
- through the use of risk-based planning and the establishment of "Controlled, Limited, Exclusion"
- 868 boundaries for appropriately protecting facility assets or resources.
- 869 Interoperability of PIV Cards and PIV authentication mechanisms is not a guaranteed
- 870 consequence of the technical standard. Government-wide interoperability also requires federal
- agencies to exhibit reciprocal trust in the processes of PCIs and the service quality of the PIV
- 872 Card validation and revocation infrastructure. Reciprocal trust is enabled by the requirements for
- the PIV issuance process stated in [FIPS201], and supported by the accreditation process
- 874 methodology described in [SP800-79], *Guidelines for the Authorization of Personal Identity*
- 875 Verification Card Issuers (PCI) and Derived PIV Credential Issuers (DPCI). Trust is built when
- the technical standard is thorough, unambiguous, and grounded in practical requirements; when
- 877 the conformance and audit processes are documented and uniformly practiced; and when positive
- 878 PIV System audit results are available to the community of relying parties.
- **Recommendation 4.2:** Once all appropriate authentication mechanisms are
 satisfied, access control decisions are made by comparing the selected PIV
 identifier (see Section 5.4) against the ACL entries.
- Recommendation 4.3: As agencies develop risk-based implementation plans, they
 will create and evolve plans for PIV Card issuance and application integration.
 They might consider which of the nine qualities are most relevant to agency goals
 and priorities, and derive further project objectives, metrics, and milestones from
 those qualities. They should also consider the relation of [HSPD-12] to [FISMA]
 requirements, and examine the potential for cost tradeoffs where PIV can replace
 more expensive authentication methods.

889 **4.3 Benefits of the Complete Implementation**

- 890 The complete PIV System will be an identity infrastructure that is attractive to federal agencies,891 application owners, and contractors because of these benefits:
- 892 + Enhanced trust. PIV Cards will be issued in accordance with standardized, audited
 893 processes, which will exceed the best practice level for low- and moderate-impact
 894 applications today, and equal best practice reached for high-impact applications.
- Resistance to misuse and cloning. Electronic validation of the PIV Card, using digital signatures, makes it tamper-resistant. Cryptographic challenge/response protocols
 make the PIV Card counterfeit-resistant. Biometric authentication makes the PIV
 Card non-transferable.
- 899 + Status and revocation. PIV Card Issuer process assurance will extend beyond the
 900 issuance action to PIV Card validation and revocation services. These services are
 901 required elements of the PIV infrastructure, and will be implemented, monitored, and
 902 audited with the same care as the PIV issuance process.
- 903 + Standard identity infrastructure. Application developers will assume, as a default,
 904 that registration and authentication will use a PIV Card identity, reducing

- 905development cost, registration time, and the application learning curve for new906subjects.
- 907 + Integrated system. PACS will be fully integrated with other PIV system components
 908 that perform provisioning, enrollment, and finalization.
- 909 + Fewer passwords. A single PIV Card provides a small set of authentication methods
 910 that are applicable to many applications and in many contexts. This means
 911 significantly fewer passwords and account enrollments.
- 912 Each of these points both enhances security and creates efficiency of operation. Reducing
- passwords and password helpdesk calls, reusing identity enrollment across multiple applications,
- 914 collapsing redundant status and revocation processes (separate processes for revocation on
- 915 termination across multiple applications), and replacing authentication credentials that are easily
- shared or transferred will reduce operating costs borne by federal agencies. Availability of a
- skilled workforce familiar with the standardized PIV identity infrastructure, implementation of
- 918 PIV issuance with a standardized identity verification methodology, the existence of high-
- 919 availability online services for PIV Card status and validation, and pre-enrollment in a graduated,
- 920 multi-factor authentication scheme all enhance security current practice in many applications.
- 921 The replacement of password (single-factor) authentication with PIV Card (up to three-factor)
- 922 authentication is a fundamental advance in authentication assurance.
- 923 Biometric enrollment is mandatory for the PIV Card. Every government employee and
- 924 contractor who can provide at least one fingerprint image of acceptable quality will be pre-
- 925 enrolled for biometric authentication.⁷ Iris images may also be collected from a PIV applicant. In
- the complete PIV System, the marginal cost for biometric enrollment to the application owner,
- 927 relative to other authentication mechanisms, is near zero, enabling more applications to gain the
- 928 benefits of biometric authentication.
- Recommendation 4.4: Operational metrics should be designed to measure actual
 benefits over the operational lifetime of the PIV System. They may be derived by
 formulating each of the expected benefits above as a service quality metric, e.g., for
 "integrated system," service quality could be defined as the percentage of PACS
 registrations that are performed automatically by provisioning from the PIV
- 934 issuance system.

935 **4.4 Infrastructure Requirements**

- 936 The qualities and benefits of the complete PIV System can only be achieved if its
- 937 implementation is supported by general advances in infrastructure used by PACS. The following
- areas have significant influence on the rate at which the complete PIV System integration can be
- achieved by PACS, and should therefore be supported by PACS upgrades and new PACS
- 940 procurements:

⁷ Section 6.2.1 of [FIPS201] states "When biometric authentication cannot be performed, PKI-AUTH is the recommended alternate authentication mechanism." Also, see Sections 3.2, 3.3 and 3.4 of [SP800-76].

- 941 1. Fast, two-way communication between readers and controllers or panels.
- 9429432. Fast network communication between readers, controllers, or panels and PIV status and validation services.
- 944 Point (1) allows readers to access cached validation status during access control transactions.
- Point (2) allows controllers or panels to cache the validation status. Points (1) and (2) combined
 could allow readers direct access to PIV status and validation services, if needed.
- 947 **Recommendation 4.5**: Maximum benefit will be obtained from the PIV System when it
 948 is adequately supported by infrastructure. Infrastructure upgrades may be justified,
 949 especially to improve communication between PACS system elements (e.g., support two-
- 950 way communication).

951 5. **PIV** Authentication Mechanisms

952 This section provides a discussion of the PIV authentication mechanisms and their application in 953 PACS environments. PIV authentication mechanisms offer a range of security measures (of 954 different throughputs) that can be applied in a PACS environment. This section first describes a 955 measurement scale for authentication assurance relevant to PACS. Then it discusses security 956 offerings of each PIV authentication mechanism and their combinatory effects on identity 957 authentication. Finally, this section provides recommendations on the use of PIV authentication 958 mechanisms in a PACS environment.

959 5.1 **Authentication Factors**

960 One of the functions of the PACS application is to verify the identity of the cardholder

presenting a PIV Card. The PACS application may perform one or more authentication 961

962 mechanisms using the PIV Card to establish confidence in the identity of the cardholder. The

963 authentication of an identity is based on the verification of one, two, or three of these factors: a)

"something you have," for example, possession of the PIV Card; b) "something you know," for 964

- example, knowledge of the PIN; and c) "something you are," for example, presentation of live 965
- 966 fingerprints or irises by a cardholder.
- 967 The PIV authentication mechanisms operate in several different ways as defined in [FIPS201],
- [SP800-73], and [SP800-76]. For example, the CHUID data object may be read from the PIV 968
- Card and its signature verified (CHUID authentication mechanism). A private key on the PIV 969
- 970 Card may be used to sign a challenge (PKI-CAK and PKI-AUTH authentication mechanisms). A
- 971 valid biometric from the card may be compared against a live scan (BIO, BIO-A, and OCC-
- 972 AUTH authentication mechanisms).

973 PIV authentication mechanisms may be performed by different entities, referred to here as

974 verifiers. For example, a PACS application verifies the signature on a data object, the signing of

975 a challenge using a private key, or the comparison of biometric templates. The verifier can also

- 976 be the PIV Card itself. For example, the PIV Card verifies the PIN or the fingerprint (in the case
- of OCC). The PACS should only trust the PIN verification by the PIV Card if it has verified that 977
- 978 the card is a valid PIV Card.
- 979 The confidence in the cardholder's identity increases with the number of factors used to

980 authenticate the PIV Card. Table 5-1 and Table 5-2 provide lists of PIV authentication

981 mechanisms and their authentication factors when used on the contact and contactless interfaces,

982 respectively. Note that there are a few authentication mechanisms that are recognized as unique

- 983 combinations in these tables. This is due to the fact that neither BIO(-A) nor PKI-CAK nor
- 984 SYM-CAK individually provide the "something you know" authentication factor, but when
- 985 BIO(-A) is used together with either PKI-CAK or SYM-CAK, PIN verification provides this
- 986 factor since the card has been verified to be a valid PIV Card. Many different combinations of 987 the PIV authentication mechanisms are possible and an exhaustive list of combinations is
- 988 provided in Appendix D.
- 989 Note that an authentication mechanism is not considered to provide any factors of authentication
- 990 if the authentication is not successful. For example, in the case of the PKI-AUTH and PKI-CAK

- authentication mechanisms, if the PACS application is unable to validate the authentication
- 992 certificate from the presented card or does not receive a response to its challenge that can be
- 993 verified using the public key in the certificate, then the PACS application cannot count the
- authentication attempt towards meeting the requirements for granting access to an area.⁸

As noted in <u>Section 4.1</u>, in order to achieve interoperability, each access point in a PACS needs

- by to support at least one PIV authentication mechanism that is supported by all PIV Cards. In
- 997 <u>Table 5-1</u> and <u>Table 5-2</u>, the authentication mechanisms represented in **bold** are the
- 998 authentication mechanisms that can be implemented using only features that are mandatory for
- 999 PIV Cards issued under FIPS 201-2. Of these authentication mechanisms, however, only PKI-
- 1000 AUTH (when used in conjunction with the PIV Card PIN) and CHUID + VIS are currently
- supported by all PIV Cards. PKI-CAK will be supported by all valid PIV Cards after August
 2019, once all PIV Cards (issued under FIPS 201-1) without Card Authentication certificates
- 1002 2019, once an PTV Cards (issued un 1003 have expired.
 - 1004 While the CHUID + VIS authentication mechanism does provide interoperability its use is
 - 1005 deprecated, since it provides "LITTLE or NO" confidence in the identity of the cardholder.
 - 1006 However, CHUID + VIS may be used until September 2019 as part of a strategy to migrate to a
- 1007 stronger authentication mechanism, such as PKI-CAK, as described in <u>Section 5.3.1</u>.
- 1008 While the Cardholder Fingerprints data object needed for the BIO and BIO-A authentication
- 1009 mechanisms is mandatory, it may not be possible to collect usable fingerprints from some
- 1010 cardholders. So, PACS that use BIO(-A) to authenticate cardholders should be prepared to use an
- 1011 alternative authentication mechanism with PIV Cards that have no minutiae in the Cardholder
- 1012 Fingerprints data object (see Section 4.4.3 of [SP800-76]). PKI-AUTH is the recommended
- 1013 alternate authentication mechanism.

| PIV Authentication Mechanism | Have | Know | Are | Authentication Factors (HKA Vector) |
|------------------------------|------|------|------|--|
| CHUID + VIS | Х | | | 1 |
| BIO | | | Х | 1 |
| SYM-CAK | Х | | | 1 |
| PKI-CAK | Х | | | 1 |
| BIO-A | Х | | Х | 2 |
| PKI-AUTH | Х | X** | X*** | 2 |
| OCC-AUTH | Х | | Х | 2 |

⁸ If the authentication mechanism fails for a reason that indicates that the presented card is not valid, then the failed authentication attempt should raise an alarm.

^{**} If the PIN is used to satisfy the security condition for use, then the PKI-AUTH authentication mechanism provides the following 2 factors of authentication: (i) something you have (i.e., the card) and (ii) something you know (i.e., the PIN).

^{***} If OCC is used to satisfy the security condition for use, then the PKI-AUTH authentication mechanism provides the following 2 factors of authentication: (i) something you have (i.e., the card) and (ii) something you are (i.e., on-card biometric match). Note that OCC is an optional PIV Card feature. As result, PKI-AUTH does not support interagency interoperability when OCC is used to satisfy the security condition of use. Use of the PIV Card PIN, on the other hand, enables the PKI-AUTH authentication mechanism to achieve interagency interoperability.

| SYM-CAK + BIO(-A) | Х | Х | Х | 3 |
|-------------------|---|---|---|---|
| PKI-CAK + BIO(-A) | Х | Х | Х | 3 |

Table 5-1 - PIV Authentication Mechanisms on the Contact Interface

1015Table 5-2 provides a list of PIV Authentication mechanisms that are appropriate for use over the1016contactless interface. Note that there are some authentication mechanisms listed in Table 5-1 for1017use over the contact interface that are not listed in Table 5-2. The authentication mechanisms that

are not listed in <u>Table 5-2</u> are authentication mechanisms that would require the use of secure

1019 messaging when performed over the contactless interface, but that do not require the use of

secure messaging when performed over the contact interface. Since support for secure messaging

is optional, these authentication mechanisms do not support interagency interoperability when
 performed over the contactless interface, but (with the exception of SYM-CAK + BIO(-A)) do

support interagency interoperability when performed over the contact interface, and so use of the

1024 contact interface is preferable for these authentication mechanisms.

| PIV Authentication Mechanism | Have | Know | Are | Authentication Factors (HKA Vector) |
|------------------------------|------|------|-----|--|
| CHUID + VIS | Х | | | 1 |
| SYM-CAK | Х | | | 1 |
| PKI-CAK | Х | | | 1 |
| OCC-AUTH | Х | | Х | 2 |

1025

Table 5-2 - PIV Authentication Mechanisms on the Contactless Interface

1026 Each of the PIV authentication mechanisms is described further in the following sections.

1027 **5.1.1** Authentication using PIV Visual Credentials (VIS)

1028 Visual authentication entails inspection of the topographical features on the front and back of the 1029 PIV Card. The human guard checks to see that the PIV Card looks genuine, compares the 1030 cardholder's facial features with the picture on the card, checks the expiration date printed on the 1031 card, verifies the correctness of other data elements printed on the card, and visually verifies the 1032 security feature(s) on the card. The effectiveness of this mechanism depends on the training, 1033 skill, and diligence of the guard (to match the face in spite of changes in physical appearance – beard, mustache, hair coloring, eye glasses, etc.) – counterfeit IDs can pass visual inspections 1034 easily. Digital scanners, printers, and image editing software have made counterfeiting easier. 1035 Moreover, the visual verification of security features does not scale well across agencies since 1036 1037 each agency may implement different security features. For these reasons, [FIPS201] has 1038 downgraded this authentication mechanism to indicate that it provides "LITTLE or NO" 1039 confidence in the identity of the cardholder.

1040 **5.1.2** Authentication using the Cardholder Unique Identifier (CHUID)

1041 The CHUID, as defined in [FIPS201] and [TIG SEPACS], is one of the mandatory data objects

1042 on PIV Cards. The CHUID contains two data elements, the FASC-N and the Card UUID, that

1043 uniquely identify the PIV Card. The CHUID also uniquely identifies an individual since each

1044 PIV Card is issued to an individual. The CHUID data object is signed by the issuer so alterations

1045 or modifications to a CHUID can be detected. An expired CHUID, failure of signature

- 1046 verification or path validation results in a failed authentication attempt that does not admit a 1047 cardholder for access.
- 1048 The CHUID is a free read object on the PIV Card; and thus it can be read or cloned easily.
- 1049 Because of the risk of cloning, the CHUID authentication mechanism provides "LITTLE or NO"
- 1050 confidence in the identity of the cardholder. For this reason, the CHUID authentication
- mechanism has been deprecated in [FIPS201] and is expected to be removed in a future revision
- 1052 of the standard.
- 1053**Recommendation 5.1:** Agencies currently implementing the CHUID1054authentication mechanism are highly encouraged to transition to another PIV1055authentication mechanism as soon as possible (see Section 5.3.1 for a suggested
- 1056 migration strategy).

1057 **5.1.3** Authentication with the Card Authentication Certificate (PKI-CAK)

1058 The asymmetric Card Authentication key, as defined in [FIPS201], is one of two mandatory

- 1059 asymmetric authentication keys present on the PIV Card. As the name implies, the purpose of the
- 1060 PKI-CAK authentication mechanism is to authenticate the card and therefore its possessor.
- 1061 Unlike the CHUID authentication mechanism, the PKI-CAK authentication mechanism is highly
- 1062 resistant to cloning, since cloning would require obtaining a copy of the private key. PKI-CAK
- also provides protection against use of a revoked card as authentication fails and cardholder
- 1064 access is denied when certificate validation indicates that the certificate has been revoked.
- 1065 Similarly, failed signature verification or path validation results in a failed authentication attempt 1066 that does not admit a cardholder for access.
- 1067 The PKI-CAK authentication mechanism is unique among the PIV authentication mechanisms 1068 since it is the only PIV authentication mechanism that provides at least SOME confidence in the 1069 identity of the cardholder that can be performed over the contactless interface using only card 1070 features that are mandatory under [FIPS201].
- 1071**Recommendation 5.2:** NIST recommends that agencies transition to use of the1072PKI-CAK authentication mechanism at access points that only require single-factor1073authentication. (See Section 5.3.1 for a suggested transition strategy.)

1074 **5.1.4** Authentication with the Symmetric Card Authentication Key (SYM-CAK)

- 1075 The SYM-CAK authentication mechanism is similar to the PKI-CAK authentication mechanism,
- 1076 except that it uses the optional symmetric Card Authentication key to authenticate the card and it
- 1077 does not provide protection against use of a revoked card. Due to its optionality and its use of a
- single symmetric key that needs to be shared, stored and protected with reader components,
- 1079 SYM-CAK is not suitable as an interoperable authentication mechanism as mandated by [HSPD-
- 1080 <u>12]</u>, and therefore is only suitable for use in authenticating PIV Cards issued by the same agency
- 1081 that operates the PACS.

1082 5.1.5 Unattended Authentication Using Off-Card Biometric Comparison (BIO)

1083 PACS may perform off-card biometric authentication using the fingerprint information or the

- 1084 optional iris images stored on the PIV Card.⁹ The biometric on the PIV Card is signed by the
- 1085 issuer, so the authenticity of the biometric can be checked by the PACS. Verification of the
- signature on the biometric data object, and matching of the reference biometric template with the
- sample biometric template, is performed by the PACS application. The verification of signature
- 1088 and matching of biometric results in one-factor authentication. This authentication mechanism
- 1089 does not include authentication of the PIV Card.
- 1090 Potentially, a biometric template could be placed on a fake card so neither the "something you 1091 have" nor "something you know" factors are validated. As a result, this document rates the BIO
- authentication mechanism as a one-factor ("something you are") authentication mechanism. BIO
 combined with a cryptographic challenge/response authenticates the PIV Card and thus achieves
- 1094 three-factor authentication (see Section 5.1.9).
- 1095Recommendation 5.3: Biometric readers, especially those used at access points to1096Limited and Exclusion areas, should have a proven capability to accept live fingers1097and reject artificial fingers. Biometric readers, especially unattended readers in an1098Unrestricted area, should be physically hardened to protect against direct electrical1099compromise.

1100 5.1.6 Attended Authentication Using Off-Card Biometric Comparison (BIO-A)

- 1101 The BIO-A authentication mechanism is the same as BIO authentication but an attendant
- 1102 supervises the use of the PIV Card and the submission of the PIN and the sample biometric by
- 1103 the cardholder. Some fingerprint biometric readers have been shown to accept fake or synthetic
- 1104 fingerprints; others may allow access to internal wiring with relative ease. The presence of an
- attendant during BIO-A authentication serves to mitigate these risks. Moreover, the presence of
- an attendant also provides increased assurance, relative to BIO, that a fake card is not being used, which accounts for an additional authentication factor of "something you have." Since the PIN is
- 1108 verified by the PIV Card and the card itself is not verified by PACS, the "something you know"
- 1109 authentication factor is not validated. In summary, the BIO-A authentication mechanism benefits
- 1110 from a presence of visual, but not from a strong challenge/response authentication, with the PIV
- 1111 Card. Therefore, BIO-A is considered a two-factor authentication mechanism.

1112 **5.1.7** Authentication with the PIV Authentication Certificate (PKI-AUTH)

- 1113 The PIV Authentication key, as defined in [FIPS201], is a mandatory asymmetric key present on 1114 the PIV Card. A PACS that performs public key cryptography-based authentication with the PIV
- 1115 Authentication key uses the PKI-AUTH authentication mechanism. Use of PKI-AUTH provides
- 1116 two-factor authentication, since the cardholder must present the card (something you have) and
- 1117 either enter a PIN (something you know) or submit a fingerprint (something you are) to unlock
- 1118 the card in order to successfully authenticate.

⁹ As noted in Section 4.2.3.1 of [FIPS201], neither the fingerprint templates nor the iris images are guaranteed to be present on a PIV Card, since it may not be possible to collect fingerprints from some cardholders and iris images collection is optional. When biometric authentication cannot be performed, PKI-AUTH is the recommended alternate authentication mechanism. Agency security policy may require additional authentication mechanisms in consideration of impact-based security management.

1119 Similar to the PKI-CAK authentication mechanism, the PKI-AUTH authentication mechanism

- 1120 involves validation of the PIV Authentication certificate. The validation protects against use of a
- revoked card as authentication fails and cardholder access is denied when certificate validation indicates that the certificate has been revoked. Similarly, failed signature verification or path
- indicates that the certificate has been revoked. Similarly, failed signature verification or pathvalidation results in a failed authentication attempt that does not admit a cardholder for access.

1124 **5.1.8** Authentication Using On-Card Biometric Comparison (OCC-AUTH)

- 1125 The PIV Card may optionally implement on-card biometric comparison (OCC). With OCC,
- 1126 biometric comparison data is stored on the card and cannot be read, but may be used by the card
- 1127 to authenticate the cardholder.
- 1128 The OCC-AUTH authentication mechanism is implemented by performing OCC over secure
- 1129 messaging. The PACS authenticates the PIV Card as part of the process of establishing secure
- 1130 messaging, and the response from the PIV Card indicating that OCC was successful can be
- 1131 verified since the response includes a message authentication code. Therefore, OCC-AUTH
- 1132 provides two-factor authentication something you have (i.e., the card via establishment of the
- secure messaging protocol with the PACS application) and something you are (i.e., a fingerprint
- 1134 via OCC). The OCC-AUTH authentication mechanism is highly resistant to cloning. However, it
- does not protect against use of a revoked card. Additionally, not all PIV Cards support OCC-
- 1136 AUTH, as both secure messaging and OCC are optionally card capabilities.

1137 5.1.9 (PKI-CAK | SYM-CAK) + BIO(-A) Authentication

- 1138 Three-factor authentication may also be achieved by combining BIO(-A) with either PKI-CAK
- 1139 or SYM-CAK. In this case, the PKI-CAK or SYM-CAK authentication mechanism is used to
- authenticate the PIV Card and therefore the entry of the PIN to access the biometric fingerprint
- 1141 template can now be trusted.
- 1142 As with the PKI-CAK authentication mechanism when performed alone, the PKI-CAK + BIO(-
- 1143 A) authentication mechanism is highly resistant to cloning. The mechanism also protects against
- 1144 the use of a revoked card as the authentication fails and the cardholder is denied access when
- 1145 certificate validation indicates that the PIV Card has been revoked. SYM-CAK + BIO(-A) is also
- 1146 highly resistant to cloning but does not protect against the use of a revoked card. Unlike PKI-
- 1147 CAK, SYM-CAK relies on an optional PIV Card feature, so the SYM-CAK + BIO(-A)
- authentication mechanism does not support interagency interoperability.

1149 **5.2 Multi-Factor Authentication**

- 1150 Possession of a valid PIV Card as evidenced by visual inspection of the card, reading a signed
- 1151 object from the card, or performing challenge/response authentication with the card, provides
- 1152 one-factor authentication. For this reason, the VIS, CHUID, SYM-CAK and PKI-CAK
- authentication mechanisms provide one-factor authentication. VIS provides weak one-factor
- authentication since the card verification is subjective. CHUID also provides weak one-factor
- authentication since it can be cloned. The BIO authentication mechanism provides one-factor
- authentication since the reference biometric template is compared against the sample biometric
- 1157 template without verifying the authenticity of the card itself. The PKI-AUTH authentication
- 1158 mechanism provides two-factor authentication since it requires possession of the PIV Card and

- 1159 knowledge of the PIN or a fingerprint that matches the OCC data. OCC-AUTH achieves two-
- factor authentication as the authenticity of the card is verified through secure messaging and thus 1160
- the on-card biometric match can be trusted. The BIO-A authentication mechanism provides two-1161
- 1162 factor authentication since the reference biometric template is compared with the sample
- biometric template in the presence of an attendant. For BIO(-A), knowledge of the PIN can only 1163
- 1164 be considered as a factor of authentication by combining this mechanism with either the PKI-CAK or SYM-CAK authentication mechanism. This is because once the PIV Card is
- 1165
- 1166 authenticated the verification of the PIN can be trusted. The next section describes the use of
- 1167 multi-factor authentication in the PACS environment.

1168 5.3 Selection of PIV Authentication Mechanisms

- 1169 A risk-based approach should be used when selecting appropriate PIV authentication
- 1170 mechanisms for physical access to Federal Government buildings and facilities. Determining risk
- to the facility is beyond the scope of this document; however, an agency may use a Facility 1171
- Security Level (FSL) Determination¹⁰ to derive the FSL for its facilities. There is no simple one-1172
- to-one mapping between the FSL and the authentication mechanism(s) that should be employed. 1173
- 1174 An FSL I campus facility may have a need for nested perimeters due to localized high-value
- 1175 assets. An FSL III facility may not have any high-value assets but may be larger in population.
- 1176 An FSL V facility may need the highest level of authentication assurance at all access points
- except the public entrance to a visitor center. 1177
- 1178 For these reasons, it is recommended that authentication mechanisms be selected on the basis of
- 1179 protective areas established around assets or resources. This document adopts the concept of
- "Controlled, Limited, Exclusion" areas as defined in [PHYSEC]. Procedurally, proof of 1180
- 1181 affiliation is often sufficient to gain access to a Controlled area (e.g., an agency's badge to that
- agency's headquarters' outer perimeter). Access to Limited areas is often based on functional 1182
- 1183 subgroups or roles (e.g., a division badge to that division's building or wing). The individual
- 1184 membership in the group or privilege of the role is established by authentication of the identity of the cardholder. Access to Exclusion areas may be gained by individual authorization only. 1185
- Federal Government facilities can be identified and categorized in these areas and correspond 1186
- 1187 generally to LOW (for Controlled), MODERATE (for Limited), and HIGH (for Exclusion)
- 1188 impact assets or resources [FIPS199]. This document recommends that Table 5-3 be used to
- 1189 determine the minimum number of authentication factors needed to satisfy security requirements of the area.¹¹ 1190
- 1191
- 1192

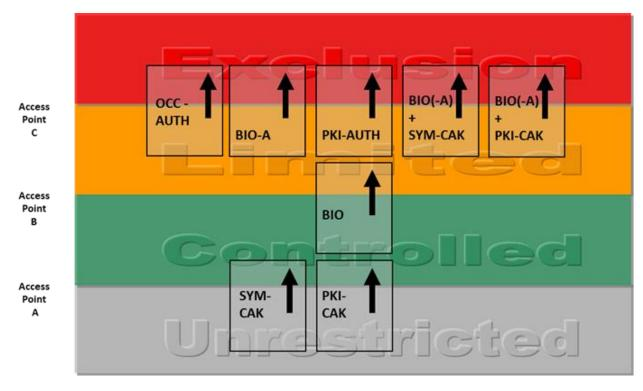
¹⁰ FSL determination is the criteria and process used in determining the security level of a Federal facility, as described in "The Risk Management Process for Federal Facilities: An Interagency Security Committee Standard" [ISC-RMP].

¹¹ As noted in Section 5.1, the security requirements of an area may only be satisfied by authentication mechanisms that are performed successfully (e.g., all signatures can be verified and all certificates are currently valid (not expired or revoked)).

| Security Areas | Number of Authentication Factors Required |
|----------------|---|
| Controlled | 1 |
| Limited | 2 |
| Exclusion | 3 |

Table 5-3 - Authentication Factors for Security Areas

- 1194 Figure 5-1 illustrates the innermost perimeter at which each PIV authentication mechanism may
- be used based on the authentication assurance level of the mechanism. <u>Table 5-3</u> and <u>Figure 5-1</u>
- both express constraints on the authentication mechanism that may be selected. The combined
- 1197 effect of <u>Table 5-3</u> and <u>Figure 5-1</u> determines exactly what mechanisms may be used. An
- 1198 exhaustive list of possible uses of PIV authentication mechanisms within protected areas is
- 1199 provided in <u>Appendix D</u>.





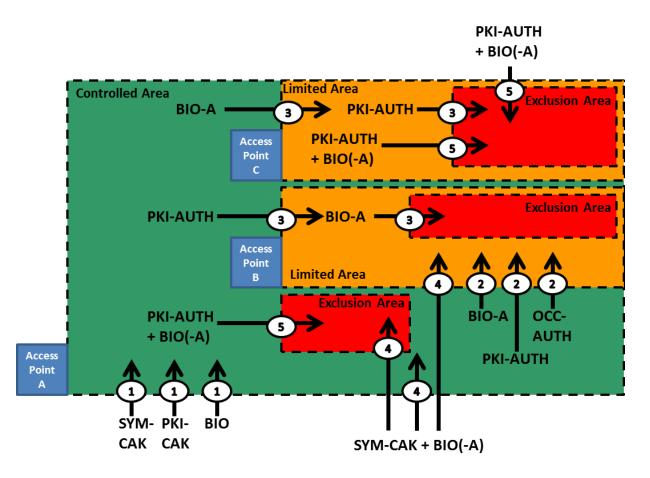
1201

Figure 5-1: Innermost Use of PIV Authentication Mechanisms

1202 The figure should be interpreted with the following notes:

Note 1. "BIO(-A) + PKI-CAK" means a combined authentication mechanism performing PKI-CAK and BIO or PKI-CAK and BIO-A at the same access point, both using the contact interface of the PIV Card. The term "combine" means that more than one independent authentication mechanism must successfully authenticate the presenting person, at the same access point, before access is permitted.

- 1208Note 2. Authentication mechanisms shown at a perimeter in Figure 5-1 may also be used alone1209at a perimeter farther out, subject to the requirements in Table 5-3, but not the reverse. If1210authentication mechanisms are combined in ways not shown in Figure 5-1, at least one1211of the combined mechanisms must be allowed by Figure 5-1 at the security perimeter of1212use.
- Note 3. In a particular facility, a single perimeter may separate areas with a difference of more than one impact level. A single perimeter may allow access from Unrestricted to Limited, Unrestricted to Exclusion, or Controlled to Exclusion areas, and in these cases, the PIV authentication mechanisms should be combined to achieve necessary authentication factors to enter the innermost area.
- Note 4. Within a Controlled or Limited area, an access point to an adjacent area at the same impact level may employ any of the authentication mechanisms shown in Figure 5-1.
- Note 5. Within an Exclusion area, an access point to an adjacent area at the same impact level
 should use two or three-factor authentication.
- Note 6. In most cases, <u>Figure 5-1</u> and these notes allow flexibility in the selection of specific authentication mechanisms. A decision should be made based on the local security policy and operational considerations.
- Notes (3) and (5) ensure that two-factor authentication is always employed to enter Limited
 areas, and three-factor authentication is employed to enter Exclusion areas. It also ensures that
 credential validation is done in either case.
- Notes (4) and (5) add some flexibility in the case of discretionary access control among areas atthe same impact level.
- 1230 The previous version of this document included the combined VIS + CHUID authentication
- 1231 mechanism as an option to transitioning from Unrestricted to Controlled areas. VIS + CHUID,
- 1232 however, is not included in this version of the document since both VIS and CHUID provide
- 1233 "LITTLE or NO" confidence in the identity of the cardholder. Agencies currently implementing
- 1234 the CHUID + VIS authentication mechanism need to transition to another PIV authentication
- 1235 mechanism as soon as possible. <u>Section 5.3.1</u> provides a migration strategy that ends the use of
- 1236 the CHUID authentication mechanism by September 2019. If a PACS continues to use the
- 1237 CHUID authentication mechanism after September 2019, then the official that signs the
- 1238 Authorization to Operate needs to indicate acceptance of the risks (see Sections 2.7 and 2.8).
- 1239 PIV authentication mechanisms can be mapped to perimeter crossings in many ways, provided
- 1240 that the requirements of this section are met. Figure 5-2 below provides some examples of
- 1241 mapping PIV authentication mechanisms to the perimeter crossings within a facility.



1242



Figure 5-2: Examples of Mapping PIV Authentication Mechanisms

Figure 5-2 illustrates five different examples. Other sequences of authentication mechanisms are
 possible. Refer to <u>Appendix D</u> for a complete list of possible combinations of PIV authentication
 mechanisms that could be used in federal agency facility environments. Each example below is
 labeled with a number and is described as follows:

- 12481. The PKI-CAK, SYM-CAK and BIO authentication mechanisms provide one-factor1249authentication and can be used to cross from Unrestricted to Controlled areas.
- 1250
 2. The BIO-A, PKI-AUTH and OCC-AUTH authentication mechanisms provide two-factor 1251
 1252
 2. The BIO-A, PKI-AUTH and OCC-AUTH authentication mechanisms provide two-factor authentication and can be used to cross into Limited areas. The example shows these authentication mechanisms to cross from Controlled to Limited areas.
- 1253 3. Authentication in context can be leveraged if the "Controlled, Limited, Exclusion" areas 1254 are nested. This example shows that if the BIO(-A) authentication mechanism is used to access the Limited area, then the PKI-AUTH authentication mechanism may be used to 1255 control access to the Exclusion area without requiring the cardholder to repeat the 1256 1257 BIO(-A) authentication mechanism. Conversely, if the PKI-AUTH authentication 1258 mechanism was used to access the Limited area, then BIO-A authentication may be used 1259 to control access to the Exclusion area. Authentication in context can be leveraged only 1260 when the PACS can store and recall recent access control decisions. This in turn would

require a cardholder to authenticate at the outer perimeter prior to the inner perimeter.
The risk of piggybacking, in which a person follows a cardholder through a door without authenticating, may thus be mitigated by authentication in context.

- 4. This example shows that an authentication at one level may be used at lower levels. This
 example shows the SYM-CAK + BIO(-A) authentication mechanism may be used to
 cross from Unrestricted to Controlled, Unrestricted to Limited, or Unrestricted to
 Exclusion.
- 12685. This example shows that authentication in context is not always possible and a single1269perimeter may separate areas with a difference of more than one impact level.¹² The1270example shows that combined PKI-AUTH + BIO(-A) authentication mechanism may be1271used to cross from Unrestricted to Exclusion, Controlled to Exclusion, or Limited to1272Exclusion. Note that the three-factor authentication rule is observed in all possible1273crossings.

1274 <u>Figure 5-2</u> shows some legitimate examples of mapping PIV authentication mechanisms to the

1275 perimeter crossings. There are also authentication mechanisms that do not meet the requirements 1276 of Table 5-3. For example, the PKI-CAK or SYM-CAK authentication mechanism should not be 1277 used to access Limited or Exclusion areas. Limited and Exclusion areas require either two or 1278 three-factor authentication, while the PKI-CAK and SYM-CAK mechanisms only provide one-1279 factor authentication. Also, sometimes combining authentication mechanisms does not add up to the required authentication factors. For example, PKI-CAK + PKI-AUTH is not a valid 1280 1281 authentication mechanism to access Exclusion areas. Note that PKI-CAK + PKI-AUTH only provides two factors ("something you have" and "something you know") of authentication. 1282

1283 **Recommendation 5.4:** Authentication assurance will be increased if a PACS uses relevant information from previous access control decisions ("context") when 1284 1285 making a new access control decision. For example, if a cardholder attempts to pass from a Controlled to a Limited area, the PACS could require that the cardholder 1286 was recently allowed access to the Controlled area. Historically, rigorous 1287 implementation of this concept required person-traps and exit tracking, but partial 1288 1289 implementations have significant value, and could be strengthened by new 1290 technology and systems integration.

1291 **5.3.1** Migrating Away from the Legacy CHUID Authentication Mechanism

1292 The CHUID authentication mechanism was included in the initial FIPS 201 to enable electronic

authentication with legacy systems, but was deprecated in FIPS 201-2, and is expected to be

removed in the next revision, because of its security concerns, as described in <u>Section 2.7</u> and

1295 <u>Section 2.8</u>. In addition, both the CHUID and VIS authentication mechanisms were downgraded

1296 in FIPS 201-2 to indicate that they provide LITTLE or NO assurance in the identity of the

¹² Although a single perimeter could separate areas with a difference of more than one impact level, this practice may be judged high risk and be prohibited by local security policy.

1297 cardholder. For these reasons, use of the CHUID authentication mechanism, even in combination

1298 with VIS, is no longer recommended. Departments and agencies are strongly encouraged to 1299 transition to other authentication mechanisms as soon as possible.

1300 It is understood, however, that an immediate transition away from use of the CHUID 1301 authentication mechanism will not be feasible in many cases. While Section 5.1 describes several authentication mechanisms, PKI-CAK is the only authentication mechanism providing at least 1302 1303 SOME assurance in the identity of the cardholder that has the potential to provide fast 1304 authentication and that can be implemented using only card features that are mandatory under 1305 FIPS 201-2. However, at the moment, not all PIV Cards support the PKI-CAK authentication 1306 mechanism since the Card Authentication certificate was optional prior to FIPS 201-2. Rather 1307 than using CHUID + VIS to authenticate all cardholders until all valid PIV Cards have Card Authentication certificates, a gradual transition to alternative authentication mechanisms is 1308 1309 recommended. Two strategies for transitioning away from use of the CHUID + VIS 1310 authentication mechanism are described below, one for use with PIV Cards that have been 1311 preregistered with the PACS before they are used at an access point and one for use with PIV Cards that have not been preregistered. Preregistration is recommended, when possible, since it 1312 1313 allows for some aspects of the authentication to be performed in advance (see Sections 5.5 and 1314 5.6, and Appendix A), thus reducing transaction times when PIV Cards are presented at access

1315 points.

1316 If a PIV Card is registered with the PACS before it is used at an access point, then the

authentication mechanism to use with the card at entry points to Controlled areas may be

1318 determined at the time of registration. If the PIV Card was issued by the agency that controls the

1319 PACS and the card has a symmetric Card Authentication key, then the SYM-CAK authentication

1320 mechanism may be used.¹³ Alternatively, if a Card Authentication certificate is present on the

- 1321 card, then the PKI-CAK authentication mechanism should be used. In the absence of a Card
- 1322 Authentication certificate, the card should be validated during the registration process using the

1323 PKI-AUTH authentication mechanism in order to ensure that it is a valid PIV Card, and not a

1324 card produced via visual counterfeiting and electronic cloning, as described in Sections 2.3 and
1325 2.8. If the card is determined to be valid, then the CHUID + VIS authentication mechanism may

1326 be used.

1327 If a PIV Card that has not been preregistered with the PACS is presented at an entry point to a

1328 Controlled area and the PACS allows use of cards that have not been preregistered, then the

1329 system should first try to read the Card Authentication certificate from the card, and use the PKI-

1330 CAK authentication mechanism if the certificate is present. In the absence of the Card

1331 Authentication certificate, the card should be authenticated using the CHUID + VIS

1332 authentication mechanism.

1333 FIPS 201-2 requires all PIV Cards issued after September 2014 to include a Card Authentication

¹³ Since the SYM-CAK authentication mechanism does not provide protection against use of a revoked card, agencies using this authentication mechanism would need to have processes in place to deauthorize use of PIV Cards in the PACS when cards are revoked.

- 1334 certificate. So, using the transition strategies described above, use of the CHUID + VIS
- authentication mechanism should gradually decrease until it is entirely eliminated by September
- 1336 2019 once all valid PIV Cards have completed their five-year lifecycle and have been replaced
- 1337 with cards containing the Card Authentication certificate.

1338 **5.4 PIV Identifiers**

- 1339 Once the cardholder is authenticated, the next step is making an access control decision. Access
- 1340 control decisions can be made by comparing PIV identifiers against access control list (ACL)
- 1341 entries. Examples of PIV identifiers used in access control decisions include the FASC-N (entire
- 1342 or part of), the Card Universally Unique Identifier (UUID), and the optional Cardholder UUID.
- 1343 When deciding on the identifier to be used for access control decisions, agencies should consider
- 1344 the advantages and disadvantages of each type. Some of these decisions include the need to be
- able to grant access to holders of PIV Cards issued by another agency, and whether the agency
- 1346 will grant access to holders of PIV-Interoperable Cards (PIV-I Cards¹⁴).
- 1347 <u>Table 5-4</u> illustrates the pros and cons of using each identifier:

| PIV Identifier | Pros | Cons |
|-----------------------|---|---|
| FASC-N | Available on all PIV Cards Access control permissions can be based on one or more fields within the FASC-N | ACL entries may need to change every time a PIV Card is re-issued. (See <u>Appendix C</u>) Not available on PIV-I Cards |
| Card UUID | Available on all PIV-I Cards Available on all PIV Card issued under FIPS 201-2 | ACL entries have to be updated every time a PIV or PIV-I Card is re-issued May not be available on PIV Cards issued under FIPS 201-1 |
| Cardholder UUID | • ACL entries do not have to be updated every time a cardholder is issued a new card | Not available all cards since it is optional Only appears in the CHUID data object |

1348

Table 5-4 - PIV Identifiers

1349 The FASC-N is a required data element on the PIV Card, which enables agencies to use it as an

1350 identifier for access control decisions. An advantage of the FASC-N over the Card UUID and the

1351 Cardholder UUID is that ACLs can be based on one or more fields within the FASC-N (see

1352 <u>Appendix C</u>). The FASC-Ns on PIV-I Cards, however, cannot be used in access control

1353 decisions, since they are not assigned in a manner than ensure uniqueness.

¹⁴ PIV-I Cards are defined in [PIV-I NFI] and further clarified in [PIV-I FAQ] and [PIV-I CP]. The intent of [PIV-I NFI] is to enable issuers to issue cards that are technically interoperable with Federal PIV Card readers and their applications, and that may be trusted for particular purposes at the discretion of the relying Federal departments and agencies.

The Card UUID is a required data element for PIV-I Cards that enables departments and
agencies to identify a PIV-I cardholder. The Card UUID is also a required data element for PIV
Cards issued under FIPS 201-2. So, after August 2019, once all PIV Cards issued under FIPS
201-1 have expired, PACS will be able to use the Card UUID in ACLs with all PIV and PIV-I

1358 Cards.

1359 The Cardholder UUID is an optional data element introduced in FIPS 201-2. Unlike the FASC-N and Card UUID, the Cardholder UUID is a persistent identifier for the cardholder that does not 1360 change when the cardholder receives a replacement card. So, for cards that have a Cardholder 1361 UUID, use of the Cardholder UUID can avoid the need to update ACL entries every time a 1362 1363 cardholder is issued a new card. However, since the Cardholder UUID only appears in the 1364 CHUID data object, use of this identifier to make access control decisions would tend to increase transaction times, as there would be a requirement to authenticate the cardholder (e.g., using 1365 PKI-CAK), then read and validate the CHUID data object, and then compare an identifier in the 1366 1367 CHUID data object to an identifier in the data object used during the authentication in order to ensure that both data objects were issued to the same card (e.g., comparing the Card UUID in the 1368 CHUID to the Card UUID in the Card Authentication certificate). An alternative would be store 1369 1370 both the Cardholder UUID and either the FASC-N or Card UUID in the ACL, grant access if the card's FASC-N or Card UUID is present on the ACL, and only check the Cardholder UUID if 1371 1372 the presented FASC-N or Card UUID is not on the ACL. If the Cardholder UUID is found on the ACL, then the corresponding FASC-N or Card UUID should be updated in the ACL for use in 1373

1374 future transactions.

1375 **5.5 PACS Registration**

1376 Before a PACS may grant access to a cardholder, the cardholder must be authorized for access in

- 1377 the PACS. Authorization may be granted to a group of individuals, such as all PIV cardholders,
- 1378 or all PIV cardholders sponsored by a specific agency (see <u>Appendix C</u>). If authorization is
- 1379 granted to specific individuals, information about the cardholder (see <u>Section 5.4</u>) must be added
- 1380 to the PACS server's authorization database.
- 1381 If online credential validation is performed by the PACS at the time of each authentication (see
- 1382 <u>Section 5.6</u>), the PACS might not need to store any information about the cardholder other than
- 1383 the authorizations and transaction audit log. If a caching status proxy is employed, information
- about the cardholder, including the cardholder's certificate, must be added to the server's
- 1385 database. Where one-factor authentication is sufficient, the Card Authentication or PIV
- 1386 Authentication certificate may be used. Where at least two-factor authentication is required, the
- 1387 PIV Authentication certificate should be used.
- 1388 When the individual is enrolled using a caching status proxy, the enrollment station obtains the
- 1389 PIV Authentication or Card Authentication certificate from the PIV Card, validates the
- 1390 certificate (including checking the certificate's revocation status), and sends a challenge to the
- 1391 card to verify that it holds the private key corresponding to the certificate. The authentication
- 1392 certificate is then added to the server's database, along with any other information about the
- 1393 individual that the server maintains (e.g., the individual's authorizations).
- Since certificate revocation is used as a mechanism to indicate that a PIV Card should no longer
 be considered valid, the caching status proxy should periodically revalidate all of the certificates

in its database and deactivate the access privileges of any individual whose certificate has

- expired or has been revoked. Revalidation should be performed by the caching status proxy at
 least once per day. Once the decision has been made to revoke a PIV Card, agencies may employ
- 1398 least once per day. Once the decision has been made to revoke a 11v Card, agencies may employ
 1399 local deauthorization methods to supplement certificate revocation and achieve a more rapid
 1400 local effect.
- 1401**Recommendation 5.5:** The CHUID may be collected at registration, but it should1402not be retained. A stored CHUID presents a risk, because it can be copied and used1403to gain access at access points that have not yet migrated away from use of the1404CHUID authentication mechanism. Data elements (e.g., the FASC-N and Global1405Unique Identifier (GUID)) may be extracted from the CHUID and retained, as may1406a hash of the CHUID. *NIST strongly recommends against the storage of complete*1407CHUIDs in relying systems.
- 1408Recommendation 5.6: PKI-AUTH and PKI-CAK authentication mechanisms1409should be implemented by a PACS reader capable of full certificate path validation,1410either online or using a caching status proxy. Agencies should consider using online1411status checks when the most up to date PIV Card status is necessary or if access is1412being granted to Exclusion areas. If a caching status proxy is used, the certificates1413should be captured when the PIV Card is registered to the PACS.

1414 **5.6 Credential Validation and Path Validation**

- 1415 *Credential validation* is the process of determining if a presented identity credential is valid, i.e.,
 1416 was legitimately issued and has not expired or been revoked.
- 1417 [FIPS201] requires that any credential used in an authentication mechanism be checked to ensure
- that it was legitimately issued. However, not all credentials on the PIV Card include an
- 1419 expiration date. So, when performing the BIO, BIO-A, OCC-AUTH or SYM-CAK
- 1420 authentication mechanism, an additional credential needs to be checked in order to verify that the
- 1421 PIV Card has not expired or been revoked. This additional credential may be the CHUID, the
- 1422 PIV Authentication certificate, or the Card Authentication certificate.
- 1423 The preferred option is to validate one of the authentication certificates. Section 5.5 of [FIPS201]
- 1424 states "The presence of a valid, unexpired, and unrevoked authentication certificate on a card is
- 1425 proof that the card was issued and is not revoked." The footnote in Section 6.2.2.1 of [FIPS201]
- 1426 further says, "The PIV Authentication certificate or Card Authentication certificate may be
- 1427 *leveraged to verify that the card is not expired.*" These statements imply that the validity of the
- 1428 PIV Card can be determined by performing path validation (see below) on the PIV
- 1429 Authentication certificate or Card Authentication certificate.
- 1430 Particularly in the case of the authentication certificates, online credential validation is extremely
- 1431 valuable to relying parties because it retrieves the most up-to-date credential status, that block
- 1432 access of fraudulent PIV Cards that have been lost or stolen. However, online, on-demand
- 1433 credential validation may not always be practical. Some reasons include: (i) a noticeable delay in
- response time and (ii) absence of network connectivity to the certification authority. In these
- 1435 circumstances, it may be possible for PIV Cards of interest to be registered with a caching status
- 1436 proxy. The caching status proxy polls the status of all registered cards periodically, and caches

the status responses from their issuer(s). Relying parties will see quick query-response servicefrom the caching status proxy. The cache status should be updated at least once every 24 hours.

- 1439**Recommendation 5.7:** Online credential validation should be implemented for all1440of the PIV authentication mechanisms whenever most up-to-date status is1441necessary.
- 1442**Recommendation 5.8:** Caching techniques should be used to implement credential1443validation to get improved performance or when online, on-demand credential1444validation is not possible. It is also recommended that the cached data be protected1445against tampering.
- 1446**Recommendation 5.9**: Credential status checks that indicate that the certificate has1447been revoked should always prevent a cardholder from access.
- 1448 Data objects read from the PIV Card by a reader must not be fully trusted as authentic (i.e.,
- 1449 produced by a PCI) and unmodified until their digital signatures are verified. Most data objects
- in a PIV Card Application have embedded digital signatures (i.e., all certificates, the CHUID,
- 1451 fingerprint templates, facial image, iris images, and security object). The authenticity of data
- 1452 objects that do not have embedded digital signatures (e.g., Printed Information Buffer) can be
- 1453 verified since hashes of these data objects are included in the Security Object.
- 1454 *Path validation* (or *trust path validation*) is the process of verifying the binding between the
- subject identifier and subject public key in a certificate, based on the public key of a trust anchor,
- through the validation of a chain of certificates that begins with a certificate issued by the trust
- anchor and ends with the target certificate. The public key of a trust anchor is implicitly trusted
- by the relying party (generally, this means it was installed into the relying system by means of a
- 1459 trusted process, such as a direct device-to-device copy). Full trust in a PIV authentication
- 1460 mechanism requires that path validation succeed for each PIV data object used by the 1461
- 1461 mechanism.¹⁵
- [FIPS201] requires that path validation be performed for all PIV authentication mechanisms,
 since these authentication mechanisms can be fully trusted only if path validation is performed.
- 1465 In the absence of path validation, an impostor could forge a fingerprint template and a CHUID
- 1465 object, for example, with signatures from a phony certification authority. BIO authentication
- 1466 would succeed with this counterfeit PIV Card, and the forgery would not be detected.
- would succeed with this counterfeit FTV Card, and the forgery would not be detected.
- 1467**Recommendation 5.10:** Credential validation must be performed on all signed1468data objects required by the authentication mechanism in use. Path validation of a1469certificate should employ either online or cached status checks depending on the1470authentication use case, the PACS environment and the performance requirements.
- 1471 Because path validation is a part of credential validation, both services can be

¹⁵ If a data object is not used in the authentication mechanism being performed, path validation need not be performed on the data object's digital signature for the authentication result to be fully trusted.

1472 economically implemented by a single PACS service component.

1473 **5.7** Lost PIV Card or Suspicion of Fraudulent Use

- 1474 If a lost PIV Card is found by a person other than the cardholder, or if a pattern of PIV Card
- 1475 activity raises suspicions of fraudulent use, the security office of the issuing agency, or of the
- 1476 cardholder's duty station, should be notified. The security office (issuing and local duty station)
- 1477 will determine if further investigation is warranted and if the PCI should be asked to revoke the
- 1478 PIV Card.

1480 6. PACS Use Cases

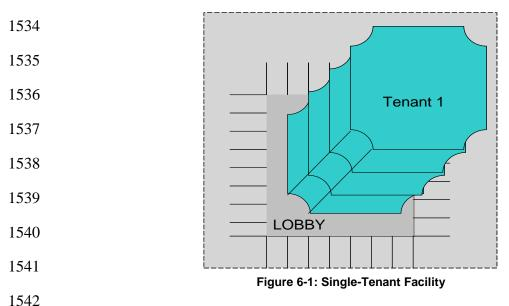
[HSPD-12] requires that PIV credentials include graduated criteria, from least secure to most
secure, for authentication to ensure flexibility in selecting the appropriate level of security for
each application. PIV credentials, as defined in [FIPS201], offer a range of security, which is
discussed in Section 5. This section provides recommendations for the appropriate use of
graduated security in PIV credentials for the PACS.

- 1486 PIV credentials can be used at federally-owned buildings or leased spaces, single or multi-tenant
- 1487 occupancy, commercial spaces shared with non-government tenants, and government-owned
- 1488 contractor-operated facilities. This includes existing and new construction or major
- 1489 modernizations, standalone facilities, and federal campuses. Thus, PIV credentials apply to
- 1490 facilities requiring varying levels of security with differing security requirements.
- 1491 To begin, the agency must know the security requirements for its facility. Since this is beyond
- the scope of this document, it is assumed that the agency has completed its facility security risk assessment. It is also assumed that the agency is using the FSL determination [ISC-RMP] to
- assessment. It is also assumed that the agency is using the FSL determination [ISC-RMP] to
 derive the security requirement for its facility. The FSL takes into account size and population,
- 1495 as well as several other factors that capture the value of the facility to the government and to
- 1496 potential adversaries. Other factors, including mission criticality, symbolism, and threat to tenant
- 1497 agency, are also considered. For the purposes of protecting assets and placement of proper
- security measures, size and population may not be as important as the mission criticality,
- symbolism, and threat to the tenant agency. Although there is no simple one-to-one mapping
- between FSL and the authentication mechanism(s), the FSL indicates the general risk to the facility. Based on the FSL, an agency should identify and categorize PACS perimeters as
- facility. Based on the FSL, an agency should identify and categorize PACS perimeters as
 protecting Controlled, Limited, or Exclusion areas. Appropriate security measures can then be
 implemented based on the areas identified for the facility in consultation with the real property
- authority and legal authority. This section provides example use cases of PIV authenticationmechanisms in the following facility environments:
- 1506 + Single-Tenant Facility—A facility that only includes a federal tenant, or multiple
- 1500
 1507
 1508
 1508
 1509
 1510
 Mixed Multi Tenent Facility A facility that includes tenents from multiple federal departments and agencies, but no non-federal tenants.
- + Mixed-Multi-Tenant Facility—A facility that includes tenants from multiple federal departments and agencies as well as one or more non-federal tenants.
- + Single-Tenant Campus—Federal facilities with two or more buildings surrounded
 (and thus defined) by a perimeter.
- Hulti-Tenant Campus—Two or more federal facilities located contiguous to one another and typically sharing some aspects of the environment, such as parking, courtyards, private vehicle access roads or gates, entrances to connected facilities, etc. May also be referred to as a "Federal center" or "Complex."

1519 6.1 Single-Tenant Facility

1520 In single-tenant facilities, a single tenant defines its own security requirements and controls its own security measures. Implementation of security measures is uniform. The facility may be an 1521 1522 owned or a leased space. If the space is leased, the tenant usually can impose security requirements based on its needs. This type of facility may range from FSL I to FSL V. Therefore, 1523 it may have LOW, MODERATE, or HIGH value assets to protect. Facilities evaluated at FSL I 1524 1525 or II may not implement PACS and may continue without PACS. Facilities evaluated at FSL III 1526 or above should implement PACS. These facilities may have general access areas where 1527 individual identification and authentication is not possible, or necessary. In this case, the agency should establish at least one perimeter beyond which individual authentication is required and 1528 1529 conducted with PACS. Figure 6-1 is an example of a single-tenant facility. The figure shows a 1530 building with multiple floors occupied by one tenant. The one security perimeter is the lobby 1531 where the cardholder authentication takes place. This one-perimeter facility should be designated 1532 as a Controlled, Limited, or Exclusion area and the appropriate authentication mechanisms

1533 should be selected from Figure 5-1.

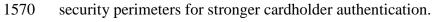


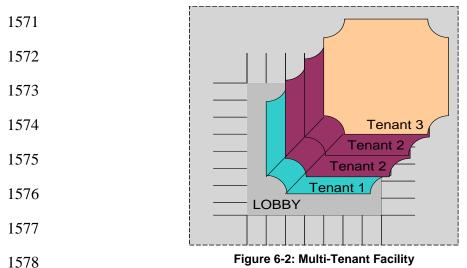
1543 6.2 Multi-Tenant Facility

1544 The challenge with a multi-tenant facility is to meet the security policies and requirements of the 1545 individual tenants in the facility. Some tenants may need higher security than others. The 1546 security policies may not be uniform and cannot be imposed upon others. In this situation, a 1547 collective (also known as the Building Security Committee) determination has to be made by the designated officials (representatives for each federal tenant), the owning or leasing department or 1548 1549 agency, and the security organization responsible for the facility to identify appropriate areas within the facility. In the end, the decision may be to implement the highest necessary security 1550 1551 for the entire facility or to apply the lowest security to the facility while affording individual 1552 agencies additional security at their interior perimeters.

1553 If the highest security is implemented for the entire facility, there is one security perimeter and 1554 the security posture is no different from a single-tenant facility. Otherwise, the multi-tenant

- 1555 facility may be viewed as an outer and inner perimeter where different security can be
- 1556 implemented. The outer perimeter is the most common security measure that all the tenants
- agreed to and the inner perimeter is an agency-specific security measure. For example, the
- 1558 facility may designate Controlled area at the outer perimeter but one of the tenant agencies may
- require Exclusion area protection. Access to the building may be generally satisfied with aControlled area authentication mechanism, but the individual agency should implement an
- 1560 Exclusion area authentication mechanism for access to its floor(s). In this example, the building
- 1562 is the outer perimeter while access to an individual floor is the inner perimeter.
- Since there are multiple tenants in the facility, it is strongly recommended that each individual tenant designate its own "Controlled, Limited, Exclusion" areas and employ appropriate
 [FIPS201] authentication mechanisms as in Figure 5-1. Since by definition the multi-tenant facility hosts Federal Government employees and contractors, the outer perimeter can be PIVenabled and individual agencies may piggyback on the authentication performed at the outer perimeter. Figure 6-2 is an example of a multi-tenant facility. The building lobby is the outer perimeter implementing PIV-enabled PACS, while the individual tenants implement additional





1579 6.3 Mixed-Multi-Tenant Facility

The mixed-multi-tenant facility use case is an example of a facility with a mix of PIV 1580 cardholders and non-PIV cardholders. Therefore, some tenants in this facility may not possess 1581 PIV Cards for authentication. It may be difficult if not impossible to develop one acceptable 1582 1583 security policy for all the tenants. The federal tenants in this facility should ensure they have 1584 leverage to implement necessary PIV authentication mechanisms for access to their space. The tenant agencies should designate their own "Controlled, Limited, Exclusion" areas and then 1585 evaluate if the facility's PACS will accommodate their security needs. Each Federal Government 1586 1587 tenant should ensure an appropriate PIV authentication mechanism from Table 5-1 or Table 5-2 is implemented for its designated areas. If the facility's PACS cannot accommodate agencies' 1588 security needs, the tenant agencies should establish their own PACS. This may be considered an 1589 1590 inner perimeter to the facility. In this case, the outer perimeter (i.e., access to the building) does not provide any authentication context. The individual agency should manage its own PACS 1591

- 1592 server and user access. In many cases, the tenant agency will not have the authority to implement
- security measures independently; however, relationships in place should be used to negotiate
- 1594 security measures.
- 1595 In the event that it is not possible to establish individual PACS and the facility is evaluated at
- 1596 FSL III or above, the tenant should consider the risk involved with inadequate security and make
- 1597 future plans to improve security posture in accordance with the PIMM model in <u>Section 7</u>.

1598 6.4 Single-Tenant Campus

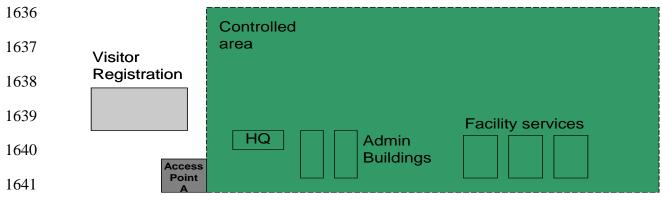
- As opposed to a single-tenant facility, a campus is a collection of buildings, labs, and parking spaces that are geographically co-located within a large perimeter. The large perimeter is typically a fenced compound with a gate through which federal employees, contractors, and
- 1602 visitors gain access. This type of a facility may be assessed at FSL III or above simply due to its
- 1603 population and size. All the areas within the campus may not have the same security
- 1604 requirements. Some spaces may be generally accessible to campus visitors, while some may be
- 1605 specialized spaces such as a high-security lab or a chemical storage area that require a higher
- 1606 level of security protection. In this scenario, one security measure for all spaces might be
- 1607 overbearing and hamper business processes. The campus environment can be further
- 1608 characterized as one big perimeter (outer perimeter) and multiple smaller (inner) perimeters.
- 1609 There are interdependencies between these perimeters that are further elaborated through the
- 1610 "Controlled, Limited, Exclusion" areas.
- 1611 In the campus environment, a cumulative effect of authentication is achieved as an individual
- 1612 traverses boundaries from Unrestricted to Controlled to Limited to Exclusion areas. In other
- 1613 words, authentication performed to gain access to a Controlled area should not be repeated to
- 1614 gain access to a Limited area. Instead, a complementary evidence of identity should be used to
- 1615 achieve multi-factor authentication of the individual who requests access to the Limited area.
- 1616 The same logic applies to the Exclusion area.
- 1617 Spaces within a campus may have varying degrees of security. The campus may be subdivided
- 1618 into "Controlled, Limited, Exclusion" areas. Moreover, a campus may have one or more areas
- 1619 that are subdivided. A single Controlled or Limited area may be divided into sub-areas for
- 1620 purposes of discretionary or Need-To-Know access control. As a matter of local policy, the use
- 1621 of single-factor authentication may be sufficient to access sub-areas within the same Controlled
- 1622 or Limited area.
- 1623 The following sections discuss the use of PIV authentication mechanisms in a campus
- 1624 environment with multiple perimeters. This document does not address non-PIV authentication1625 mechanisms.

16266.4.1FSL I or II Campus Facility

- 1627 <u>Figure 6-3</u> depicts a security posture of an FSL I or II campus facility. It includes one or more
- 1628 Controlled areas that are available to authorized personnel. Since an FSL I or II campus facility
- 1629 can be considered a low-risk area, a PACS may or may not be maintained to preclude
- 1630 unauthorized entries. When PACS is maintained, SOME confidence in the identity of the
- 1631 cardholder should be achieved. Implementation of PIV authentication mechanisms for
- 1632 Controlled areas would be an appropriate countermeasure for security at this facility. PKI-CAK,

1633 SYM-CAK, and BIO are the three recommended authentication mechanisms in this

1634 environment. Note that these authentication mechanisms validate "something you have" or1635 "something you are" (one-factor authentication).

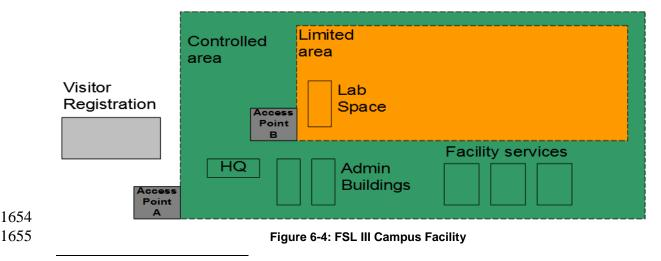


1642

Figure 6-3: FSL I or II Campus Facility

16436.4.2FSL III Campus Facility

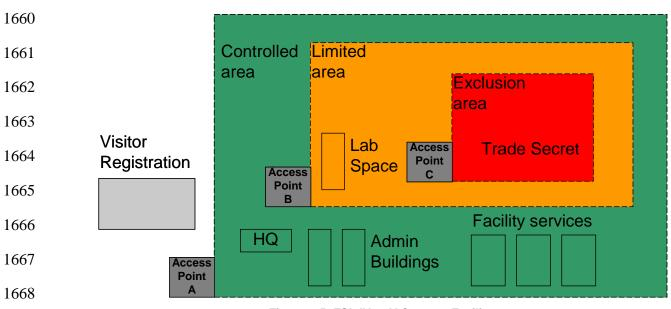
1644 Figure 6-4 depicts a security posture of an FSL III campus facility. It includes one or more 1645 Controlled areas as well as Limited areas that are restricted to specific groups of individuals. Since an FSL III campus facility can be considered a moderate-risk facility, a PACS should 1646 provide additional security to the more valuable assets. HIGH confidence in the identity of the 1647 cardholder should be achieved for access to the Limited area. Note that the entire facility does 1648 not need the highest level of security. Access to the Limited area should be complemented with 1649 1650 the authentication already completed at the Controlled area. Implementation of BIO(-A), PKI-AUTH or OCC-AUTH authentication mechanisms would be an appropriate countermeasure for 1651 the Limited area.¹⁶ Note that these authentication mechanisms validate "something you are" or 1652 "something you know" (another factor in authentication). 1653



¹⁶ Use of the BIO authentication mechanism for access to the Limited area would require the ability to use authentication in context where it is known that the cardholder needed to perform the PKI-CAK, SYM-CAK, BIO-A, PKI-AUTH, or OCC-AUTH authentication mechanism in order to access the Controlled area.

1656 6.4.3 **FSL IV or V Campus Facility**

1657 Figure 6-5 depicts a security posture of an FSL IV or V campus facility. It includes one or more 1658 Controlled areas, Limited areas, and Exclusion areas that are restricted to specific groups of 1659 individuals.



1669

Figure 6-5: FSL IV or V Campus Facility

1670 Although there is not a simple one-to-one mapping between FSLs and PACS authentication 1671 assurance levels at access control points, generally higher-risk areas will need stronger identity assurance. Since an FSL IV or V facility is considered a high-risk area, a PACS should achieve 1672

VERY HIGH confidence in the identity of the cardholder for access to the Exclusion areas. Note 1673

- 1674 that the entire facility does not need the highest level of confidence in the identity of the cardholder. For access to the Exclusion areas, three-factor authentication should be achieved.
- 1675 1676
- This can be accomplished in multiple ways, as shown in Figure 5-2.

1677 6.5 **Multi-Tenant Campus**

1678 The multi-tenant campus environment is similar to the single-tenant campus except that 1679 individual tenants will have their own security policies and the enforcement may be different. A 1680 tenant may benefit from the authentication mechanism(s) implemented at the outer perimeter;

- 1681 however, agencies may implement their own PACS within their space. In this case, if an agency
- 1682 were to benefit from other agencies' PACS, its PACS should have communication links with
- 1683 other PACS on the campus.
- 1684 Once again, each individual tenant within a campus should designate its own Controlled, Limited
- and Exclusion areas and identify appropriate PIV authentication mechanism(s) required for 1685
- 1686 access to its space (see Figure 5-1). The tenants can then determine if they can simply use the
- campus PACS application, if they should add security by implementing an additional PIV 1687
- 1688 authentication mechanism, or if they should implement a stand-alone PACS. Each individual
- 1689 tenant should ensure that appropriate PIV authentication mechanism(s) from Figure 5-1 are
- 1690 implemented for its designated areas.

1691 6.6 Role-Based Access Control

1692 Authorization of identities enrolled in a PACS is viewed as separate from cardholder

1693 authentication. PACS may grant access only to cardholders who were enrolled and authorized in

the PACS server prior to presenting their credentials for authentication, or they may make on-1694

the-fly¹⁷ access control decisions by evaluating the information on presented PIV Cards against a 1695

- 1696 set of access control rules. Because PIV Cards contain only a few mandatory subject attributes
- 1697 (just the Agency Code, Employee Affiliation, and Investigation Status Indicator) that may be used for role-based access control, role or group permissions will usually be derived from off-
- 1698
- 1699 card information.
- 1700 **Recommendation 6.1:** Because having on-card role and permission information would raise difficult challenges concerning update and revocation, PACS 1701 1702 permissions should generally be stored in a PACS facilities-based component, such 1703 as a panel or controller database.

1704 6.7 Temporary Badges

1705 [HSPD-12] mandated a common identification and verification standard for federal employees

1706 and contractors for physical access to federally controlled facilities and logical access to

1707 federally controlled information systems. OMB Memorandum M-05-24 [M-05-24] clarifies the

1708 eligibility requirements for a PIV Card. Temporary employees and contractors are those

1709 individuals employed 6 month or less. These individuals are not required to receive a PIV Card

1710 and agencies are permitted to issue non-PIV Cards to these individuals. In addition, PIV

cardholders who have forgotten their cards may be issued a non-PIV Card on a temporary basis. 1711

1712 Temporary badges will thus be necessary (although in smaller numbers than before) for the

1713 indefinite future.

1714 An agency or facility should consider the relationship of temporary badges to PIV Cards and

1715 their PACS system(s) when selecting temporary badge products. Factors to consider during the 1716 procurement process include:

1717 + The [M-05-24] requirement that temporary badges be visually and electronically distinguishable from PIV Cards. 1718 1719 + Capabilities and costs of enrollment stations, which will likely be local to the facility 1720 for best turnaround time. + The interoperability of temporary badges with PIV readers and authentication 1721 1722 mechanisms (especially PKI-CAK for physical access). The assignment of unique identifiers (FASC-N or UUID) to temporary badges, to 1723 + 1724 foster interoperability with PIV readers. 1725 + The suitability of contactless-only temporary badges for physical access.

¹⁷ Although making on-the-fly access control decisions is acceptable, it should be noted that this could introduce considerable delay in the end-user authorization process; and is therefore not recommended.

- 1726 + The performance, cost, and security tradeoffs between disposable and reusable temporary badges.
- 1728 Many approaches to temporary badges are possible. However, a smart-card based solution that
- leverages current infrastructure and interoperates with federal PIV Card readers and theirapplications is recommended.

1731 6.8 Disaster Response and Recovery Incidents

1732 In addition to the use of a PIV credential for cardholder authentication during routine everyday

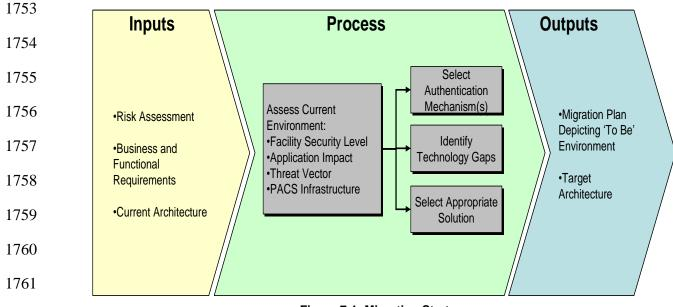
- use, the PIV credentials may also be used for access to federal facilities and federally controlled
- areas internal to disaster response and recovery incident scenes. Federal agencies should consider
- access for personnel from agencies with responsibilities under the National Response
- 1736 Framework, National Incident Management System, National Infrastructure Protection Plan, and
- the National Continuity Policy Implementation Plan when identifying and categorizing PACS
- 1738 perimeters as protecting Controlled, Limited, and Exclusion areas. Subsequently, agencies
- should apply appropriate (in accordance with <u>Table 5-3</u>) PIV authentication mechanisms to the
- areas to ensure that incident management personnel, emergency response providers, and other
- 1741 personnel (including temporary personnel) and resources likely needed to respond to a natural
- disaster, act of terrorism, or other manmade disaster can be electronically authenticated in order
- to attain movement internal to federally controlled facilities and areas within the incident scene.

1744 7. Migration Strategy

Earlier sections provide the tools agencies will need to prepare a migration plan for PIV-enabling
their PACS environment. This section discusses how these tools may be used to aid agencies
with developing a migration plan.

1748 **7.1 Project Planning**

- 1749 Planning for a migration to PIV-enabled PACS should be viewed as an opportunity to modernize
- a legacy PACS. Given the threat environment, as described in <u>Section 2</u>, migrating to PIV-
- 1751 enabled PACS enhances security, fosters trust among agencies, and creates cost efficiencies.
- 1752 This section provides a strategy for developing migration plans, as shown in Figure 7-1.



1762

Figure 7-1: Migration Strategy

Planning should be risk-based. Not all access points will require the same level of authentication
assurance. Therefore, it is important to start with the risk assessment, which distills into PACS
requirements. A migration plan can then be developed to help the agency transition to the desired
PIV-enabled PACS environment.

1767 **7.2 Risk Assessment**

- 1768 Risk assessments provide a method of prioritizing the criticality of assets (or the impact of the
- loss of assets), threats, and countermeasure strategies. A structured process allows for the
- 1770 documentation of risks by subject matter experts based on their judgments and assumptions. The
- 1771 final product is a broad set of priorities, both physical and cyber, that contribute to the protection
- 1772 of the critical systems or functions.
- 1773 The input to this assessment is the understanding of risks in the current environment.
- 1774 Specifically, knowledge of existing vulnerabilities and the impact of attacks should be attained.
- 1775 Section 2 provides attack vectors that must be well understood and acted upon. The goal should

be to embed the countermeasures against the identified threats in migration to PIV-enabled

1777 PACS. [HSPD-12] requires the standard to provide graduated levels of security in PIV

1778 credentials. Note that the combination of one or more authentication mechanisms must be

employed to mitigate the counterfeiting, skimming, sniffing, social engineering, and cloningthreats.

1781 **7.3** Business and Functional Requirements

1782 Each agency has a unique operational environment. Agencies vary in size, organizational

- structure, and geographic topography. Moreover, their PACS requirements are driven by their
- mission and by risk and vulnerability assessment. These factors resulted in pre-HSPD-12 PACS
- environments that were site-specific and hardly interoperable with other agency
- 1786 implementations. [HSPD-12] added two requirements to these implementations, namely
- enhanced security and government-wide use of common identification. In other words, an
- identity credential issued by agency A must be usable by agency B. Note that [HSPD-12] leaves the outhorization decision to individual econorise. Section 4 provides observatoristics of a PIV
- 1789 the authorization decision to individual agencies. Section 4 provides characteristics of a PIV-
- enabled PACS system that substantiates the goals of [HSPD-12]. Agencies are encouraged to use
- these characteristics to determine business and functional requirements applicable to their
- 1792 environment.

1793 **7.4 Develop Migration Plan**

1794 Developing a migration plan requires a vision for PIV-enabled PACS operations. Specifically, a 1795 new business process needs to be charted by those with legacy PACS to address the use of PIV

credentials. This business process will be dependent on the flexibility available in changing the current environment. Some agencies may be renting spaces where access control is managed by

someone else. In the end, however, an agency should have a plan to use the PIV Card.

1799 The OMB Circular Number A-11, Part 7, Section 300: *Planning, Budgeting, Acquisitions, and*

1800 Management of Capital Assets establishes policy for the planning, budgeting, acquisition, and

- 1801 management of federal capital assets, and provides introduction on budget justification and
- 1802 reporting requirements for major IT investments for federal agencies. OMB Circular A-11 spells
- 1803 out the requirements for supporting several legislative directives including, but not limited to, the
- 1804 Clinger-Cohen Act of 1996, which requires agencies to use a disciplined capital planning and 1805 investment control process to acquire, use, maintain and dispose of information technology. In
- 1806 particular, the Clinger-Cohen Act specifically instructs the head of each executive agency to
- 1807 establish effective and efficient capital planning processes for selecting, managing, and
- 1808 evaluating the results of all of its major investments in information systems.
- 1809 In migration planning, agencies should first determine the level of identity assurance required to
- 1810 gain access to their resources. Guidelines on determining the level of identity assurance and
- 1811 selecting a corresponding authentication mechanism are provided in <u>Section 5</u> of this document.
- 1812 Once authentication mechanisms are selected, agencies will need to identify technology gaps in
- 1813 the existing system. The gaps may be in the existing readers, control panels, or PACS servers.
- 1814 <u>Section 6</u> discusses prominent scenarios and provides recommendations on filling technology
- 1815 gaps.
- 1816 It is recommended that agencies plan to ultimately reach the highest level of authentication

assurance that displays all the qualities identified in <u>Section 4.2</u>. For this, guidance is provided in
 the following section to enable agencies to progress in stages.

1819 **7.5 Migration Strategy & Tactics**

- 1820 Continuity of operations planning is essential to the success of a migration from legacy PACS to
- 1821 PIV-enabled PACS. Planning lays the strategic framework that makes tactical, moment-to 1822 moment change management possible without catastrophic disruptions. This section suggests
- 1823 sample strategies that can help the tactics succeed.
- 1824 1. Encourage the project staff to train themselves. In parallel with project planning, 1825 create opportunities for the project staff to learn by doing on a small scale. 1826 2. Budget the project carefully. The total cost of ownership of a complete PIV-enabled PACS system may be less than that of an upgraded system. 1827 1828 3. In order for any PIV implementation to be successful, cross-departmental 1829 collaboration is imperative. The needs of operational units left out of the process may not be fully understood. 1830 1831 4. Look for project synergies. For example, PACS modernization may contribute to 1832 facility monitoring, and emergency access policies for First Responders may trigger 1833 reevaluation of PACS role models and authentication methods. 5. Develop a relationship with a senior partner. A "senior partner" should be farther 1834 1835 along in implementation, or have deeper expertise, than your organization. 6. Consider acquiring access system components that are software and hardware 1836 1837 upgradeable to meet anticipated future requirements. For example, an agency may not 1838 see the need for contact interfaces at this time; however, it should look to purchase 1839 products that either have a dual-interface (contact and contactless capability) or plugin for contact card readers. The agency may have a choice to add contact readers 1840 1841 without replacing the reader infrastructure. 1842 7. Use the extra bandwidth to support remote monitoring and diagnosis, off-loading of 1843 service elements, credential validation, cryptographic key management, and so on. 1844 8. Initially, buy multifunction readers that read both legacy and PIV Cards and can perform all PIV electronic use cases-they can be used anywhere. Care should be 1845 taken to avoid identifier collisions between two technologies. The agency should 1846 1847 design to the highest authentication assurance level that it thinks it may require in the future. 1848 9. Keep performance in mind. Deploy systems integrators that are certified¹⁸ and aim to 1849 1850 improve transaction performance.

¹⁸ More information about GSA-certified HSPD-12 service providers can be found at <u>http://www.idmanagement.gov/qualified-hspd-12-service-providers</u>.

- 185110. As experience and the number of deployed readers grow, select more restricted and
cost-effective readers implementing just the required authentication mechanisms.
- 1853 11. Avoid long-term, side-by-side operation of legacy and PIV technologies.

1854 **7.6 PIV Implementation Maturity Model (PIMM)**

1855 In a document focused on the integration of PIV authentication mechanisms with PACS systems,

1856 it is impossible to provide detailed recommendations on project planning for PACS

1857 modifications or upgrades. The planning space is simply too large, due to the variations in local

1858 requirements, the asset inventory and impact assessment, project size, the installed base of

- 1859 electronic PACS systems, requirements for integration with other facilities' infrastructure1860 subsystems, etc.
- Instead, we recommend in this section a PIMM that can be used to measure the progress of a
 facility or an agency towards a complete PIV implementation. The PIMM should be applied only
 to facilities that have established a requirement for an electronic PACS.

1864 The PIMM is organized around the assumption of three enclosing perimeters: the Controlled

1865 area, the Limited area, and the Exclusion area, shown in Figure 5-1. In a general sense,

1866 Controlled, Limited and Exclusion areas may be considered as the security perimeters consistent 1867 with protection of low, moderate, and high impact assets, respectively. The following PIMM

1868 maturity levels begin by achieving some capability and experience with PIV-based PACS:

- Maturity Level 1—Ad Hoc PIV Verification. A site has the ability to authenticate PIV
 Cards by performing required authentication mechanisms on an ad hoc, on-demand
 basis. For example, card and cardholder authentication is achieved with a handheld
 device or a specific personal computer, for special or occasional uses.
- Maturity Level 2—Systematic PIV Verification to Controlled Area. At the outer
 perimeter of the site (Controlled area), PIV Cards are accepted as proof of identity,
 possibly in addition to currently deployed non-PIV PACS cards. A visitor registration
 procedure exists to accept PIV Cards and if necessary convert PIV authentication to a
 currently deployed non-PIV PACS card.
- 3. Maturity Level 3—Access to Exclusion Areas by PIV or Exception Only. Access to 1878 1879 Exclusion areas (the most sensitive areas) is permitted by PIV authentication or 1880 "exception" only. Here, exceptions are the exceptions to PIV issuance (e.g., less than six months association). However, all access to exclusion areas is also subject to 1881 authorization, and authorization would typically only be granted to PIV cardholders. 1882 1883 The exception case might be applied to exclusion areas for very important person (VIP) visitors, for example. At Level 3, currently deployed non-PIV PACS cards are 1884 not acceptable for authentication to Exclusion areas. 1885
- Maturity Level 4—Access to Exclusion and Limited Areas by PIV or Exception Only.
 Access to Limited areas (generally, those permitting clearance level- or role-based authorization) is permitted by PIV authentication or exception only. At Level 4, currently deployed non-PIV PACS cards are not acceptable for authentication to

- Exclusion or Limited areas. BIO, BIO-A, OCC-AUTH and PKI-AUTH are acceptable 1890 1891 authentication mechanisms in Limited Areas for authorized PIV cardholders.
- 1892 5. Maturity Level 5—Access to Exclusion, Limited, or Controlled Areas by PIV or 1893 Exception Only. Access to Controlled areas (showing evidence of organizational 1894 affiliation, or registration for a visitor, with or without escort) is permitted by PIV 1895 authentication or exception only. At Level 5, currently deployed non-PIV PACS cards 1896 are not acceptable for authentication to any areas. That is, only the PIV Card is an 1897 acceptable credential for federal employees and contractors.
- 1898 The first two recommended maturity levels achieve some capability and experience with PIV 1899 authentication mechanisms. This capability may exist in parallel with deployed PACS, and after Level 2, the facility has achieved a capability to accept PIV Cards from visitors for access to 1900 1901 Controlled areas. The next three maturity levels displace deployed PACS to Exclusion, Limited, 1902 and Controlled areas, beginning with the highest-impact areas (with, presumably, the smallest 1903 number of access control points and authorized subjects) and moving to the Controlled area (with 1904 the largest number of access control points and authorized subjects). At Level 5, the entire
- 1905 facility has been converted to PIV authentication mechanisms at all access points, and/or all
- subjects, where it is required and appropriate.¹⁹ 1906
- 1907 Maturity levels are progressive: for example, achieving Level 2 requires satisfying all of the 1908 requirements of Level 1 in addition to the requirements of Level 2. Maturity levels can be
- 1909 applied to individual facilities, or by extension to multiple facilities within a bureau or agency.
- 1910 When applied to multiple facilities, a maturity level is achieved when each of the facilities in the
- 1911 group has achieved the maturity level individually.

1912 7.7 PIV-in-PACS Best Practices

- 1913 [HSPD-12] mandates the establishment of government-wide identity credentials and the use of
- 1914 these credentials in gaining physical access to federally controlled facilities. This implies that a
- 1915 PACS application installed at these facilities should interoperate with the credential standardized
- 1916 by [FIPS201], the PIV Card, issued by any government agency. The PIV Card interface and data
- 1917 model requirements are fully specified through [FIPS201] and companion documents. For the 1918 PACS application (or PIV-enabled PACS application), the following best practices are
- 1919 recommended.
- + PACS application providers to employ products that are approved through the [FIPS 1920 201 EP] for relevant product categories. 1921
- 1922 + For each access transaction, once the applicable authentication mechanisms are 1923 satisfied, all PACS access decisions are based on the utilization of an acceptable PIV 1924 identifier (see Section 5.4).

¹⁹ Note that some use of methods other than [FIPS201] authentication mechanisms will continue because not everyone is eligible or required to have a PIV Card.

| 1925 1926 | + | The PACS application that uses PKI-AUTH or PKI-CAK authentication mechanisms should support all of the asymmetric algorithms specified in Table 3-1 of [SP800-78]. |
|------------------------------|---|---|
| 1927 1928 1929 | + | Each facility should be mapped to the "Controlled, Limited, Exclusion" model and an assignment of PIV authentication mechanisms to all access control points in accordance with <u>Section 5.1</u> . |
| 1930 1931 1932 1933 | + | Signature verification and path validation is performed on all signed data objects for the PIV authentication mechanisms used. Failure of signature verification or path validation results in a failed authentication attempt that does not admit a cardholder for access. |
| 1934 1935 1936 1937 | + | Credential validation is implemented for all authentication mechanisms and failure of the validation results in a failed authentication attempt that does not admit a cardholder for access. Caching of validation results (with periodic recheck) is preferred in certain circumstances (see <u>Section 5.6</u>). |
| 1938 1939 1940 1941 | + | The CHUID authentication mechanism should be implemented only when combined with the VIS authentication mechanism, and only as part of a strategy to migrate to a stronger authentication mechanism, such as PKI-CAK (see Section 2.9 and Section $5.3.1$). |
| 1942 1943 | + | Newly purchased systems must support other authentication mechanisms besides the CHUID mechanism (e.g., PKI-CAK). |
| 1944 | + | All PACS applications should operate at PIMM Level 5. |
| 1945 | | |

1946 Appendix A—Improving Authentication Transaction Times

| 1947 1948 1949 1950 1951 1952 1953 1954 1955 | The deprecation of the CHUID authentication mechanism marks the end for authentication based on reading a static identifier. With the deprecation of the CHUID authentication, however, PACS systems lose a mechanism that is by nature fast. The PKI-CAK authentication mechanism, which, as described in <u>Section 5.3.1</u> , is the most logical replacement for the CHUID authentication mechanism, is computationally expensive. To approach transaction times closer to the CHUID authentication mechanism, optimizations are needed within the PIV Cards as well as with the readers and associated infrastructure. Transaction times for other authentication mechanisms are also important, and many of the recommendations in this section apply to other PIV authentication mechanisms as well. |
|--|--|
| 1956 | The steps of the PKI-CAK authentication mechanism can be described as follows: |
| 1957 1958 | • The reader obtains information from the PIV Card that allows it to determine an identifier for the card and to determine the card's Card Authentication certificate. |
| 1959 1960 | • The reader sends a challenge string to the PIV Card and requests an asymmetric operation in response. |
| 1961 1962 | • The card responds to the previously issued challenge by signing it using the Card Authentication private key. |
| 1963 1964 | • The relying system (reader or controller) uses the public key from the Card Authentication certificate to verify the response from the card. |
| 1965 | • The relying system verifies that the Card Authentication certificate is valid. |
| 1966 | • The relying system uses the identifier from the card to make an access control decision. |
| 1967 | Each of the steps above presents an opportunity for optimization. |
| 1968 1969 1970 1971 1972 1973 1974 1975 | As a starting point, PCIs should consider performance when purchasing card stock, as the card is involved in four of the six steps above. When the PKI-CAK authentication mechanism is performed the PIV Card needs to perform a power-up self-test, perform a private key signature operation using the Card Authentication private key, and transmit data to the reader, so the performance of all of these steps is relevant to the overall performance of the card. [SP800-78] allows the Card Authentication key to be either a 2048-bit RSA key or an elliptic curve cryptography (ECC) P-256 key, and many cards support both cryptographic algorithms. When a card supports both algorithms, the performance of both algorithms should be considered. |
| 1976 1977 1978 | Recommendation A.1 : Since ECC private key operations are generally faster than RSA private key operations, PCIs should consider issuing PIV Cards with ECC Card Authentication keys rather than RSA. |
| 1979 | The performance of the PIV Card is partially dependent upon the reader. The PKI-CAK |

authentication mechanism is usually performed over the contactless interface, with the PIV Card

- being powered by the reader's magnetic field, and cards will operate more slowly when they are
- underpowered. Improper installation of the reader may lead to the card being underpowered, and
- 1983 it may also create interference that makes communication between the card and the reader
- 1984 unreliable, which would also lead to increased transaction times.
- 1985**Recommendation A.2**: Make use of Qualified HSPD-12 Service Providers²⁰ to1986ensure that PACS components are properly installed and that readers are property1987tested and tuned to provide optimal performance.
- 1988 In order to maximize performance, the PIV Card needs to be held correctly within the reader's
- 1989 magnetic field. So, departments and agencies should provide information to their cardholders on
- 1990 the proper way to present their cards to the readers. Placing an image on the reader depicting the 1991 proper orientation of the card may also be helpful.
- 1992 Preregistration of PIV Cards can help to speed up many of the steps in the PKI-CAK
- 1993 authentication mechanism. If the card's Card Authentication certificate was obtained during the
- 1994 preregistration process then it doesn't need to be read from the card at the time of
- authentication.²¹ Instead, the reader can obtain an identifier from the card (e.g., by reading the
- 1996 initial portion of the CHUID and extracting the FASC-N, GUID, or Cardholder UUID) and can
- 1997 then use the identifier to look up the certificate in the local cache. In addition, status information
- 1998 for the Card Authentication certificate may be obtained from a caching status proxy rather than
- 1999 performing certificate validation at the time of authentication.²²
- 2000 In many PACS systems, data is transferred from the reader to the controller using the Wiegand 2001 protocol, which is very slow and only allows for one-way communication. Replacing the cabling 2002 between the reader and the controller to support fast two-way communication will provide several benefits: it will speed up the transfer of the card's identifier from the reader to the 2003 2004 controller; it will enable the caching of the Card Authentication certificate at the controller; and 2005 it will allow the reader to offload more of the processing to the controller. Given that card 2006 readers tend to have very little processing power, it may be more efficient, if fast two-way 2007 communication is available, for the reader to send the results of the challenge to the controller rather than performing the signature verification itself. 2008
- Recommendation A.3: Consider the benefits of upgrading the communications
 infrastructure between readers and controllers and then using the improved
 communication to move processing steps to the component that can perform the step
 most efficiently.
 - ²⁰ Information about Qualified HSPD-12 Service Providers can be found at <u>http://www.idmanagement.gov/qualified-hspd-12-service-providers</u>.

²¹ The PACS should be prepared to handle cases in which the Card Authentication certificate on the card was replaced (due to rekey) after the card was preregistered.

²² Agencies should consider using online status checks when the most up to date PIV Card status is necessary.

2013 Appendix B—Recommendations

2014 Section 1.2

| 2015 | Recommendation 1.1: This document recommends a risk-based approach for |
|------|---|
| 2016 | selecting appropriate PIV authentication mechanisms to manage physical access to |
| 2017 | Federal Government facilities and assets. Agencies should seek recommendations |
| 2018 | on PACS architectures, authorization, and facility protection from other sources. |

2019 Section 2.9

2020 **Recommendation 2.1:** [Section 2] emphasizes the technical risks associated with 2021 the legacy CHUID authentication mechanism. If the CHUID authentication mechanism is used without restriction, operational risk increases as the value of 2022 targets and the availability of cloning and counterfeiting tools increase. [FIPS201] 2023 2024 deprecates the use of the CHUID authentication mechanism since it provides 'LITTLE or NO' confidence in the identity of the cardholder, and so relying 2025 systems should phase out use of this authentication mechanism as soon as possible. 2026 2027 NIST recommends transitioning away from the CHUID authentication mechanism 2028 using the strategy described in Section 5.3.1.

2029 Section 4.1

2030**Recommendation 4.1:** To obtain the full benefit of PIV interoperability, PIV2031project managers should ensure that relying systems have the capability to use all2032cryptographic algorithms that apply to the authentication mechanism(s) performed.2033Departments and agencies are required to procure and deploy [HSPD-12] products2034from the [FIPS 201 EP] Approved Products List where applicable,²³ and can use2035the PIMM presented in Section 7 to measure progress toward the goal of2036interoperability.

2037 Section 4.2

2038**Recommendation 4.2:** Once all appropriate authentication mechanisms are2039satisfied, access control decisions are made by comparing the selected PIV2040identifier (see Section 5.4) against the ACL entries.

2041**Recommendation 4.3:** As agencies develop risk-based implementation plans, they2042will create and evolve plans for PIV Card issuance and application integration.2043They might consider which of the nine qualities are most relevant to agency goals2044and priorities, and derive further project objectives, metrics, and milestones from

²³ The Evaluation Program directly supports the acquisition process for implementing HSPD-12. OMB Memorandum [M-06-18] directs that agencies must acquire products and services that are approved as compliant with Federal policy, standards and supporting technical specifications in order to ensure government-wide interoperability.

2045those qualities. They should also consider the relation of [HSPD-12] to [FISMA]2046requirements, and examine the potential for cost tradeoffs where PIV can replace2047more expensive authentication methods.

2048 Section 4.3

2049**Recommendation 4.4:** Operational metrics should be designed to measure actual2050benefits over the operational lifetime of the PIV System. They may be derived by2051formulating each of the expected benefits above as a service quality metric, e.g., for2052"integrated system," service quality could be defined as the percentage of PACS2053registrations that are performed automatically by provisioning from the PIV2054issuance system.

2055 Section 4.4

2056**Recommendation 4.5**: Maximum benefit will be obtained from the PIV System2057when it is adequately supported by infrastructure. Infrastructure upgrades may be2058justified, especially to improve communication between PACS system elements2059(e.g., support two-way communication).

2060 Section 5.1.2

- 2061**Recommendation 5.1:** Agencies currently implementing the CHUID2062authentication mechanism are highly encouraged to transition to another PIV2063authentication mechanism as soon as possible (see Section 5.3.1 for a suggested2064migration strategy).
- 2065 Section 5.1.3
- 2066**Recommendation 5.2**: NIST recommends that agencies transition to use of the2067PKI-CAK authentication mechanism at access points that only require single-factor2068authentication. (See Section 5.3.1 for a suggested transition strategy).

2069 Section 5.1.5

2070**Recommendation 5.3:** Biometric readers, especially those used at access points to2071Limited and Exclusion areas, should have a proven capability to accept live fingers2072and reject artificial fingers. Biometric readers, especially unattended readers in an2073Unrestricted area, should be physically hardened to protect against direct electrical2074compromise.

2075 Section 5.3

2076Recommendation 5.4: Authentication assurance will be increased if a PACS uses2077relevant information from previous access control decisions ("context") when2078making a new access control decision. For example, if a cardholder attempts to pass2079from a Controlled to a Limited area, the PACS could require that the cardholder2080was recently allowed access to the Controlled area. Historically, rigorous

- implementation of this concept required person-traps and exit tracking, but partial
 implementations have significant value, and could be strengthened by new
 technology and systems integration.
- 2084 Section 5.5

2085Recommendation 5.5: The CHUID may be collected at registration, but it should2086not be retained. A stored CHUID presents a risk, because it can be copied and used2087to gain access at access points that have not yet migrated away from use of the2088CHUID authentication mechanism. Data elements (e.g., the FASC-N and Global2089Unique Identifier (GUID)) may be extracted from the CHUID and retained, as may2090a hash of the CHUID. NIST strongly recommends against the storage of complete2091CHUIDs in relying systems.

- 2092**Recommendation 5.6:** PKI-AUTH and PKI-CAK authentication mechanisms2093should be implemented by a PACS reader capable of full certificate path validation,2094either online or using a caching status proxy. Agencies should consider using2095online status checks when the most up to date PIV Card status is necessary or if2096access is being granted to Exclusion areas. If a caching status proxy is used, the2097certificates should be captured when the PIV Card is registered to the PACS.
- 2098 Section 5.6
- 2099**Recommendation 5.7:** Online credential validation should be implemented for all2100of the PIV authentication mechanisms whenever most up-to-date status is2101necessary.
- 2102**Recommendation 5.8:** Caching techniques should be used to implement2103credential validation to get improved performance or when online, on-demand2104credential validation is not possible. It is also recommended that the cached data be2105protected against tampering.
- 2106**Recommendation 5.9**: Credential status checks that indicate that the certificate2107has been revoked should always prevent a cardholder from access.
- 2108**Recommendation 5.10:** Credential validation must be performed on all signed2109data objects required by the authentication mechanism in use. Path validation of a2110certificate should employ either online or cached status checks depending on the2111authentication use case, the PACS environment and the performance requirements.2112Because path validation is a part of credential validation, both services can be2113economically implemented by a single PACS service component.
- 2114 Section 6.6
- 2115**Recommendation 6.1:** Because having on-card role and permission information2116would raise difficult challenges concerning update and revocation, PACS2117permissions should generally be stored in a PACS facilities-based component, such2118as a panel or controller database.

2119 Appendix A

- 2120**Recommendation A.1**: Since ECC private key operations are generally faster than2121RSA private key operations, PCIs should consider issuing PIV Cards with ECC2122Card Authentication keys rather than RSA.
- 2123**Recommendation A.2**: Make use of Qualified HSPD-12 Service Providers24 to2124ensure that PACS components are properly installed and that readers are property2125tested and tuned to provide optimal performance.
- 2126**Recommendation A.3**: Consider the benefits of upgrading the communications2127infrastructure between readers and controllers and then using the improved2128communication to move processing steps to the component that can perform the step2129most efficiently.

²⁴ Information about Qualified HSPD-12 Service Providers can be found at <u>http://www.idmanagement.gov/qualified-hspd-12-service-providers</u>.

2131 Appendix C—FASC-N Uniqueness

2132 Access control decisions can be made by comparing PIV identifiers (see <u>Section 5.4</u>) against the

ACL entries. While any of the PIV identifiers may be used in making access control decisions,

within the limitations described in <u>Section 5.4</u>, this appendix discusses the use of the FASC-N, or

2135 portions of the FASC-N, for making access control decisions.

2136 Three components of the FASC-N, the Agency Code, System Code, and Credential Number,

2137 constitute the FASC-N Identifier. An individual's FASC-N Identifier is unique among all

cardholders when the complete three-element subset of the FASC-N is used for comparison.
There will be no collisions since all the cardholders have been assigned unique numbers. An

ACL pattern may match the entire FASC-N, just the Agency Code, or the Agency Code and

2140 ACL pattern may match the entire PASC-N, just the Agency Code, of the Agency Code and 2141 System Code (e.g., all PIV Cards issued to one agency, or to one site in one agency) without

2141 system code (e.g., an 11V Cards issued to one agency, or to one site in one agency) without 2142 introducing dangerous collisions or ambiguities across agencies. The values of additional FASC-

2143 N fields may be included in the identifiers that are compared against the ACL entries.

- 2144 This restricts the access control comparison to one of three cases when using the FASC-N:
- 1. the Agency Code alone (i.e., all PIV Cards with the same Agency Code are accepted);

21483. the Agency Code, System Code, and Credential Number (i.e., a uniquely identified2149PIV Card).

Any of these cases may also include comparison of additional FASC-N values such as the Credential Series, Individual Credential Issue, Organizational Identifier, or Person Identifier.²⁵

2152 The FASC-N data fields are defined as fixed length values of Binary Coded Decimal digits. The

2153 complete subset of three data fields is 14 decimal digits in length, as stored on the PIV Card.

- 2154 Other representations of the FASC-N Identifier, for example a binary representation, may be
- used off card, provided that they are isomorphic with respect to pattern matching. The following
- 2156 examples demonstrate the possible uses of FASC-N in a PIV-enabled PACS application.

2157 C.1 Full FASC-N Comparison

- 2158 The following table shows a successful match against an ACL pattern consisting of a full FASC-
- 2159 N comparison. These examples show an organization-specific access control policy that includes 2160 the comparison of all EASC-N fields
- the comparison of all FASC-N fields.

<sup>2146
2.</sup> the Agency Code and System Code only (i.e., all PIV Card with the same Agency Code and System Code are accepted); or

²⁵ [SP800-73] allows issuers to populate the FASC-N's Credential Series, Individual Credential Issue, Organizational Identifier, and Person Identifier fields with all zeros, so these fields may not always provide useful information for comparison.

| FIELD NAME | PIV Card FASC-N | ACL FASC-N Pattern |
|---|-----------------|--------------------|
| Agency Code | 3728 | 3728 |
| System Code | 8377 | 8377 |
| Credential Number | 123456 | 123456 |
| Credential Series | 1 | 1 |
| Individual Credential Issue | 1 | 1 |
| Person Identifier | 1234567890 | 1234567890 |
| Organizational Category | 1 | 1 |
| Organizational Identifier | 0010 | 0010 |
| Person/Organization Association Category | 1 | 1 |

2161

2162 The following table shows an unsuccessful match against an ACL pattern consisting of full

2163 FASC-N comparison.

| FIELD NAME | PIV Card FASC-N | ACL FASC-N Pattern |
|---|-----------------|--------------------|
| Agency Code | 3728 | 3728 |
| System Code | 8377 | 8377 |
| Credential Number | 123456 | 234567 |
| Credential Series | 1 | 1 |
| Individual Credential Issue | 1 | 1 |
| Person Identifier | 1234567890 | 1234567890 |
| Organizational Category | 1 | 1 |
| Organizational Identifier | 0010 | 0010 |
| Person/Organization Association Category | 1 | 1 |

2165 C.2 FASC-N Identifier Comparison

- 2166 The following table shows a successful match against an ACL pattern consisting of one specific
- 2167 FASC-N Identifier.

| FIELD NAME | PIV Card FASC-N | ACL FASC-N Pattern |
|-------------------|-----------------|--------------------|
| Agency Code | 3728 | 3728 |
| System Code | 8377 | 8377 |
| Credential Number | 123456 | 123456 |

2168

- 2169 The following table shows an unsuccessful match against an ACL pattern consisting of one
- 2170 specific FASC-N Identifier.

| FIELD NAME | PIV Card FASC-N | ACL FASC-N Pattern |
|-------------------|-----------------|--------------------|
| Agency Code | 3728 | 3728 |
| System Code | 8367 | 8377 |
| Credential Number | 123456 | 123456 |

2171

2172 C.3 Partial FASC-N Comparison

2173 The following table shows a successful match against an ACL pattern consisting of an Agency

2174 Code and the System Code. The "x" symbols represent "don't care" decimal digits.

| FIELD NAME | PIV Card FASC-N | ACL FASC-N Pattern |
|-------------------|-----------------|--------------------|
| Agency Code | 3728 | 3728 |
| System Code | 8391 | 8391 |
| Credential Number | 654321 | XXXXXX |

- 2176 The following table shows an unsuccessful match against an ACL pattern consisting of an
- 2177 Agency Code and the System Code.

| FIELD NAME | PIV Card FASC-N | ACL FASC-N Pattern |
|-------------|-----------------|--------------------|
| Agency Code | 3628 | 3728 |

| System Code | 8377 | 8377 |
|-------------------|--------|--------|
| Credential Number | 123456 | XXXXXX |

2178

2179 The following table shows a disallowed pattern that is not an initial string of the FASC-N

2180 Identifier.

| FIELD NAME | PIV Card FASC-N | ACL FASC-N Pattern |
|-------------------|-----------------|--------------------|
| Agency Code | 3728 | 37xx |
| System Code | 8377 | 83xx |
| Credential Number | 123456 | XXXXXX |

2181

2182 C.4 Isomorphic FASC-N Comparison

2183 The following table shows a successful match against an ACL pattern, with the FASC-N

2184 Identifier and the upper and lower bounds of the ACL pattern represented in hexadecimal. The

2185 match succeeds because the presented FASC-N Identifier is in the closed interval [LB, UB]. This

2186 example is the same as the MATCH example of $\underline{C.2}$, with a shift in representation from decimal

to hexadecimal.

| FIELD VALUE | PIV Card FASC-N | ACL Pattern LB | ACL Pattern UB |
|-------------------|-----------------|----------------|----------------|
| Hexadecimal Value | 21E9E156BBB1 | 21E9DBE03300 | 21E9E1D613FF |

2188

2189 The following table shows an unsuccessful match against an ACL pattern, with the FASC-N

2190 Identifier and the upper and lower bounds of the ACL pattern represented in hexadecimal. The

2191 match fails because the presented FASC-N Identifier is not in the closed interval [LB, UB]. This

2192 example is the same as the NO MATCH example of <u>C.2</u>, with a shift in representation from

2193 decimal to hexadecimal.

| FIELD VALUE | PIV Card FASC-N | ACL Pattern LB | ACL Pattern UB |
|-------------------|-----------------|----------------|----------------|
| Hexadecimal Value | 21010BD3F280 | 21E9DBE03300 | 21E9E1D613FF |

2195 Appendix D—Possible PIV Authentication Mechanisms in PACS

2196 Section 5.3 provides recommendations for selecting the authentication mechanisms to use at access points. For access to Controlled areas, it considers any PIV authentication mechanism that 2197 provides at least SOME confidence in the identity of the cardholder to be acceptable (see Table 2198 2199 6-2 in [FIPS201]). For access to Limited areas, it recommends use of a PIV authentication 2200 mechanism that provides either HIGH or VERY HIGH confidence in the identity of the 2201 cardholder (see Table 6-2 in [FIPS201]). It also recommends that the single-factor BIO 2202 authentication mechanism only be used to grant access to a Limited area if the PACS can ensure 2203 that the cardholder needed to authenticate at another access point with a different authentication mechanism in order to get to the Limited access point (authentication in context). For access to 2204 2205 Exclusion areas, it recommends use of a PIV authentication mechanism that provides for at least 2206 two-factor authentication at the access point (see Table 5-1), and that the PACS ensure that all three factors are authenticated prior to granting access to Exclusion area (possibly through 2207 2208 authentication in context).

- 2209 This appendix provides a complete list of possible PIV authentication mechanism combinations
- that are available for application to federal facilities. The following acronyms are used in this
- appendix, where each acronym represents the set of PIV authentication mechanisms that provide
- 2212 the specified factor(s) of authentication.

| Acronym | PIV Authentication Mechanisms |
|--|---|
| H (One factor – something you have) | PKI-CAK, SYM-CAK |
| A (One factor – something you are) | BIO |
| HK (Two factors – something you have, | PKI-AUTH |
| something you know) | |
| HA (Two factors – something you have, | BIO-A, OCC-AUTH, PKI-AUTH ²⁶ |
| something you are) | |
| HKA (Three factors – something you have, | PKI-CAK+BIO(-A), SYM-CAK+BIO(-A) |
| something you know, something you are) | |

- 2213 Note that the table above only lists individual PIV authentication mechanisms that correspond to
- 2214 each acronym, except for the combinations as identified in <u>Section 5.1</u>. However, other PIV
- 2215 authentication mechanism combinations that provide the same set of authentication factors can
- be derived. For combined authentication mechanisms it is assumed that the combination is
- 2217 completed using the same interface. For example, in the case of SYM-CAK+BIO, both SYM-
- 2218 CAK and BIO would need to be performed over the contact interface, since BIO is performed
- 2219 over the contact interface as per <u>Table 5-1</u>.
- 2220 When an access point separates a protective area from an Unrestricted area or when
- 2221 authentication in context cannot be used, <u>Section 5.3</u> recommends that one of the following be used:

²⁶ When used with OCC.

- For access to a Controlled area any authentication mechanism listed above (H, A, HK, HA, or HKA)
- For access to a Limited area any two- or three-factor authentication mechanism listed above (HK, HA, or HKA)
- For access to an Exclusion area any three-factor authentication mechanism listed above (HKA)

2229 The tables below show all possible PIV authentication mechanism combinations that may be 2230 used when authentication in context can be utilized. The first table shows all possible options for 2231 accessing a Limited area when the Limited area can only be accessed from within a Controlled 2232 area. It shows that if only "something you are" was authenticated to access the Controlled area 2233 (row 2), then the options for granting access to the Limited area are the same as if authentication 2234 in context were not available, however, if "something you have" is authenticated to access the Controlled area (row 1), then there is the additional option of only authenticating "something you 2235 2236 are" (BIO) before granting access to the Limited area.

| | Access Point A (Controlled) | Access Point B (Limited) |
|---|-----------------------------|--------------------------|
| 1 | H, HK, HA, or HKA | A, HK, HA, or HKA |
| 2 | А | HK, HA, or HKA |

2237 The second table shows all possible combinations when a facility has Controlled, Limited, and

2238 Exclusion areas, Limited areas can only be accessed from within Controlled areas, and Exclusion

areas can only be accessed from within Limited areas.

| | Access Point A (Controlled) | Access Point B (Limited) | Access Point C (Exclusion) |
|----|-----------------------------|--------------------------|----------------------------|
| 1 | Н | A or HA | HK or HKA |
| 2 | Н | НК | HA or HKA |
| 3 | Н | HKA | HK, HA, or HKA |
| 4 | А | HK or HKA | HK, HA, or HKA |
| 5 | А | НА | HK or HKA |
| 6 | НК | A, HA, or HKA | HK, HA, or HKA |
| 7 | НК | НК | HA or HKA |
| 8 | HA | A or HA | HK or HKA |
| 9 | HA | HK or HKA | HK, HA, or HKA |
| 10 | HKA | A, HK, HA, or HKA | HK, HA, or HKA |

2240 The "Access Point C" column shows the authentication mechanisms that can be used to access

an Exclusion area given the authentication mechanisms used to access the surrounding

2242 Controlled and Limited areas (the "Access Point A" and "Access Point B" columns). For

example, rows 4 and 5 show (as did row 2 in the first table) that if only "something you are" was

authenticated to access the Controlled area, then two- or three-factor authentication is required at

the Limited access point (HK, HA, or HKA). Row 4 shows that if HK or HKA is used at the

- Limited access point after A (i.e., BIO) is used at the Controlled access point, then any two- or
- three-factor authentication mechanism may be used at an Exclusion access point, whereas row 5
- shows that if HA is used at the Limited access point after A (i.e., BIO) is used at the Controlled
- access point, then "something you know" needs to be authenticated at the Exclusion access point(HK or HKA).
- 2251 The third and fourth tables show all combinations in cases in which authentication in context can
- be used, but there are access points that separate areas that differ by more than one impact level.
- 2253 The third table shows the combinations for cases in which Exclusion areas can be accessed from
- within Controlled areas, and the fourth table shows combinations for cases in which Limited
- areas can be accessed from Unrestricted areas and Exclusion areas can be accessed from within
- those Limited areas.

| | Access Point A (Controlled) | Access Point B (Exclusion) |
|---|-----------------------------|----------------------------|
| 1 | Н | НКА |
| 2 | A or HA | HK or HKA |
| 3 | НК | HA or HKA |
| 4 | НКА | HK, HA, or HKA |

2257

| | Access Point A (Limited) | Access Point B (Exclusion) |
|---|--------------------------|----------------------------|
| 1 | НК | HA or HKA |
| 2 | HA | HK or HKA |
| 3 | НКА | HK, HA, or HKA |

2259 Appendix E—References

| [FIPS199] | Federal Information Processing Standard 199, <i>Standards for Security</i> <i>Categorization of Federal Information and Information System</i> , February 2004. <u>http://csrc.nist.gov/publications/fips/fips199/FIPS-PUB-199-final.pdf</u> [accessed 1/20/15]. |
|----------------|--|
| [FIPS201] | Federal Information Processing Standard 201-2, <i>Personal Identity</i> <i>Verification (PIV) of Federal Employees and Contractors</i> , August 2013. <u>http://dx.doi.org/10.6028/NIST.FIPS.201-2</u> . |
| [FIPS 201 EP] | <i>FIPS 201 Evaluation Program.</i> <u>http://www.idmanagement.gov/ficam-</u> <u>testing-program</u> [accessed 2/4/15]. |
| [FISMA] | <i>Federal Information Security Modernization Act of 2014</i> , Pub. L. 113-283, 128 Stat 3073. <u>https://www.congress.gov/113/plaws/publ283/PLAW-113publ283.pdf</u> [accessed 5/18/15]. |
| [HSPD-12] | Homeland Security Presidential Directive 12, <i>Policy for a Common</i> <i>Identification Standard for Federal Employees and Contractors</i> , August 27, 2004. <u>http://www.dhs.gov/homeland-security-presidential-directive-12</u> [accessed 11/5/2015] |
| [ISC-RMP] | The Risk Management Process for Federal Facilities: An Interagency Security Committee Standard, 1st edition, August 2013. http://www.dhs.gov/sites/default/files/publications/ISC_Risk-Management- Process_Aug_2013.pdf [accessed 12/16/2015]. |
| [ISO/IEC7816] | (Parts 3:2006, 4: 2013, 5:2004, 6:2004, 8:2004, and 9:2004), <i>Information technology</i> — <i>Identification cards</i> — <i>Integrated circuit(s) cards with contacts</i> . |
| [ISO/IEC14443] | (Parts 1:2008, 2:2010, 3:2011, and 4:2008) <i>Identification cards</i> - <i>Contactless integrated circuit(s) cards</i> – <i>Proximity cards</i> |
| [M-04-04] | OMB Memorandum M-04-04, <i>E-Authentication Guidance for Federal Agencies</i> , December 2003. <u>http://www.whitehouse.gov/omb/memoranda/fy04/m04-04.pdf</u> [accessed 1/20/15]. |
| [M-05-24] | OMB Memorandum M-05-24, <i>Implementation of Homeland Security</i> <i>Presidential Directive 12—Policy for a Common Identification Standard for</i> <i>Federal Employees and Contractors</i> , August 2005. <u>http://www.whitehouse.gov/omb/memoranda/fy2005/m05-24.pdf</u> [accessed 1/20/15]. |

- [M-06-18] OMB Memorandum M-06-18, *Acquisition of Products and Services for Implementation of HSPD-12*, June 2006. <u>https://www.whitehouse.gov/sites/default/files/omb/memoranda/fy2006/m0</u> <u>6-18.pdf</u> [accessed 12/03/15].
- [SKIMMER] OMB Memorandum M-08-01, *HSPD-12 Implementation Status*, October 2007. http://www.whitehouse.gov/sites/default/files/omb/assets/omb/memoranda/f y2008/m08-01.pdf [accessed 1/20/15].
- [MINEXII] NIST Interagency Report 7477, Revision II, *MINEX II: Performance of Fingerprint Match-on-Card Algorithms, Phase IV Report*, March 15, 2011. <u>http://www.nist.gov/customcf/get_pdf.cfm?pub_id=908096</u> [accessed 1/20/15].
- [PIV-I CP] Federal Public Key Infrastructure Policy Authority (FPKIPA), Personal Identity Verification Interoperable (PIV-I) Certification Process, Version 1.1, January 20, 2015, <u>http://www.idmanagement.gov/sites/default/files/documents/PIVI_Certifica</u> tion_Process_V1.1_0.pdf [accessed 12/03/15].
- [PIV-I FAQ] Federal Identity, Credentialing, and Access Management (FICAM), *Personal Identity Verification Interoperable (PIV-I), Frequently Asked Questions (FAQ)*, Version 1.0, June 28 2010. <u>http://www.idmanagement.gov/sites/default/files/documents/PIV-</u> I_FAQ.pdf [accessed 11/30/15].
- [PIV-I NFI]Federal CIO Council, Personal Identity Verification Interoperability For
Non-Federal Issuers, Version 1.1, July 2010.
http://www.idmanagement.gov/documents/personal-identity-verification-
piv-interoperability-non-federal-issuers [accessed 8/15/15].
- [PHYSEC] Field Manual 3-19.30, *Physical Security*. Headquarters, Department of the Army, United States of America, January 8, 2001.
- [RFC5280] Request for Comments (RFC) 5280, Internet X.509 Public Key Infrastructure Certificate and Certificate Revocation List (CRL) Profile, Internet Engineering Task Force (IETF), May 2008. http://www.ietf.org/rfc/rfc5280.txt [accessed 12/03/15].
- [SECTION508] Section 508 of the Rehabilitation Act of 1973, as amended, 29 U.S.C. §794(d), <u>http://www.section508.gov</u> [accessed 1/20/15].
- [SKIMMER]
 I. Kirschenbaum and A. Wool, "How to Build a Low-Cost, Extended-Range RFID Skimmer," *Proceedings of the 15th USENIX Security Symposium* (Security '06), Vancouver, British Columbia, Canada, July 31 August 4, 2006, USENIX Association: Berkeley, California, 2006, pp. 43-57.

https://www.usenix.org/legacy/event/sec06/tech/full_papers/kirschenbaum/ kirschenbaum.pdf [accessed 12/03/15].

- [SP800-63] NIST Special Publication 800-63-2, *Electronic Authentication Guideline*, August 2013, <u>http://dx.doi.org/10.6028/NIST.SP.800-63-2</u>.
- [SP800-73] NIST Special Publication 800-73-4, *Interfaces for Personal Identity Verification*, May 2015. <u>http://dx.doi.org/10.6028/NIST.SP.800-73-4</u>.
- [SP800-76] NIST Special Publication 800-76-2, *Biometric Specifications for Personal Identity Verification*, July 2013. <u>http://dx.doi.org/10.6028/NIST.SP.800-76-</u> <u>2</u>.
- [SP800-78] NIST Special Publication 800-78-4, Cryptographic Algorithms and Key Sizes for Personal Identity Verification, May 2015. http://dx.doi.org/10.6028/NIST.SP.800-78-4.
- [SP800-79] NIST Special Publication 800-79-2, Guidelines for the Authorization of Personal Identity Verification Card Issuers (PCI) and Derived PIV Credential Issuers (DPCI), July 2015. http://dx.doi.org/10.6028/NIST.SP.800-79-2.
- [SP800-87] NIST Special Publication 800-87 Revision 1, *Codes for the Identification of Federal and Federally-Assisted Organizations*, April 2008. <u>http://csrc.nist.gov/publications/nistpubs/800-87-Rev1/SP800-87_Rev1-April2008Final.pdf</u>.
- [TIG SCEPACS] Technical Implementation Guidance: Smart Card Enabled Physical Access Control Systems, Version 2.3, The Government Smart Card Interagency Advisory Board's Physical Security Interagency Interoperability Working Group, December 20, 2005. <u>https://www.idmanagement.gov/sites/default/files/documents/PACS.pdf</u> [accessed 11/6/2015].

2260

2261 Appendix F—Terminology

2262 The following terms are used in this document.

| Access Control | The process of granting or denying specific requests to: 1) obtain and use information and related information processing services; and 2) enter physical facilities (e.g., Federal buildings, military establishments, and border crossing entrances). |
|--|--|
| Access Control List | A list of (identifier, permissions) pairs associated with a resource or an asset. As an expression of security policy, a person may perform an operation on a resource or asset if and only if the person's identifier is present in the access control list (explicitly or implicitly), and the permissions in the (identifier, permissions) pair include the permission to perform the requested operation. |
| Asymmetric Keys: | Two related keys, a public key and a private key, that are used to perform complementary operations, such as authentication, encryption and decryption, signature generation and signature verification. |
| Assurance Level (or E- Authentication Assurance Level) | A measure of trust or confidence in an authentication mechanism defined in [M-04-04] and NIST Special Publication (SP) 800-63 [SP 800-63], in terms of four levels: |
| | • Level 1: LITTLE OR NO confidence |
| | • Level 2: SOME confidence |
| | Level 3: HIGH confidence |
| | Level 4: VERY HIGH confidence |
| Authentication | The process of establishing confidence of authenticity; in this case, in the validity of a person's identity. In this publication, authentication often means the performance of a PIV authentication mechanism. |
| Authentication in Context | Authentication in context is a concept in which PACS may benefit from previous authentication within nested areas in a facility. The PACS may use information from previous access control decisions ("context") when making a new access control decision. |
| Authorization | In this publication, a process that associates permission to access a resource or asset with a person and the person's identifier(s). |
| Authenticator | A memory, possession, or quality of a person that can serve as proof of identity, when presented to a verifier of the appropriate kind. For example, passwords, cryptographic keys, and biometrics |

are authenticators.

| BIO or BIO-A | A [FIPS201] authentication mechanism that is implemented by using a fingerprint or iris images data object sent from the PIV Card to the PACS and which is matched to the cardholder's live scan. Note that the shorthand "BIO(-A)" is used throughout the document to represent both BIO and BIO-A authentication mechanisms. |
|---|---|
| Building Security Committee | A committee consisting of representatives of Federal tenants in a facility, and possibly the building owner or management. The committee is responsible for building-specific security issues and approval of security policies and practices. |
| Card UUID | The Card UUID is a UUID that is unique for each card, and is a required data element on all [SP800-73] compliant PIV Cards. |
| Cardholder | An individual possessing an issued PIV Card. |
| Cardholder Unique Identifier (CHUID) | A [FIPS201] authentication mechanism that is implemented by transmission of the CHUID data object from the PIV Card to PACS, or the PIV Card data object of the same name. |
| Cardholder UUID | The Cardholder UUID is a UUID that is a persistent identifier for the cardholder. This UUID is an optional data element on [SP800-73] compliant PIV Cards. |
| Certificate | A data object containing a subject identifier, a public key, and other information that is digitally signed by a certification authority. Certificates convey trust in the relationship of the subject identifier to the public key. |
| Certificate Revocation List | A list of revoked public key certificates created and digitally signed by a certification authority. See [RFC5280] |
| Certification Authority | A trusted entity that issues and revokes public key certificates. |
| Cloning | In this publication, a process to create a verbatim copy of a PIV Card, or a partial copy sufficient to perform one or more authentication mechanisms as if it were the original card. |
| Contact Reader | A smart card reader that communicates with the integrated circuit chip in a smart card using electrical signals on wires touching the smart card's contact pad. The PIV contact interface is standardized by International Organization of Standards / International Electrotechnical Commission (ISO/IEC) 7816-3 [ISO/IEC7816]. |

| Contactless Reader | A smart card reader that communicates with the integrated circuit chip in a smart card using radio frequency (RF) signaling. The PIV contactless interface is standardized by [ISO/IEC 14443]. |
|---|---|
| Controller (or Control Panel, or Panel) | A device located within the secure area that communicates with multiple PIV Card readers and door actuators, and with the Head End System. The PIV Card readers provide cardholder information to the controller, which it uses to make access control decisions and release door-locking mechanisms. The controller communicates with the Head End System to receive changes in access permissions, report unauthorized access attempts and send audit records and other log information. Most modern controllers can continue to operate properly during periods of time in which communication with the Head End is disrupted and can journal transactions so that they can be reported to the Head End when communication is restored. |
| Counterfeiting | In this publication, the creation of a fake ID card that can perform one or more authentication mechanisms, without copying a legitimate card (see Cloning). |
| Credential | In this publication, a collection of information about a person, attested to by an issuing authority. A credential is a data object (e.g., a certificate) that can be used to authenticate the cardholder. One or more data object credentials may be stored on the same physical memory device (e.g., a PIV Card). |
| Credential Validation | The process of determining if a credential is <i>valid</i> , i.e., it was legitimately issued, its activation date has been reached, it has not expired, it has not been tampered with, and it has not been revoked, suspended, or revoked by the issuing authority. |
| Digital Signature | A data object produced by a digital signature method, such as Rivest, Shamir, Aldeman (RSA) or the Elliptic Curve Digital Signature Algorithm (ECDSA), that when verified provides strong evidence of the origin and integrity of the signed data object. |
| Federal Agency Smart Credential Number (FASC-N) | As required by [FIPS201], the FASC-N is one of the primary identifiers on the PIV Card for physical access control. The FASC-N is a fixed length (25 byte) data object, specified in [TIG SCEPACS], and included in several data objects on a PIV Card. |
| FASC-N Identifier | The FASC-N shall be in accordance with [TIG SCEPACS]. A subset of FASC-N, a FASC-N Identifier, is a unique identifier as described in [TIG SCEPACS]. Section 2.1, 10 th paragraph of [TIG SCEPACS] states "For full interoperability of a PACS it must at a minimum be able to distinguish fourteen digits (i.e., a combination |

| | of an Agency Code, System Code, and Credential Number) when matching FASC-N based credentials to enrolled card holders." Also, Section 6.6, 3 rd paragraph of [TIG SCEPACS] states, "The combination of an Agency Code, System Code, and Credential Number is a fully qualified number that is uniquely assigned to a single individual." The Agency Code is assigned to each Department or Agency by Special Publication 800-87, <i>Codes for</i> <i>the Identification of Federal and Federally-Assisted Organizations</i> [SP800-87]. The subordinate System Code and Credential Number value assignment is subject to Department or Agency policy, provided that the FASC-N Identifier (i.e., the concatenated Agency Code, System Code, and Credential Number) is unique for each card. |
|---|---|
| Head End System (or Access Control Server) | A system including application software, database, a Head End server, and one or more networked personal computers. The Head End server is typically used to enroll an individual's name, create a unique ID number, and assign access privileges and an expiration date. The server is also used to maintain this information and refresh the controller(s) with the latest changes. |
| Identifier (or Unique Identifier) | In this publication, a data object, assigned by an authority, that unambiguously identifies a person within a defined community. For example, a driver license number identifies a licensed driver within a state. The authority registers people and guarantees assignment of each identifier to a unique person. |
| Identity Credential | A credential that contains one or more identifiers for its subject, a person. In this publication, an identity credential is designed to verify the identity of its subject through authentication mechanisms, via an electronically mechanism (see PKI-CAK, PKI-AUTH, BIO, BIO-A, etc.) or a manual mechanism (see VIS). |
| Infrastructure | Distributed substructure of a large-scale organization that facilitates related functions or operations, e.g., telecommunications infrastructure. With regard to PACS, components include conduit, cabling, power supplies, battery backup, electrified door hardware, door position switches, and remote exit devices, as well as connectivity with other life safety systems that will ensure egress in the event of an emergency. |
| Interoperability | In this publication, the quality of allowing any government facility or information system to verify a cardholder's identity using the credentials on the PIV Card, regardless of the PIV Card Issuer (PCI). |
| Issuance (or Credential | The process by which an issuing authority obtains and verifies information about a person, assigns one or more unique identifiers |

| Issuance) | to the person, prepares information to be placed in or on a credential, produces a physical or data object credential, and delivers the finished credential to its subject. In the case of PIV Cards, issuance is performed only by accredited PCIs. |
|--|---|
| Issuer | The organization that is issuing the PIV Card to an applicant. |
| Multi-Factor Authentication | Authentication based on more than one factor. In some contexts, each factor is a different authenticator. In other contexts, each factor is one of "something you know, something you have, something you are" (i.e., memorized fact, token, or biometric) and thus the number of factors is 1, 2, or 3. |
| OCC-AUTH | A two-factor authentication mechanism that uses secure messaging and on-card comparison of cardholder fingerprint(s). |
| Online Certificate Status Protocol (OCSP) | An online protocol used to determine the status of a public key certificate. See [RFC2560] |
| PACS Registration | The process of authenticating, validating, and verifying information about the PIV cardholder prior to entering the information into a PACS server. The information added during registration is then utilized to perform authentication and authorization of an individual at an access point. |
| Path Validation (or Trust Path Validation) | The process of verifying the binding between the subject identifier and subject public key in a certificate, based on the public key of a trust anchor, through the validation of a chain of certificates that begins with a certificate issued by the trust anchor and ends with the target certificate. Successful path validation provides strong evidence that the information in the target certificate is trustworthy. |
| Personal Identification Number (PIN) | A short numeric password (6 to 8 digits) used as an authenticator by the PIV Card to authenticate the cardholder. |
| Personal Identity Verification (PIV) Card | A physical artifact (e.g., identity card, "smart" card) issued to an individual that contains a PIV Card Application which stores identity credentials (e.g., photograph, cryptographic keys, digitized fingerprint representation) so that the claimed identity of the cardholder can be verified against the stored credentials by another person (human readable and verifiable) or an automated process (computer readable and verifiable). |
| PIV Implementation Maturity Model (PIMM) | A model that can be used to measure the progress of a facility or an agency towards accepting PIV Cards. |

| PIV System | A system comprised of components and processes that support a common (smart card-based) platform for identity authentication across Federal departments and agencies for access to multiple types of physical access environments. |
|--|---|
| Physical Access Control System (PACS) | An electronic system that controls the ability of people to enter a protected area, by means of authentication and authorization at access control points. |
| PKI | A support service to the PIV system that provides the cryptographic keys needed to perform digital signature-based identity verification. |
| PKI-AUTH | A PIV authentication mechanism that is implemented by an asymmetric key challenge/response protocol using the PIV Authentication certificate and key. |
| PKI-CAK | A PIV authentication mechanism that is implemented by an asymmetric key challenge/response protocol using the Card Authentication certificate and key. |
| Private Key | A cryptographic key used with a public key cryptographic algorithm, which is uniquely associated with an entity, and not made public; it is used to generate a digital signature; this key is mathematically linked with a corresponding public key. |
| Public Key | A cryptographic key used with a public key cryptographic algorithm, uniquely associated with an entity, and which may be made public; it is used to verify a digital signature; this key is mathematically linked with a corresponding private key. |
| Reader | A device that interfaces with a PIV Card and a controller to execute or support execution of one or more PIV authentication mechanisms. |
| Relying Party | In this publication, an entity, such as a PACS, that depends upon the trust model of the PIV System to correctly produce the results of authentication, i.e., the identity of the cardholder. |
| Revocation | The process by which an issuing authority renders an issued credential useless. For example, a certification authority may revoke certificates it issues. Typically, a certificate is revoked if its corresponding private key is known to be, or suspected to be, compromised. |
| Secret Key | A key used by a symmetric key algorithm to encrypt, decrypt, sign, or verify information. In a symmetric key infrastructure (SKI), the sender and receiver of encrypted information must |

share the same secret key.

A protocol by which a PIV Card Application is authenticated to Secure Messaging the relying system. Secure Messaging is used to provide confidentiality and integrity protection for the card commands that are sent to the card as for the responses from the PIV Card. Skimming Surreptitiously obtaining data from a contactless smart card, using a hidden reader that powers, commands, and reads from the card within the maximum read distance (reported as about 25 cm with [ISO/IEC 14443] smart cards like the PIV Card). [SKIMMER] Sniffing Surreptitiously obtaining data from a contactless smart card, using a hidden reader that receives RF signals from a legitimate reader and smart card when they perform a transaction. Sniffing is a form of electronic eavesdropping. Sniffing is possible at greater distances than skimming. Social Engineering A process or technique, similar to a confidence game, used to obtain information from a person without raising suspicion. SYM-CAK The SYM-CAK is an authentication mechanism based on the optional symmetric card authentication key. As the name implies, the purpose of the SYM-CAK authentication mechanism is to authenticate the card and thereby the cardholder. Symmetric Key A cryptographic key that is used to perform both the cryptographic operation and its inverse, for example to encrypt and decrypt, or create a message authentication code and to verify the code. Trust Anchor A named entity producing digital signatures, and a corresponding certificate that a relying party has decided to trust, i.e., if a digital signature is verified using the public key within the certificate, the signature is trusted to have been made by the entity named in the certificate. Validation In this publication, the process of determining that an identity credential was legitimately issued and is still valid, i.e., has not expired or been revoked. Verification The process of determining if an assertion is true, particularly the process of determining if a data object possesses a digital signature produced by the purported signer. VIS A [FIPS201] authentication mechanism in which the visual identity verification of a PIV Card is done by a human guard. Virtual Contact An interface established over the contactless interface after the

| Interface | presentation of the pairing code to the PIV Card using secure messaging. All non-card-management operations that are allowed over contact interface may be carried out over the VCI. |
|-----------|---|
| Wiegand | With regard to deployed PACS, a one-way communication protocol consisting of a formatted bit string used from the access reader to the controller. It can be used with any media, including proximity, bar code, magnetic stripe, and smart cards. |

| 2264 | Appendix G | -Abbreviations and Acronyms |
|--|--|---|
| 2265 | ACL | Access Control List |
| 2266 2267 2268 | BIO BIO-A BIO(-A) | Authentication Using Off-Card Biometric Comparison Attended Authentication Using Off-Card Biometric Comparison A short-hand to represent both BIO and BIO-A authentication mechanism |
| 2269 2270 | CHUID CRL | Cardholder Unique Identifier Certificate Revocation List |
| 2271 | DUNS | Data Universal Numbering System |
| 2272 2273 | ECC ECDSA | Elliptic Curve Cryptography Elliptic Curve Digital Signature Algorithm |
| 2274 2275 2276 | FASC-N FIPS FISMA | Federal Agency Smart Credential Number Federal Information Processing Standards Federal Information Security Modernization Act |
| 2277 | FSL | Facility Security Level |
| 2278 2279 | GSA GUID | General Services Administration Global Unique Identification Number |
| 2280 | HSPD | Homeland Security Presidential Directive |
| 2281 2282 2283 2284 2285 2286 | ID IEC ISC ISO IT ITL | Identification International Electrotechnical Commission Interagency Security Committee International Organization for Standardization Information Technology Information Technology Laboratory |
| 2287 | LB | Lower Bound |
| 2288 | NIST | National Institute of Standards and Technology |
| 2289 2290 2291 2292 | OCC OCC-AUTH OCSP OMB | On-Card Biometric Comparison Authentication Using On-Card Biometric Comparison Online Certificate Status Protocol Office of Management and Budget |
| 2293 2294 2295 2296 2297 2298 2299 2300 | PACS PCI PIMM PIN PIV PKI-AUTH PKI-CAK POST | Physical Access Control System PIV Card Issuer PIV Implementation Maturity Model Personal Identification Number Personal Identity Verification Authentication with the PIV Authentication Certificate Credential Authentication with the Card Authentication Certificate Credential Power-up self-test |
| 2301 2302 | RF RSA SD | Radio Frequency Rivest, Shamir, Aldeman |
| 2303 | SP | Special Publication |

2304 SYM-CAK Authentication with the Symmetric Card Authentication Key 2305 Upper Bound UB 2306 Universally Unique Identifier UUID Virtual Contact Interface 2307 VCI 2308 VIS Authentication using PIV Visual Credentials 2309