The attached DRAFT document (provided here for historical purposes) has been superseded by the following publication:

Publication Number:	NIST Special Publication (SP) 800-150
Title:	Guide to Cyber Threat Information Sharing
Publication Date:	October 2016

- Final Publication: <u>http://dx.doi.org/10.6028/NIST.SP.800-150</u> (which links to http://nvlpubs.nist.gov/nistpubs/SpecialPublications/NIST.SP.800-150.pdf).
- Information on other NIST cybersecurity publications and programs can be • found at: <a href="http://csrc.nist.gov/">http://csrc.nist.gov/</a>



The following information was posted with the attached DRAFT document:

Oct. 28, 2014

#### SP 800-150

### **DRAFT** Guide to Cyber Threat Information Sharing

NIST announces the public comment release of Draft Special Publication (SP) 800-150, *Guide to Cyber Threat Information Sharing*. The purpose of this publication is to assist organizations in establishing, participating in, and maintaining information sharing relationships throughout the incident response life cycle. The publication explores the benefits and challenges of coordination and sharing, presents the strengths and weaknesses of various information sharing architectures, clarifies the importance of trust, and introduces specific data handling considerations. The goal of the publication is to provide guidance that improves the efficiency and effectiveness of defensive cyber operations and incident response activities, by introducing safe and effective information sharing practices, examining the value of standard data formats and transport protocols to foster greater interoperability, and providing guidance on the planning, implementation, and maintenance of information sharing programs.

Please send your comments to sp800-150comments <at> nist.gov by November 28, 2014 using the following template



ide to Cyber Threat	Gui
tion Sharing (Draft)	
Chris Johnson Lee Badge David Waltermire	
R SECURITY	COMPUTER

31	NIST Special Publication 800-150 (Draft)
32	
33	
34	Guide to Cyber Threat
35	<b>Information Sharing (Draft)</b>
36	
37	Chris Johnson
38	Lee Badger
39	David Waltermire
40	Computer Security Division
41	Information Technology Laboratory
42	
43	
44	
45	
46	
47	
48	
49	
50	
51	
52	
53	
54	
55	October 2014
56	October 2014
57	WENT OF COM
58	and the second s
59	
60	
61	
62 63	is anti-
64	STATES OF P
65	
66	
67	U.S. Department of Commerce
68	Penny Pritzker, Secretary
69	
70	National Institute of Standards and Technology
71	Willie E. May, Acting Under Secretary of Commerce for Standards and Technology and
72	Acting Director

73

#### Authority

74 This publication has been developed by NIST to further its statutory responsibilities under the Federal 75 Information Security Management Act (FISMA), Public Law (P.L.) 107-347. NIST is responsible for 76 developing information security standards and guidelines, including minimum requirements for Federal 77 information systems, but such standards and guidelines shall not apply to national security systems 78 without the express approval of appropriate Federal officials exercising policy authority over such 79 systems. This guideline is consistent with the requirements of the Office of Management and Budget (OMB) Circular A-130, Section 8b(3), Securing Agency Information Systems, as analyzed in Circular A-80 81 130, Appendix IV: Analysis of Key Sections. Supplemental information is provided in Circular A-130, Appendix III, Security of Federal Automated Information Resources. 82 83 Nothing in this publication should be taken to contradict the standards and guidelines made mandatory 84 and binding on Federal agencies by the Secretary of Commerce under statutory authority. Nor should 85 these guidelines be interpreted as altering or superseding the existing authorities of the Secretary of Commerce, Director of the OMB, or any other Federal official. This publication may be used by 86 87 nongovernmental organizations on a voluntary basis and is not subject to copyright in the United States. 88 Attribution would, however, be appreciated by NIST. 89 National Institute of Standards and Technology Special Publication 800-150 90 Natl. Inst. Stand. Technol. Spec. Publ. 800-150, 73 pages (October 2014) 91 CODEN: NSPUE2 92 93 Certain commercial entities, equipment, or materials may be identified in this document in order to 94 describe an experimental procedure or concept adequately. Such identification is not intended to imply 95 recommendation or endorsement by NIST, nor is it intended to imply that the entities, materials, or 96 equipment are necessarily the best available for the purpose. 97 98 There may be references in this publication to other publications currently under development by NIST 99 in accordance with its assigned statutory responsibilities. The information in this publication, including concepts and methodologies, may be used by Federal agencies even before the completion of such companion publications. Thus, until each publication is completed, current requirements, guidelines, 100 and procedures, where they exist, remain operative. For planning and transition purposes, Federal agencies may wish to closely follow the development of these new publications by NIST. 101 Organizations are encouraged to review all draft publications during public comment periods and 102 provide feedback to NIST. All NIST Computer Security Division publications, other than the ones noted above, are available at http://csrc.nist.gov/publications. 103 104 105 106 Public comment period: October 29, 2014 through November 28, 2014 National Institute of Standards and Technology 107 108 Attn: Computer Security Division, Information Technology Laboratory 109

100 Bureau Drive (Mail Stop 8930) Gaithersburg, MD 20899-8930

- 110
- 111 112

#### **Reports on Computer Systems Technology**

113 The Information Technology Laboratory (ITL) at the National Institute of Standards and Technology (NIST) promotes the U.S. economy and public welfare by providing technical leadership for the Nation's 114 115 measurement and standards infrastructure. ITL develops tests, test methods, reference data, proof of 116 concept implementations, and technical analyses to advance the development and productive use of 117 information technology. ITL's responsibilities include the development of management, administrative, 118 technical, and physical standards and guidelines for the cost-effective security and privacy of other than 119 national security-related information in Federal information systems. The Special Publication 800-series reports on ITL's research, guidelines, and outreach efforts in information system security, and its 120 121 collaborative activities with industry, government, and academic organizations.

#### 122 123

#### Abstract

124 125 In today's active threat environment, incident detection and response is an ongoing challenge for many 126 organizations. This publication assists organizations in establishing computer security incident response 127 capabilities that leverage the collective knowledge, experience, and abilities of their partners by actively

sharing threat intelligence and ongoing coordination. This publication provides guidelines for coordinated 128 incident handling, including producing and consuming data, participating in information sharing

129 130

communities, and protecting incident-related data.

#### **Keywords** 131 132 133 computer security incident; coordinated incident handling; incident handling; incident response; 134 information security; information sharing

- 135
- 136 137

#### Acknowledgements

138 The authors, Chris Johnson, Lee Badger, and David Waltermire of the National Institute of Standards and 139 Technology (NIST), wish to thank their colleagues who contributed to this publication.

- 140 Trademark Information 141 142
- 143 All registered trademarks or trademarks belong to their respective organizations.

144	4 Table of Contents			
145	Ex	ecutive	e Summary	1
146	1.	Introc	luction	4
147 148 149 150		1.1 1.2 1.3 1.4	Authority Purpose and Scope Audience Document Structure	4 5
151	2.	Incide	ent Coordination and Information Sharing Overview	6
152 153 154 155 156 157 158 159 160 161		2.1 2.2 2.3 2.4 2.5 2.6 2.7	Benefits of Information Sharing and Coordination.         Challenges to Coordination and Sharing         Cyber Attack Life Cycle         Threat Intelligence         Information Sharing Architectures.         2.5.1       Centralized Architecture         2.5.2       Peer-to-Peer Architecture         2.5.3       Hybrid Implementations         Formal vs. Informal Communities         Recommendations.	8 11 13 14 16 17 17 18
162	3.	Unde	rstanding Current Cybersecurity Capabilities	19
163 164 165 166 167 168 169 170 171		3.1 3.2 3.3 3.4 3.5	Characteristics of Mature Cybersecurity Capabilities Consumer, Producer, and Capability Evolution Managed Security Services Providers Considerations Capabilities Self-Assessment 3.4.1 Underlying Foundation and Infrastructure Capabilities 3.4.2 Core Cybersecurity Capabilities 3.4.3 Advanced Cybersecurity Capabilities 3.4.4 Information Sharing Capabilities Recommendations	20 22 23 23 23 24 25
172	4.	Estab	lishing, Maintaining, and Using Information Sharing Relationships	27
173 174 175 176 177 178		4.1	<ul> <li>Establishing Sharing Relationships</li></ul>	27 28 30 34
179 180 181 182 183 184		4.2	<ul> <li>Participating in Sharing Relationships</li></ul>	36 37 39 41 44
185 186 187 188 189		4.3	<ul> <li>4.2.6 Creating Written Records</li></ul>	47 48 49 51

190	4.4 Recommendations	52
191	5. General Recommendations	54
192		
193	List of Appendices	
194	Appendix A— Incident Coordination Scenarios	56
195	Appendix B— Glossary	
196	Appendix C— Acronyms	
197	Appendix D— Resources	
198	Appendix E— Change Log	
199	· + + · · · · · · · · · · · · · · · · ·	
200		
201	List of Figures	
202	Figure 2-1: Cyber Kill Chain	10
203	Figure 2-2: Information Sharing Architectures	13
204	Figure 2-3: Notional Federal Government Hub-and-Spoke Hierarchical Incident Reporting	15
205	Figure 2-4: Notional ISAC Hub-and-Spoke Incident Reporting Model	16
206	Figure 3-1: Notional Information Sharing Process	20
207	Figure 4-1: Incident Response Life Cycle	27
208	Figure 4-2: US-CERT Traffic Light Protocol	41
209	Figure 4-3: US CERT Alert	44
210	Figure 4-4: US CERT Incident Report	46
211		
212	List of Tables	
213	List of Tables	
214	Table 5-1: Commonly Used Incident Data	31
215		

#### 216 **Executive Summary**

217 As the magnitude and complexity of cyberspace increases, so too does the threat<sup>1</sup> landscape. Cyber

attacks have increased in both frequency and sophistication resulting in significant challenges to

219 organizations that must defend their infrastructure from attacks by capable adversaries. These adversaries

range from individual attackers to well-resourced groups operating as part of a criminal enterprise or on

behalf of a nation-state. These adversaries are persistent, motivated, and agile; and employ a variety of

tactics, techniques, and procedures (TTPs) to compromise systems, disrupt services, commit financial
 fraud, expose sensitive information, and steal intellectual property. To enhance incident response actions

- and bolster cyber defenses, organizations must harness the collective wisdom of peer organizations
- through information sharing and coordinated incident response. This publication expands upon the
- 226 guidance introduced in Section 4. Coordination and Information Sharing of NIST Special Publication
- (SP) 800-61, *Computer Security Incident Handling Guide* and explores information sharing, coordination,
- and collaboration as part of the incident response life cycle.
- 229 This publication assists organizations in establishing, participating in, and maintaining information
- 230 sharing relationships throughout the incident response life cycle. The publication explores the benefits
- and challenges of coordination and sharing, presents the strengths and weaknesses of various information

sharing architectures, clarifies the importance of trust, and introduces specific data handling

considerations. The goal of the publication is to provide guidance that improves the efficiency and

effectiveness of defensive cyber operations and incident response activities, by introducing safe and

effective information sharing practices, examining the value of standard data formats and transport

- protocols to foster greater interoperability, and providing guidance on the planning, implementation, and
- 237 maintenance of information sharing programs.
- Implementing the following recommendations enables organizations to make more efficient and effective
   use of information sharing and collaboration capabilities throughout the incident response life cycle.

240 Organizations should perform an inventory that catalogues the information an organization

currently possesses, the information that it is capable of producing, and document the

242 circumstances under which this information may be shared.

By conducting an information inventory, an organization gains a better understanding of where its critical information resides, who owns it, how must it be protected, and when it can be shared. When deciding what incident-related information to share with other organizations, the following factors should be considered:

- Risk of disclosure
- Operational urgency and need for sharing
- Benefits gained by sharing
- Sensitivity of the information

<sup>&</sup>lt;sup>1</sup> NIST Special Publication 800-30, Revision 1, *Guide for Conducting Risk Assessments* defines a *threat* as "any circumstance or event with the potential to adversely impact organizational operations (including mission, functions, image, or reputation), organizational assets, individuals, other organizations, or the Nation through an information system via unauthorized access, destruction, disclosure, or modification of information, and/or denial of service".

- Trustworthiness of the recipients
- Methods and ability to safeguard the information

#### 253 Organizations should exchange threat intelligence, tools, and techniques with sharing partners.

254 Organizations should move from informal, ad hoc, reactive cybersecurity approaches where the organization operates in isolation to formal, repeatable, adaptive, proactive, risk-informed practices where 255 the organization coordinates and collaborates with partners. The Cybersecurity Framework<sup>2</sup> describes an 256 257 approach that enables organizations – regardless of size, degree of cybersecurity risk, or cybersecurity 258 sophistication – to apply the principles and best practices of risk management to improving the security 259 and resilience their infrastructure. Through sharing, an organization benefits from the collective 260 resources, capabilities, and knowledge of its sharing peers. When sharing threat intelligence, organizations have the opportunity to learn from each other; gain a more complete understanding of an 261 262 adversary's tactics, techniques, and procedures; craft effective strategies to protect systems; and take

action, either independently or collectively (i.e., as a sharing community) to address known threats.

# Organizations should employ open, standard data formats and transport protocols to facilitate the efficient and effective exchange of information.

- 266 The use of standard data formats and protocols enables the automated exchange of information at
- 267 machine-speed and allows different types of information from diverse sources to be readily correlated and
- analyzed. Standards can provide common identifiers that allow different organizations to unambiguously
- identify concepts, artifacts, or objects of interest (e.g., vulnerabilities, malware); define a common
   vocabulary to establish a shared understanding, or describe structures for encapsulating information for
- vocabulary to establish a shared understanding, or describe structures for encapsulating information for
   exchange. The use of standard formats and protocols fosters interoperability and allows disparate
- products, data repositories, and tools to rapidly exchange data and enables organizations to identify and
- 272 products, data repositories, and toors to rapidly exchange data and endores organizations to identify and 273 mitigate threats in cyber-relevant time<sup>3</sup>. Organizations should choose formats that are widely adopted,
- readily extensible (i.e., new data elements or features can be incorporated with minimal engineering and
- design effort), scalable, and secure. Standardized formats are often highly expressive and support a wide-
- 276 range of data elements; organizations should focus on using a manageable subset of data elements that
- 277 provide maximum interoperability and the greatest value.

# Organizations should enhance their cybersecurity posture and maturity by augmenting local data collection, analysis, and management functions using information from external sources.

280 By enhancing its local data collection and analysis capabilities, an organization can gain a more complete

- understanding of its systems and networks, and is able to make better use of the information that is
- available from external sharing partners. Correlating this data with information received from external
- sources and sensors can enhance data collected within an organization. Through the aggregation and
- analysis of information from internal and external sources the organization can build richer context about activities on its networks, identify campaigns, or better detect blended threats (i.e. threats that use
- 285 activities on its networks, identify campaigns, or better detect blended threats (i.e. threats that use 286 multiple methods of attack). This enrichment process allows ambiguous data to be transformed into
- 287 actionable information.

 <sup>&</sup>lt;sup>2</sup> See the *Framework for Improving Critical Infrastructure Cybersecurity* for additional information, <u>http://www.nist.gov/cyberframework/upload/cybersecurity-framework-021214.pdf</u>
 <sup>3</sup> The term *cyber-relevant time* is a relative value that is based on the attack speed of the adversary. If an attack is unfolding then

<sup>&</sup>lt;sup>3</sup> The term *cyber-relevant time* is a relative value that is based on the attack speed of the adversary. If an attack is unfolding then the network defender must implement response actions at the same speed or faster. This concept is discussed in greater detail in "Active Cyber Defense: A Vision for Real-Time Cyber Defense", MJ Herring, KD Willett, Journal of Information Warfare, Volume 13, Issue 2, April 2014.

# Organizations should define an approach for adaptive cybersecurity that addresses the full cyber attack life cycle.

- 290 Organizations should engage the adversary throughout the cyber attack life cycle and develop and deploy
- 291 defensive measures that detect, limit, or prevent reconnaissance, delivery of malicious payloads, and the
- execution of exploits that allow an adversary to establish or maintain a persistent presence on an
- 293 organization's systems or networks. Organizations should acquire cyber threat intelligence from both
- internal and external sources and use it to disrupt the adversary's cyber attack life cycle.

# Organizations should ensure that the resources required for ongoing participation in a sharing community are available.

- 297 Participation in an information sharing community may require an organization to commit personnel;
- deliver training; and provide hardware, software, services and other infrastructure needed to support
- 299 ongoing data collection, storage, analysis, and dissemination. Organizations must have a sustainable
- 300 approach that provides the resources needed for ongoing participation to achieve sustained benefits from
- 301 information sharing activities.

# Organizations should protect sensitive information by maintaining an ongoing awareness of information security, vulnerabilities, and threats.

- 304 Organizations should implement the security controls necessary to protect its sensitive information,
- enforce its information sharing rules, and ensure that information received from external sources is
- 306 protected in accordance with applicable data sharing agreements. Organizations should maintain an
- 307 ongoing awareness of information security, existing vulnerabilities, and threats in the operational
- 308 environment to support organizational risk management decisions.<sup>4</sup>

#### 309 Organizations should establish the foundational infrastructure necessary to maintain its

# 310 cybersecurity posture and clearly identify the roles and responsibilities for installing, operating,

#### 311 and maintaining these capabilities.

- 312 Organizations should have basic asset, vulnerability, and configuration management capabilities in place
- to ensure that the organization can actively monitor and manage the hardware and software residing on its
- 314 networks and ensure that vulnerabilities are patched in a timely manner.
- 315
- 316
- 317

<sup>&</sup>lt;sup>4</sup> NIST SP 800-37, *Guide for Applying the Risk Management Framework to Federal Information Systems: A Security Life Cycle Approach* and SP 800-39, *Managing Information Security Risk: Organization, Mission, and Information System View* address the concept of information security risk management from the organization-level, mission/business process-level and the information system-level. NIST SP 800-137, *Information Security Continuous Monitoring (ISCM) for Federal Information Systems and Organizations* is intended to assist organizations in the development and implementation of an ISCM program.

#### 318 **1.** Introduction

Cyber attacks are increasing as evidenced by reports from governments describing the security breaches to their computer systems. Further evidence comes from major corporations that have reported similar successful incursions. In addition, it is likely that many intrusions are undetected, go unreported, or have never been made public. As a consequence, criminal groups cause substantial losses to individuals and businesses and adversaries acquire valuable intellectual property and government secrets. All of these

- actions have a negative effect on the economic well-being and national security of the United States.
- 325 Among the challenges business and governments face is the need for a high degree of interconnectivity.
- 326 The issue is such interconnectivity can allow attacks to spread quickly. To defend against cyber attacks, it
- 327 is important for a defender to have timely access to relevant, actionable threat intelligence and the ability
- to act on that intelligence. This threat intelligence includes indicators (i.e., an artifact or observable that
- 329 suggests that an attack is imminent, that an attack is underway, or that a compromise may have already 330 occurred); the TTPs of an adversary; and recommended actions to counter an attack. Attackers often use
- similar strategies, tools, and methods against multiple organizations; therefore, it is important for
- 332 organizations to share information with their peers.
- 333 When an organization identifies and successfully responds to a cyber attack, it acquires information that
- can be used by other organizations that face the same or similar threats. When information is shared,
- threatened organizations have access to threat intelligence provided by peer organizations and are able to
- rapidly deploy effective countermeasures and detect intrusion attempts. As a result, the impact of a
- 337 successful cyber attack can be reduced.

#### 338 **1.1 Authority**

- 339 The National Institute of Standards and Technology (NIST) developed this document to further its
- statutory responsibilities under the Federal Information Security Management Act (FISMA) of 2002,
   Public Law 107-347.
- 342 NIST is responsible for developing information security standards and guidelines, including minimum
- 343 requirements for federal information systems, but such standards and guidelines shall not apply to
- 344 national security systems without the express approval of appropriate federal officials exercising policy
- 345 authority over such systems. This guideline is consistent with the requirements of the Office of
- 346 Management and Budget (OMB) Circular A-130, Section 8b(3), Securing Agency Information Systems, as
- analyzed in Circular A-130, Appendix IV: Analysis of Key Sections. Supplemental information is
- 348 provided in Circular A-130, Appendix III: Security of Federal Automated Information Resources.
- 349 Nothing in this publication should be taken to contradict standards and guidelines made mandatory and
- 350 binding on federal agencies by the Secretary of Commerce under statutory authority. Nor should these
- 351 guidelines be interpreted as altering or superseding the existing authorities of the Secretary of Commerce,
- 352 Director of the OMB, or any other federal official.
- This guideline has been prepared for use by federal agencies. It may also be used by nongovernmental organizations on a voluntary basis and is not subject to copyright, though attribution is desired.

#### 355 **1.2 Purpose and Scope**

- This publication provides guidance that is intended to help organizations share information related to computer security incidents, communicate and coordinate with external groups, and manage the impact of
- 358 the incidents on their organizations as well as the wider community. This document explores information

- 359 sharing architectures, examines how the maturity of an organization's cybersecurity capabilities affects its
- 360 participation in a sharing community, and presents specific considerations for participation in an
- 361 information sharing community. The guidance in this publication applies primarily to organizations that
- are familiar with the incident response life cycle presented in NIST SP 800-61, have some basic incident
- 363 response capabilities in place, and are interested in exchanging information with other organizations.

### 364 **1.3 Audience**

- 365 This document is for computer security incident response teams (CSIRTs), system and network
- administrators, security staff, technical support staff, chief information security officers (CISOs), chief information officers (CIOs), computer security program managers, and others who are responsible for
- 368 preparing for, or responding to, security incidents.

#### 369 **1.4 Document Structure**

- 370 The remainder of this document is organized into the following sections and appendices:
- Section 2 discusses the benefits of information sharing and incident coordination as well as the challenges facing organizations as they implement these types of programs. In addition, this section describes the fundamental concepts associated with incident coordination and information sharing including: (i) the cyber attack life cycle; (ii) threat intelligence; (iii) information sharing architectures; and (iv) formal and informal sharing communities.
- Section 3 identifies the characteristics of organizations that have mature cybersecurity capabilities.
   The maturity of the organizations shapes their ability to effectively participate in incident
   coordination and threat sharing organizations. Individual organizations can perform a self-assessment,
   identify gaps, and define a plan to improve their organization's cybersecurity capabilities.
- Section 4 identifies the key activities involved in implementing an incident coordination and
   information sharing capability. These activities are grouped by: (i) establishing sharing relationships;
   (ii) participating in sharing relationships; and (iii) maintaining sharing relationships. The section also
   provides guidance on how to protect shared information throughout the information life cycle.
- Section 5 presents the general recommendations made in the publication.
- Appendix A contains computer security incident response scenarios that show how sharing threat
   intelligence and coordinating a response to incidents increases the efficiency and effectiveness of the
   organizations involved and enhances their network defense by leveraging the cyber experience and
   capabilities of their partners.
- Appendix B contains an alphabetical list of terms and their associated definitions
- **Appendix C** provides an alphabetical list of acronyms used and their expansion
- Appendix D lists resources that may be helpful in establishing and maintaining an incident response capability.
- **Appendix E** is the document change log.

394

#### **2.** Incident Coordination and Information Sharing Overview

396 In today's active threat environment, effective incident detection and response is an ongoing challenge for 397 organizations. Information sharing and coordination provides a means of increasing the effectiveness of 398 an organization's cybersecurity capabilities. Through collaborative incident response, organizations forge 399 sharing partnerships that provide access to threat intelligence and tools that might otherwise be 400 unavailable. Using these shared resources, organizations are able to enhance their network security 401 posture by leveraging the knowledge, experience and capabilities of their partners. Allowing one 402 organization's detection to become another's prevention is a powerful paradigm that can advance the 403 overall security of organizations that actively share and coordinate. Threat information exchanged within 404 communities organized around industry sector (or some other shared characteristic) can be particularly 405 beneficial because the member organizations often face adversaries that use common TTPs that target the 406 same types of systems and information.

- 407 Attacks may be part of coordinated campaigns targeting related industries or organizations by adversaries
- 408 using sophisticated tools and techniques that are difficult for a single organization to detect or defend
- 409 against. An organization whose threat horizon is limited to the activities that occur on their own systems
- and networks may be unaware of targeted attacks against their industry sector, technology stack, or the
- 411 specific information that they possess. These attacks, when successful, are often quickly commoditized
- 412 and directed against other organizations. An organization can gain greater awareness of the larger threat
- landscape by establishing the communication channels, data sharing agreements, and automation
   necessary to share information in advance of an incident. These preparations enable the organization to
- 414 necessary to share information in advance of an incident. These preparations enable the organi
- act decisively throughout the cyber attack life cycle.
- 416 Network defense is an intrinsically collaborative undertaking that is most effective when organizations
- 417 coordinate and work together to face well-organized, capable adversaries. Coordination consists of
- 418 multiple organizations communicating, cooperating, and exchanging information before, during, or after
- an incident in order to achieve common goals. Organizations can use shared information such as
- 420 indicators, tactics, and tools to develop proactive defense strategies that focus on predicting an
- 421 adversary's next move.

422 Organizations seeking to participate in sharing relationships need to be able to manage both the

- information they publish and the information they receive through all stages of the information life cycle.
  The life cycle of information, as described in OMB Circular No. A-130<sup>5</sup>, consists of the following six
  phases:
- 425 phases:
- 426 Creation or Collection: generating or acquiring information
- **Processing:** aggregating, transforming, correlating, and classifying information
- **Dissemination:** publishing and distributing information to authorized recipients
- 429 Use: applying information to support organizational decision-making
- 430 Storage: short and long-term retention of information in file systems, content management systems, databases, or other repositories
- **Disposition:** implementing and enforcing policies for the retention and disposal of information

<sup>&</sup>lt;sup>5</sup> OMB Circular A-130, Transmittal Memorandum #4, *Management of Federal Information Resources*, http://www.whitehouse.gov/sites/default/files/omb/assets/omb/circulars/a130/a130trans4.pdf

433 The processes, guidelines, and agreements put in place for information sharing and coordination should

- address each of the information life cycle phases. The life cycle is an ongoing process that directly
- 435 supports the generation, enrichment, maturation, and exchange of information between organizations.

#### 436 **2.1 Benefits of Information Sharing and Coordination**

Incident response activities often include communication and interactions between a variety of
organizations. By working together, these organizations can build and sustain the trusted relationships
that are the foundation of secure and responsible information sharing and coordination. The benefits of
collaboration throughout the incident response lifecycle include:

- Shared Situational Awareness. Information sharing and coordination enables organizations to leverage the collective knowledge, experiences, and analytic capabilities of their sharing partners, thereby enhancing the defensive capabilities of both organizations. Each member of a cybersecurity community of interest can profit from the knowledge and experience of other community members. Even a single contribution—a new tool or a description of an intrusion artifact—can increase the awareness and security of the entire community.
- Enhanced Threat Understanding. By developing and sharing threat intelligence, organizations gain a more complete understanding of the threat environment and are able to tailor and deploy security controls, countermeasures, detection methods, and corrective actions based on observed changes in the threat environment.
- Knowledge Maturation. When raw intelligence in the form of seemingly unrelated observations is
   shared and analyzed, it can be correlated with other data sets to build robust sets of indicators that are
   associated with a specific incident or threat and impart valuable insights into the relationships that
   exist between indicators.
- Greater Defensive Agility. As cybersecurity technologies advance, adversaries continually adapt
   their TTPs to counter the protective and detective measures implemented by network defenders.
   Organizations that possess the agility to rapidly detect and respond to changes in the adversary's
   TTPs can shift from reactive to proactive cybersecurity strategies.
- Improved Decision Making. Organizations that are able to consume and act on shared information are generally able to make decisions with greater speed and confidence. When adversaries are better understood, it is sometimes possible to anticipate their actions and deploy defensive measures before they act.
- Efficient Handling of Information Requests. Information sharing and coordination is an essential activity when reporting or investigating cybersecurity incidents that are criminal in nature.
   Organizations that have the processes, tools, and trained personnel in place to exchange information are better prepared to handle such information requests that arise and understand ensure that the computers and artifacts involved in the incident are treated as evidence and should be handled in a manner that preserves the chain of custody.
- Rapid Notifications. In the event an incident results in the release of information about another party (the victim), organizations are typically required to notify their affected customers or business partners. Government agencies and some industry sectors are subject to regulations that levy specific requirements for reporting of cybersecurity incidents. Organizations that understand their notification requirements and have notification procedures, contact information, and communications channels in place are able to rapidly disseminate breach notifications to affected customers or business partners. Appropriate sharing capabilities may be used, at least in part, to support these requirements.

# 476

# 477 2.2 Challenges to Coordination and Sharing

478 While there are clear benefits to sharing information, there are also a number of challenges to effective 479 sharing and collaboration that must be considered.

 Legal and Organizational Restrictions. An organization's executive and legal teams may restrict the types of information that the organization can share. Restrictions may include limits on the types of information and the level of technical detail provided. Such restrictions are appropriate when they address legitimate business, legal, or privacy concerns; but the imposition of unwarranted or arbitrary restrictions may diminish the quality and timeliness of shared information.

- Risk of Disclosure. Knowledge of an adversary's TTPs is advantageous to a network defender but sharing of this information may put the contributor at risk by exposing the protective or detective capabilities of the organization and result in threat shifting by the adversary<sup>6</sup>. Additionally, disclosure of sensitive information, such as Personally Identifiable Information (PII), intellectual property, trade secrets, or other proprietary information can result in financial loss, violation of NDA's or other sharing agreements, legal action, and loss of reputation. Organizations should manage these risks using an appropriate risk management strategy.
- Preserving Privacy. Organizations may openly participate in information sharing communities, but still require that their contributions remain anonymous. This lack of disclosure may limit the usefulness of information to others since they cannot query the source of the information or understand the information's original context and provenance.
- Producing Information. Organizations seeking to produce information must have the necessary
   infrastructure, tools, and training to do so. While basic incident data (e.g., indicators, vulnerabilities)
   is relatively easy to produce; information such as an adversary's motives and TTPs generally requires
   greater effort.
- Consuming Information. Organizations must also have the infrastructure needed to access external sources and incorporate the information provided it into local decision-making processes. Information received from external sources has value only to the extent that an organization is equipped to act on the information.
- Interoperability. Standardized data formats and transport protocols help facilitate the interoperability
   needed for the secure, automated exchange of incident data between organizations, repositories, and
   tools, but agreement on formats and protocols requires careful analysis of costs and benefits.
- Classification of Information. Information received from government sources may be marked as
   classified information, making it difficult for an organization to use. It is also expensive and time consuming for organizations to request and maintain the clearances needed for ongoing access to

<sup>&</sup>lt;sup>6</sup> According to NIST SP 800-30, *Guide for Conducting Risk Assessments*, threat shifting is the response of adversaries to perceived safeguards and/or countermeasures (i.e., security controls), in which adversaries change some characteristic of their intent/targeting in order to avoid and/or overcome those safeguards/countermeasures. Threat shifting can occur in one or more domains including: (i) the time domain (e.g., a delay in an attack or illegal entry to conduct additional surveillance); (ii) the target domain (e.g., selecting a different target that is not as well protected); (iii) the resource domain (e.g., adding resources to the attack in order to reduce uncertainty or overcome safeguards and/or countermeasures); or (iv) the attack planning/attack method domain (e.g., changing the attack weapon or attack path).

- 510 classified information sources. In addition, many organizations employ non-U.S. citizens who are not 511 eligible to hold security clearances and are not permitted access to classified information<sup>7</sup>.
- Establishing Trust. Trust relationships form the basis for information sharing, but can be time
   consuming to establish and maintain. Ongoing communication, through regular in-person meetings,
   phone calls, or social media can help accelerate the process of building trust.

#### 515 **2.3 Cyber Attack Life Cycle**

516 The attacks perpetrated by adversaries are growing in scale, scope, complexity, and frequency. Reactive

517 defense strategies are not suitable for dealing with the advanced persistent threats that leverage

518 sophisticated tools, zero-day exploits, and advanced malware to compromise systems and networks.

519 While vulnerability and configuration management continue to be an important part of an organization's 520 defensive strategy, these practices cannot fully address the threat posed by persistent adversaries who use

advanced intrusion techniques. Although it is not feasible to fully predict adversary behavior, a cyber

522 attack life cycle model can provide a simple, but useful abstraction for analyzing potential threats. Each

523 phase in the cyber life cycle is an opportunity for a network defender to take action against an adversary.

524 By using a cyber attack life cycle, in concert with both internal and external threat intelligence, network

525 defenders can craft proactive incident response strategies that focus on disrupting the adversary earlier in

526 the life cycle (i.e., before an exploit has occurred).

527 A number of the cyber attack life cycles exist, including Lockheed Martin's "Cyber Kill Chain<sup>®"8</sup> (shown

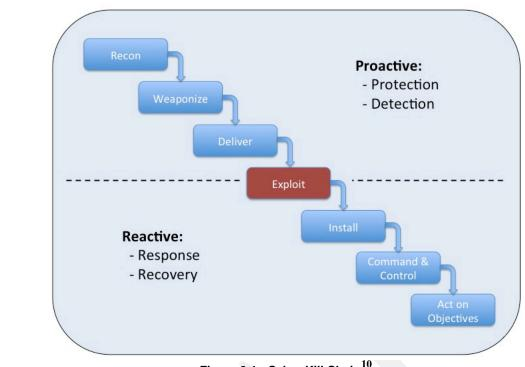
in Figure 2-1) and the attack phase steps presented in NIST SP 800-115<sup>9</sup>. Figure 2.1 depicts 6 phases of a

- 529 cyber attack:
- Phase 1—Reconnaissance: Adversary identifies and selects a target(s).
- Phase 2—Weaponize: Adversary packages an exploit into a payload designed to execute on the targeted computer/network.
- **Phase 3—Deliver:** Adversary delivers the payload to the target system(s).
- **Phase 4—Exploit:** Adversary code is executed on the target system(s).
- Phase 5—Install: Adversary installs remote access software that provides a persistent presence within the targeted environment or system.
- Phase 5—Command and Control: Adversary employs remote access mechanisms to establish a command and control channel with the compromised device.
- Phase 6—Act on Objectives: Adversary pursues intended objectives (e.g., data exfiltration, lateral movement to other targets)

<sup>&</sup>lt;sup>7</sup> Executive Order 12968, Access to Classified Information, http://www.gpo.gov/fdsys/pkg/FR-1995-08-07/pdf/95-19654.pdf

<sup>&</sup>lt;sup>8</sup> "Cyber Kill Chain" is a registered trademark of Lockheed Martin.

<sup>&</sup>lt;sup>9</sup> The attack phase steps presented in NIST SP 800-115, *Technical Guide to Information Security Testing and Assessment: A Security Life Cycle Approach* are presented in the context of a penetration testing activity, but the activities described are similar to those that would be performed by an actual adversary. This publication is available at http://csrc.nist.gov/publications/nistpubs/800-115/SP800-115.pdf







543 As depicted in Figure 2-1, proactive network defense (i.e., "above the line") consists of deploying 544 protective and detective measures that disrupt an adversary before an exploit has been successfully 545 executed. By recognizing and engaging the adversary during the reconnaissance, weaponization, and 546 delivery phases of the cyber attack life cycle, network defenders are able to deploy mitigations or take 547 some other course of action to ensure that mission-critical assets are protected prior to an adversary successfully executing an exploit. Reactive network defense (i.e., "below the line") relies on the 548 549 organizations ability to detect the presence of an adversary on their networks and systems and craft an 550 effective response and recovery strategy. Regardless of where interdiction occurs within the kill chain, the 551 network defender must perform a retrospective analysis of the threat across the cyber attack life cycle to ensure that the response was effective. This analysis should include identifying indicators, determining 552 553 where in the cyber attack life cycle these indicators were observed, and correlating these indicators with 554 other threat intelligence. By understanding how an adversary operates over the cyber attack life cycle a 555 network defender may be able to devise more effective defensive strategies. Examples of such defensive

556 strategies and techniques, and where they can be applied within the cyber kill chain are described below:

557 Reconnaissance. Perform monitoring and analysis of NetFlow, darknet, and passive DNS data to • 558 detect and investigate common network reconnaissance patterns such as port scans or probes. Employ 559 anti-reconnaissance measures such as redirecting an attacker to a network black hole or by blocking 560 specific IP addresses or domains.

Weaponize. Develop, deploy, and refine high-fidelity signatures based on analysis of artifacts 561 562 observed in malware payloads. Signature-based detection methods are generally fragile; adversaries can evade detection through minor modification to an exploit. By performing a more in-depth 563 564 analysis of captured malware artifacts, more accurate and lasting detection signatures can be created.

<sup>&</sup>lt;sup>10</sup> Intelligence-Driven Computer Network Defense Informed by Analysis of Adversary Campaigns and Intrusion Kill Chains, http://www.lockheedmartin.com/content/dam/lockheed/data/corporate/documents/LM-White-Paper-Intel-Driven-Defense.pdf

565and additional techniques can be selected and used, to identify new malware and variants of existing566malware.

- Deliver. Understand the tools and techniques that an adversary uses to deliver malicious payloads and develop and deploy detective and protective measures that disrupt the adversaries deliver channels.
   These measures could be a technical (e.g., blacklisting of a site associated with a "watering hole"
   attack) or procedural (e.g., just-in-time awareness training for emerging threats).
- Exploit. Counter zero-day attempts by deploying defenses that help prevent attackers from injecting code into a running program, exploiting buffer overflow conditions, injecting operating system commands, or using access control weaknesses to gain greater system access. Organizations can also employ advanced threat modeling to characterize their attack surface and use fuzz testing to expose vulnerabilities in likely attack vectors.
- Install. Expose and actively respond to recently-installed malware by employing host and network based intrusion detection signatures and tools such as file integrity checking, rootkit detection, and
   configuration change monitoring.
- Command and Control. Establish baselines of normal network and device activity and configure
   internal networks to detect anomalous inbound and outbound network traffic and changes in user and
   device behaviors. Monitoring against a baseline provides a means of detecting beaconing (i.e.,
   outbound traffic on regular intervals) that may be associated with interactions with a command and
   control server.
- Act on Objectives. Deploy advanced data loss prevention solutions to detect abnormal data access,
   evasion techniques, and data exfiltration attempts to prevent unauthorized transmission or copying of
   sensitive data.
- 587 To mount an active defense, an organization should seek to understand an adversary's TTP within the 588 cyber attack life cycle and possess and make use of detailed threat intelligence that is relevant, timely, and 589 accurate. Information sharing among comparable organizations is an effective method for developing this 590 level of intelligence. By observing an adversary's targets, activities, and behaviors over an extended time 591 period a set of known TTPs can be developed for that adversary. Sharing this information with other 592 defenders may enable those defenders to acquire valuable insights into an adversary's strategies and 593 overall plans, thereby increasing the defender's ability to anticipate an intruder's behavior and develop a 594 more vibrant and effective defense.

# 595 **2.4 Threat Intelligence**

596 Threat intelligence is a vital part of network defense and incident response. Organizations gather 597 intelligence about the active threats to their environment and implement targeted defensive measures, 598 both tactical and strategic. Threat intelligence includes information about threats, TTPs, and devices that 599 adversaries employ; the systems and information that they target; and any other threat-related information 500 that provides greater situational awareness to the network defender and incident responder. Effective 501 threat intelligence exhibits the following characteristics:

• **Timely.** Intelligence should be rapidly delivered (i.e., ideally at wire speed), with minimal latency and provide sufficient opportunity for the recipient to anticipate the threat and prepare a suitable response. The timeliness of intelligence is context-dependent (i.e., cyber-relevant) and needs to take into account the volatility of the threat, the speed of attack, and the capabilities and TTPs of the adversary. Some decision cycles may require that tactical intelligence be delivered within seconds or

- 607 minutes to counter a fast-moving adversary, other threats may be more slow-moving and deliberate 608 and can be effectively addressed using intelligence that is hours, days, or even months old.
- Relevant. Threat intelligence should have applicability within the recipient's operating environment,
   address threats that the organization is likely to face, attacks they are likely to see, and describe
   adversaries that the recipient is likely to encounter. Recipients of threat intelligence should perform a
   risk analysis to determine the degree of risk associated with a particular threat.
- Accurate. The threat intelligence should be correct, complete, and unambiguous. Inaccurate or
   incomplete information may prevent critical action, incite unnecessary action, result in an
   inappropriate response, or instill a false sense of security on the part of the recipient.
- Specific. Threat intelligence should depict the incident or adversary at a level of detail that addresses
   the salient facts about the threat, allows the recipient to understand how the threat may affect them,
   and allows them to evaluate possible courses of action.
- Actionable. Threat intelligence should ideally identify actions the recipient can take to counter the
   threat or provide sufficient information and context to allow the recipient to develop a suitable
   response to the threat.
- 622 Organizations should not only share information about successful intrusions, but also information about 623 intrusion attempts — regardless of whether the intrusion actually succeeded. Sources of information 624 include darknet servers (i.e., servers configured to capture traffic destined for unused address space or 625 unallocated IP addresses), firewall, and IDS/IPS logs. Reports of attempted intrusions are often deemed 626 less sensitive because sharing partners cannot readily draw conclusions about organization vulnerabilities 627 or security resources from the information provided. Since information about attempted intrusions 628 generally requires less sanitization and analysis, it can often be shared and acted on by the recipient more 629 quickly.
- 630
- There are many sources for cyber threat intelligence; organizations can collect and develop intelligence internally or acquire it externally through sharing communities, open sources, business partners; industry
- sector peers, product vendors, commercial cyber threat intelligence services, customers, law enforcement
- 634 agencies, or other incident response teams.
- 635
- 636 Any insights regarding the motives and goals of the adversary are extremely valuable and should be
- 637 documented. Personal relationships with trusted individuals or organizations are excellent sources of
- 638 information, with the caveat that informal relationships may not be an enduring source of threat
- 639 intelligence because individuals may move to other organizations or take on a new role within their
- 640 current organization that no longer affords them access to the information that was previously shared.
- 641 Internal threat intelligence sources include intrusion detection or protection systems, security information
- and event management products, antivirus software and file integrity checking software alerts; and
- operating system, network, service, and application logs<sup>11</sup>. The internal threat intelligence and related
- artifacts that are gathered should be retained and shared with partners as permitted by organizational
- 645 policy.
- 646 Threat intelligence can also be acquired through sharing communities organized around industry sectors
- such as financial, electricity, or health. Organizations that operate within a specific sector should consider
- 648 joining an established sector sharing community or, if none exist, consider forming one with other sector

<sup>&</sup>lt;sup>11</sup> See NIST SP 800-61, *Computer Security Incident Handling Guide*, Section 3.2.3, for additional information on common sources of precursors and indicators.

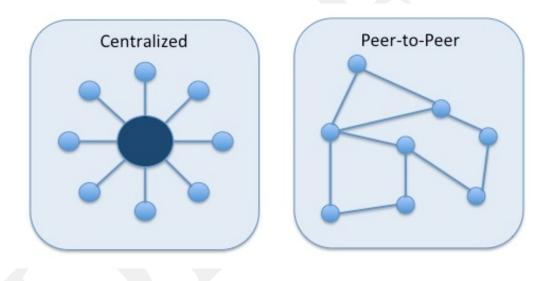
- 649 peers. Organizations that operate in the same sector often have similar missions, operational
- environments, and data and often face the same threats and adversaries. In addition to industry sector
- groups, there are other communities that serve local, regional, and federal law enforcement; state and
- local governments; emergency responders, and other affiliations (see Appendix D for information on
- some incident response organizations).

There are many Internet-accessible open source threat intelligence outlets that publish indicators of

- 655 compromise, blacklists, malware and virus information, spammer lists, and other information regarding
- emerging threats. Information originating from these sources may need to be manually collected and
- analyzed; a process that is time-consuming, labor-intensive, and potentially error-prone. Organizations
- that are unable or unwilling to take on such an effort may want to consider the use of a commercial cyber
- threat service provider that offers similar threat intelligence and other value-added capabilities for a fee.

# 660 2.5 Information Sharing Architectures

- 661 Most sharing communities exchange information using some variant of the following basic information-
- sharing architectures: (i) centralized; and (ii) peer-to-peer shown in Figure 2-2. The characteristic,
- benefits and challenges of each of these approaches are further explored in Sections 2.5.1 and 2.5.2.



664 665

Figure 2-2: Information Sharing Architectures

666 The information sharing requirements for a community help determine the architecture that is most 667 suitable. Some communities may benefit from a centralized approach; others may choose to exchange 668 information directly among peers; still others may employ an approach that incorporates features and 669 characteristics of both. When selecting an architecture for a sharing community, the following key factors 670 should be considered:

- The characteristics, trustworthiness, capabilities, and composition of the participants
- The level of commitment of government, member organizations, and sponsors to support the community
- The type and sensitivity of information that will be shared
- The required frequency, volume, and speed of information distribution

# 676

### 677 2.5.1 Centralized Architecture

678 The centralized architecture is commonly described as a "hub-and-spoke", where a central "hub" serves 679 as a repository or clearinghouse for information that it receives from the "spokes" (i.e., participating 680 members) or other sources. Information provided to the hub by participating members is either directly 681 forwarded to other community members (i.e., without any additional processing) or the hub may enhance 682 the information in some way and then distribute it to designated community members. The enhancements performed by the hub may include aggregation and correlation of information from multiple sources, 683 684 sanitization, de-attribution, enrichment of information by providing additional context, or trending and 685 analysis that identifies common trends, threats, and malicious activity within the larger community.

- 686 Sharing communities based on this architecture usually establish formal data sharing agreements that
- 687 stipulate what information can be shared, who it can be shared with, whether attribution is allowed, and
- the level of detail permitted. Information received by the central repository may be quite detailed,
- 689 voluminous, and contain data elements that would enable attribution. The repository's summarization,
- 690 sanitization and distribution processes should handle data in accordance with the data sharing agreements
- and provide abstracted, unattributed summary information to the sharing community as required. Central
- 692 repositories that receive frequent, high volume submissions may choose to automate aspects of the
- 693 summarization and sanitization process.
- 694 The benefits conferred by a hub-and-spoke architecture are largely determined by the services performed
- by the hub. The services provided by the central hub vary by community; some hubs may simply broker
- the information exchange, others may perform additional processing to enrich the information. In a hub-
- and-spoke community the central hub services can include consuming, aggregating, correlating,
- analyzing, validating, sanitizing, distributing, and archiving information from a multitude of sources.
- Hubs that use open, standard data formats and transport protocols alleviate the need for participants to
- adopt multiple formats and protocols to exchange information with other community members.
- Additionally, participants have fewer connections to manage once a connection to the hub exists,
- 702 community members are connected to each other through the hub infrastructure.
- 703 The cost of the hub infrastructure is typically covered through membership or service fees paid by
- community members. If these fees are too high, they may present a barrier to entry and preclude
- organizations from participating in the community. A potential drawback to this architecture is that the
- information exchange system is entirely dependent on the hub's infrastructure, making it vulnerable to
- 707 system failures, delays (e.g., due to network congestion, processing backlog, or other resource
- contention), or compromise at the hub. Though the time sensitivity of information varies, when the hub is
- not functioning or performance is degraded, all members of the sharing community are affected. A final
- consideration is that the hub, as a repository of threat intelligence, becomes an attractive target for attack.

# 711 Federal Government Response Teams

- 712 The hierarchical hub-and-spoke architecture (i.e., where security incidents are reported to centralized
- hierarchies within the government) is widely used within the Federal government. Figure 2-3 depicts a
- notional hub-and-spoke reporting structure for incident response teams operating across the Federal
- 715 government and within specific departments and agencies. In this example, response teams participate as
- both a hub (to subordinate organizations) and a spoke (to a parent organization), depending upon where
- the team resides within the reporting hierarchy. In the Federal government, information flows from the
- agencies to the United States Computer Emergency Readiness Team (US-CERT) and/or the Industrial
- 719 Control Systems Cyber Emergency Response Team (ICS-CERT). In the DOD, information flows from

- the combatant commands, services, agencies, and field activities to United States Cyber Command
- 721 (USCYBERCOM). USCYBERCOM coordinates with the US-CERT and ICS-CERT on cybersecurity
- incidents, intelligence, and reporting involving the  $DoD^{12}$ .

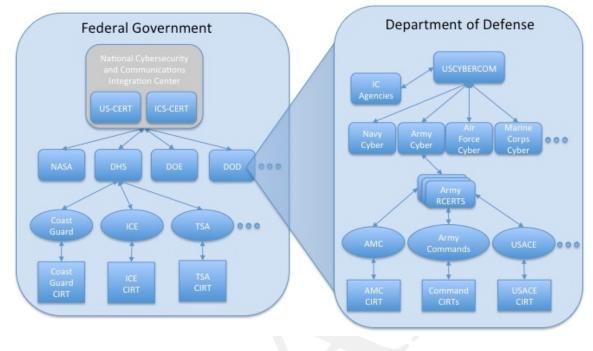


Figure 2-3: Notional Federal Government Hub-and-Spoke Hierarchical Incident Reporting

#### 726 Information Sharing and Analysis Centers

723 724 725

727 Another example of the hub-and-spoke model is the Information Sharing and Analysis Center (ISAC)

activities. Presidential Decision Directive-63 (PDD-63), published in 1998, describes ISACs as centers

for collecting, analyzing, sanitizing, and distributing information from the private sector to industry and

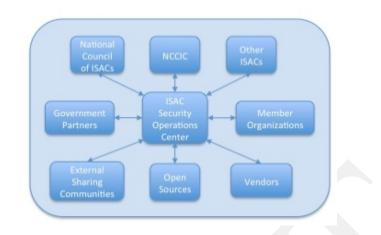
government. ISACs may also disseminate data from the government to the private sector. The private
 sector participants determine the design and functions supported within the ISAC, with advice and

assistance from the Federal Government. Participation in an industry ISAC is voluntary. The National

733 Council of ISACs identifies 17 member ISACs<sup>13</sup>.

<sup>&</sup>lt;sup>12</sup> Chairman of the Joint Chiefs of Staff Manual (CJCSM) 6510.01B, Cyber Incident Handling Program, 10 July 2012

<sup>13</sup> http://www.isaccouncil.org/memberisacs.html



734

735

Figure 2-4: Notional ISAC Hub-and-Spoke Incident Reporting Model

736 In the notional ISAC model, illustrated in Figure 2-4, an ISAC Security Operations Center shares

incident, vulnerability and threat information with a variety of sources, including member organizations,

government partners, external sharing communities, vendors, and other ISACs. For example, a public or
 private electrical utility company can join the Electrical Sector ISAC (ES-ISAC) and share information on

incidents and intelligence with that specific ISAC. The ES-ISAC would then share that information with

741 North American Electric Reliability Corporation (NERC), other ISACs, and the Federal government.

# 742 2.5.2 Peer-to-Peer Architecture

Rather than routing data through a central hub, peer-to-peer participants share directly with each other.

Since no hub is present, each organization is responsible for consuming, aggregating, correlating,

analyzing, validating, sanitizing, protecting, and exchanging information with their peers. The

- information that is exchanged between peers is limited to the data acquired, analyzed, and disseminated
- by the participants. The dynamics of information exchange (e.g., security, speed, and frequency) will vary

according to the requirements and abilities of the communicating peers.

749 In a peer-to-peer relationship, trust is directly established with individual peers rather than brokered

through a central repository. Based on the level of trust established and the type of information being

exchanged, an organization may choose to share with a specific community member, a designated group

- of recipients, or with all peers. Peer-to-peer trust is based on the belief that peers support a common
- mission, respect the established sharing rules, and demonstrate a willingness participate in reciprocalsharing.

755 The peer-to-peer architecture offers many benefits: (i) Peer-to-peer participants share directly with each

other (i.e., no intermediary such as the hub); this provides great agility and allows information to be

rapidly distributed as the receiver gets the information directly from the source. (ii) Peer-to-peer

architectures generally demonstrate greater resiliency since information is available through multiple

communication channels and there is no central hub that represents a potential single point of failure or

760 high-value target of attack.

The peer-to-peer architecture has some drawbacks including: (i) Peer-to-peer implementations that do not

remploy standard methods of information exchange are difficult to scale since peers must support multiple

formats and protocols (ii) As the number of peer-to-peer sharing partners grows, the operating costs of

- 764 managing numerous connections, data (e.g., consuming, aggregating, correlating, analyzing, validating,
- sanitizing, protecting, and exchanging), and trust relationships can grow exponentially.

- 766 Information exchanges between an organization and its Internet service provider (ISP), hosting provider,
- business partner, industry sector peers, law enforcement agencies, and other incident response teams and
- personnel often consist of peer-to-peer interactions. Such sharing, though not orchestrated through a
- sharing community, is nonetheless an important component of an effective incident response capability.

#### 770 2.5.3 Hybrid Implementations

- 771 The two architectures previously described, are sometimes often in hybrid implementations that combine
- characteristics of both hub-and-spoke and peer-to-peer. Both centralized and decentralized P2P
- implementations exist. In a centralized peer-to-peer implementation, a central server(s) may be used for
- resource discovery, to broker requests, or as a trusted 3<sup>rd</sup> party for authentication. In a purely
- decentralized implementation, participants manage all aspects of their interactions with community peers.
- An organization, for example, might exchange low-level intrusion indicators using a peer-to-peer
- architecture but send high-level incident reports to a central hub. Another scenario involves sending the
- same information directly to individual group members, as well as to the central hub. Such an approach
- enables both an effective tactical response (i.e., rapid action on time-sensitive data through direct, joint
- sharing) and makes use of the hub's ability to gather, combine, and analyze data received from multiple
- 781 members to craft longer term strategies and courses of action. While the use of a hybrid approach may be
- advantageous in some cases, it can also increase costs and be more difficult to implement and operate.

#### 783 **2.6 Formal vs. Informal Communities**

- Information sharing communities exhibit varying degrees of formality. Some of the characteristics of
   formal and informal communities are presented below.
- 786 Informal sharing communities are generally self-organizing groups that operate through voluntary
- 787 cooperation. Membership is mutable (i.e., no formal fixed membership), sometimes anonymous, and the
- 788 members maintain full autonomy with minimal central coordination. These communities use informal 789 data sharing agreements (i.e., rules of conduct rather than legally binding instruments) that establish the
- 790 basic parameters for sharing information with the community.
- 791 Participants in an informal community publish information to a repository on a voluntary, ad hoc basis
- and are responsible for ensuring that content submitted to the repository is suitable for sharing. The
- repository operators maintain the repository but generally make no assertions regarding the quality and
- accuracy of the data contained within the repository; trust in the information is based on the reputation of
- the submitter. Organizations that wish to consume information subscribe to specific data sources hostedby the repository (e.g., email, RSS feed).
- Formal sharing communities are often organized around a common characteristic (e.g. industry sector)and have official membership requirements that may define:
- Eligibility for institutions (e.g., specific industry sector)
- Eligibility for individuals (e.g., must have enterprise-wide security responsibilities)
- Nomination or sponsorship requirements (i.e., brokered trust)
- Probationary membership period
- Required organizational cybersecurity capabilities

- 804 Membership in such communities is generally fixed with minimal volatility in the membership rosters.
- 805 Information exchange within the community is governed through SLAs, NDAs, and other agreements.
- 806 Some communities collect an annual membership fee to cover the services and administrative costs of the
- 807 community. These fees vary by community and the fee structure is sometimes tiered, providing for
- 808 different levels of membership based on the organization type or size.

#### 809 2.7 Recommendations

- 810 The key recommendations presented in this section are summarized below:
- 811
- Leverage the knowledge, experience, and capabilities of sharing partners to exchange threat
   intelligence, mitigation strategies, and tools, to enhance the cybersecurity posture of participating
   organizations and reduce the overall cost of cyber attacks.
- Establish and maintain information sharing relationships to enhance the organization's situational
   awareness and to foster a proactive approach to incident response.
- Use a cyber attack life cycle as a framework for observing and understanding an adversary's actions
   and for defining an active defense strategy that makes effective use of information available through
   both internal and external sources throughout the life cycle.
- Share information about intrusion attempts (regardless of whether the intrusion actually succeeded)
   rather than information about a specific intrusion. Intrusion attempt information is less sensitive and
   requires less sanitization and analysis; therefore it can be shared more quickly.
- Different sharing architectures exist for the sharing of information (e.g., centralized, peer-to-peer), as
   a participant in an information sharing community, understand both the benefits and drawbacks of
   these architectures.
- Seek out threat intelligence sources that provide information that is timely, relevant, accurate,
   specific, and actionable.

828

#### 829 3. Understanding Current Cybersecurity Capabilities

830 Organizations should regularly assess the maturity of their cybersecurity capabilities and identify

831 opportunities to enhance their overall security posture through information sharing and coordination. The

purpose of this section is to describe the characteristics of a mature cybersecurity capability and a process

by which an organization might become both a consumer and producer of actionable threat intelligence.

#### 834 **3.1** Characteristics of Mature Cybersecurity Capabilities

835 The maturity of an organization's cybersecurity practices is determined by its ability to establish and

maintain an operational culture and the infrastructure necessary to actively manage cybersecurity risk. An

organization must understand the cybersecurity threats to its systems, assets, data, and capabilities and
 prioritize its efforts, consistent with its risk management strategy and business needs. An organization

should develop and implement protective measures that mitigate the impact of a potential cybersecurity

should develop and implement protective measures that intrigate the impact of a potential cybersecurity incident, deploy capabilities that enable the timely detection and response to cybersecurity incidents, and

be able to rapidly restore capabilities or services that were impaired due to a cybersecurity incident.

842 An organization should move from informal, ad hoc, reactive cybersecurity approaches where the

843 organization operates in isolation to formal, repeatable, adaptive, proactive, risk-informed practices where

the organization coordinates and collaborates with partners; such an approach is described in the

845 Cybersecurity Framework.<sup>14</sup> The Cybersecurity Framework describes a process by which an organization

846 can efficiently manage cybersecurity risk by selecting security controls that are consistent with the

847 organization's risk management processes, legal/regulatory requirements, business/mission objectives,

and organizational constraints. Security operations personnel should use information that originates from

both internal and external sources to develop and deploy effective protective measures, detect network

reconnaissance and attacks, identify threats, vulnerabilities, and indicators of compromise; and respond

and recover from cyber attacks. Organizations that have high-performing security personnel in place are

better poised to leverage sharing and coordination opportunities.

853 By participating in information sharing relationships an organization has access to a more extensive

collection of cyber threat intelligence that can be used to help bolster its defenses. However, an

855 organization that participates in sharing relationships does not thereby reduce or alleviate the need to

deploy its own cybersecurity capabilities; it must still develop the local expertise and infrastructure to

produce internal threat intelligence and to act on the information that it receives from external sources.
 Sharing and coordination is effective only if the recipient can act the information being shared;

Sharing and coordination is effective only if the recipient can act the information being shared;
 information is actionable when an organization possesses the core capabilities through which shared

860 information can influence its detection, analysis, response, and recovery efforts. For example, shared

threat intelligence that contains data elements, such as the IP addresses of a known or suspected

adversary, is helpful only if the organization is monitoring IP addresses, has the ability to apply this

863 information to a sensor device, and can identify what end points in the computer network were impacted.

864 In another example, an organization may receive threat intelligence reporting that a compromise can be

detected by observing the presence of a specific system artifact or a configuration setting holding a certain

value. If the organization has no means of monitoring system artifacts or configuration settings, the

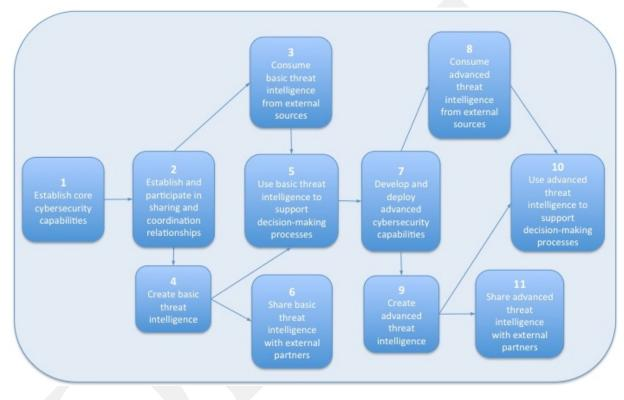
shared information has no immediate value to the organization. Without core cybersecurity capabilities in

<sup>&</sup>lt;sup>14</sup> The Cybersecurity Framework Tiers describe the degree to which an organization's cybersecurity risk management practices exhibit these characteristics (e.g., risk and threat aware, repeatable, and adaptive). See the *Framework for Improving Critical Infrastructure Cybersecurity* for additional information, <u>http://www.nist.gov/cyberframework/upload/cybersecurity-framework\_021214.pdf</u>

- 868 place, sharing and coordination provides minimal benefit to an organization, since the information
- 869 received is not actionable.

# 870 **3.2 Consumer, Producer, and Capability Evolution**

- 871 Often, entrants to a sharing community are primarily consumers of threat intelligence rather than
- 872 producers of information. Sharing communities benefit from the dynamic and symmetric exchange of
- information, so an organization should seek to evolve from being a consumer only to become both a
- consumer and producer of threat intelligence. By producing threat intelligence, an organization gains
   greater expertise, helps other organizations more effectively respond to threats in their environment, and
- 875 greater expertise, helps other organizations more effectively876 fosters trust with other community members.



877 878

Figure 3-1: Notional Information Sharing Process

Figure 3-1 illustrates a process by which an organization can progress from an organization that initially
possesses a set of core cybersecurity capabilities to become a more mature organization that consumes,
creates, and shares cyber threat intelligence. The steps in this progression are described below:

- Establish core cybersecurity capabilities<sup>15</sup>. An organization should deploy the infrastructure and
   processes necessary to support the core cybersecurity capabilities required to participate in
- processes necessary to support the core cybersecurity capabilities required to participate in
   information sharing and collaboration activities. These core capabilities include a monitoring
- 885 infrastructure that is capable of supporting basic event and incident detection, analysis, and response

<sup>&</sup>lt;sup>15</sup> The Computer Security Division's (CSD) Computer Security Resource Center (CSRC) facilitates broad sharing of information security tools and practices, provides a resource for information security standards and guidelines, and identifies key security web resources to support users in industry, government, and academia.

- efforts. Examples are implementing boundary network monitoring capabilities such as an intrusion
  detection system (IDS) or a network-based antivirus (AV) appliance using vendor-provided
  signatures, and monitoring and responding to the alerts issued by these devices.
- Establish and participate in sharing and coordination relationships. An organization should
   identify external sources of information that could be used to augment existing internal threat
   intelligence and enter into information sharing and coordination relationships. Section 4 of this
   document describes the process for establishing, participating, and maintaining information sharing
   relationships.
- 894
   3. Consume basic threat intelligence from external sources. An organization should establish the infrastructure, processes, and training necessary to consume basic threat intelligence (e.g., simple indicators such as IP addresses, domains) from its sharing partners. External threat intelligence sources could include commercial, sector-based, or open source vulnerability, threat, and signature feeds.
- Kereate basic threat intelligence. An organization should establish the infrastructure, processes, and training necessary to produce basic threat intelligence and disseminate it, as appropriate, to sharing partners.
- 5. Use basic threat intelligence to support decision-making processes. An organization should
  integrate the threat intelligence received from both internal and external sources into its current
  incident response processes and capabilities. For example, an organization might deploy enhanced
  IDS signatures, expand monitoring and assessment activities, or block IP addresses/ports based on the
  threat intelligence it possesses. The organization should use the threat intelligence to help prioritize
  response operations, enhance detection capabilities, and to develop and deploy effective courses of
  action.
- Share basic threat intelligence with external partners. An organization should establish the
   infrastructure, processes, and training necessary to disseminate basic threat intelligence, as
   appropriate, to sharing partners.
- 912 7. Develop and deploy advanced cybersecurity capabilities. In some cases, external sources will 913 possess threat intelligence that an organization has no means of consuming or acting on because of 914 lack of infrastructure or expertise. In such cases, the threat intelligence is available only after the 915 organization has expanded the scope of monitoring (e.g., monitor new sources or additional data 916 elements or more frequently), performed skills development, or deployed more capable security tools. 917 For example, the organization's host-based monitoring product may not be configured to (or able to) 918 examine specific system artifacts and settings of interest. In addition, as an organization begins to 919 engage more fully with its community peers, relationships grow and trust can be established which 920 can help foster technical exchanges. Examples of advanced capabilities are establishing a forensics 921 team that performs detailed network and computer forensics and malware analysis; deploying 922 defensive capabilities such as honeypots, honeynets, and detonation chambers; or implementing 923 advanced analytics and visualization functions that help expose an adversary's TTPs.
- 8. Consume advanced threat intelligence from external sources. An organization should establish the
   infrastructure, processes, and training necessary to consume advanced threat intelligence (e.g., TTPs,
   NetFlows) from its sharing partners.
- 927 9. Create advanced threat intelligence. An organization should establish the infrastructure, processes,
  928 and training necessary to produce advanced threat intelligence (e.g., TTPs, malware artifacts). As an
  929 organization develops new threat intelligence sources and new analysis techniques, they gain the

- expertise needed to create and publish advanced threat intelligence and the ability to perform a moredetailed and sophisticated analysis of incident data.
- 10. Use advanced threat intelligence to support decision-making processes. An organization should
  integrate the advanced threat intelligence received from both internal and external sources into its
  current incident response processes and capabilities. The use of advanced threat intelligence may
  allow the network defender to engage the adversary earlier in the attack life cycle and to deploy
  countermeasures or corrective actions that disrupt, delay, or prevent the adversary from achieving
  their goals.
- 938 11. Share advanced threat intelligence with external partners. Organizations that produce advanced
   939 threat intelligence possess information that may benefit others and should share it with others when
   940 possible. By acting as both a producer and publisher of information the organization is able to
   941 contribute new or enriched threat intelligence to the community.

#### 942 **3.3 Managed Security Services Providers Considerations**

- An organization's cybersecurity capabilities (core or advanced) may, in some cases, be implemented and
   maintained by a Managed Security Service Provider (MSSP). An organization may use a MSSP to
- 945 provide capabilities that cannot be practically or cost-effectively developed in-house. MSSPs offer a
- 946 variety of cybersecurity services and expertise that can be used to augment and enhance an organization's
- 947 security capabilities.
- 948 There are many approaches to using MSSPs, and the degree to which an organization depends on an
- 949 MSSP for their information sharing and incident coordination varies. Some organizations may choose to
- 950 outsource all cybersecurity operations, while others only specific components or capabilities. Small to
- 951 medium sized organizations may use an MSSP or a turnkey solution when the personnel and skills
- necessary to perform a task are not readily available within the organization, or in cases where the desired
- 953 services can be provided by a MSSP at a lesser cost. When selecting a MSSP, the following factors
- should be considered:
- 955 The MSSP should be engaged with information sharing communities and have ready access to actionable threat intelligence.
- The MSSP service level agreement (SLA) should clearly describe the responsibilities of the parties
   entering into the agreement and establish a dynamic, adaptive cybersecurity strategy that utilizes
   information received from both internal and external sources.
- An organization that relies on an MSSP to provide some portion of its cybersecurity operations needs to integrate the MSSP-provided capabilities with the organization's internal cybersecurity capabilities and support the exchange of threat intelligence between the organization and the MSSP.

# 963 **3.4 Capabilities Self-Assessment**

When considering incident coordination and sharing opportunities, an organization should determine if they have the capabilities necessary to effectively engage in these communities. The maturity of an organization's cybersecurity capabilities can be evaluated through an informal self-assessment. The selfassessment helps an organization better understand the maturity of its cybersecurity capabilities, which in turn helps determines its readiness to coordinate and share with external partners. For the purposes of the self-assessment process, maturity is defined at three levels: (i) underlying foundations and infrastructure; (ii) core cybersecurity capabilities; and (iii) advanced cybersecurity capabilities.

#### 971 **3.4.1** Underlying Foundation and Infrastructure Capabilities

- 972 Participation in an information sharing and incident coordination may require changes to an
- 973 organization's policies and procedures, technology deployments, and personnel training. An organization
- 974 must establish the groundwork and infrastructure necessary to maintain its cybersecurity posture and
- 975 clearly identify the roles and responsibilities for installing, operating, and maintaining these capabilities.
- 976 The underlying foundation and infrastructure, at a minimum, includes:
- Organizational Structure for Incident Coordination. An organization should have policies in place that: (i) define the management structures, roles, responsibilities, and authorities conferred to incident response team personnel; (ii) describe handoff and escalation procedures between team members and teams; (iii) identify the primary and backup communication mechanisms that allow incident response personnel to effectively coordinate with both internal and external stakeholders.
- Asset, Vulnerability and Configuration Management. An organization should have rudimentary
   asset, vulnerability, and configuration management capabilities in place to ensure that the
   organization can actively monitor and manage the hardware and software residing on its networks and
   ensure that vulnerabilities are patched in a timely manner.
- Log and Alert Collection. An infrastructure that supports the enterprise-wide collection of relevant log data and alerts generated by security products. The collection capability should provide wide coverage of the enterprise's computer network infrastructure; allow new log data sources to be incorporated with minimal effort; and allow the security analyst to change the type of data collected, the frequency of collection, or to discontinue the collection of certain data elements altogether.
- Log and Alert Search and Retrieval. Organizations should consider the use of a security
   information and event management solution that aggregates, analyzes, and correlates log and alert
   data and provides situational awareness for incident response personnel and network defenders and
   allows them to search and retrieve log and alert data and use the data to detect malicious activity,
   protect systems and data, and support incident response and recovery efforts.
- Response Tools. An organization should have the infrastructure and tools necessary to effectively
   contain, eradicate, and recover from a cyber incident. This includes tools and infrastructure for
   containment (e.g., sandbox network), digital system forensics, malware removal, and current system
   backups to support recovery efforts.
- 1000 **3.4.2 Core Cybersecurity Capabilities**
- Organizations that have the foundational infrastructure in place should monitor their infrastructure and
   establish a baseline for normal user, system, and network activities. By establishing a baseline, sensors
   can be configured to raise alerts when observed behaviors and activities significantly depart from the
   established baseline or exceed established thresholds for reporting.
- 1005 Core cybersecurity capabilities include the ability to:
- Deploy, configure, monitor, and update sensors. An organization should have host-based sensors capable of collecting information regarding the status of processes, ports, files, services, hardware, software, and configuration settings on endpoint systems, and should have network-based sensors capable of active/passive monitoring of network activities to provide enhanced situational awareness. Operations personnel should review and respond to the alerts generated by these sensors and update the signature files and configuration of these devices to address false positives/negatives and to address emerging threats.

- Manage log data. An organization should generate, collect, aggregate, and manage relevant log,
   alert, and event information from across the enterprise. An organization may use a dedicated logging
   server, log management software, or a Security Information and Event Management product to allow
   the efficient collection, aggregation, analysis, and storage of log data.
- Document, prioritize, and manage incidents. An organization should have incident response
   procedures in place that document the incident handling process. These procedures should cover all
   phases of the incident response life cycle.
- Perform basic network traffic forensics. An organization should possess the tools (e.g., sniffer), log data and expertise necessary to correlate and analyze network events; identify common adversary techniques such as port scanning, probing, and IP address spoofing; and should possess a basic understanding of how adversaries use specific ports, protocols, and services to stage attacks.
- Coordinate with system/information owners. An organization should have processes and communication mechanisms in place that allow incident response personnel to effectively communicate with the owners of systems and information during an active incident. The owners may need to be consulted when response decisions may cause a service disruption or have some other operational impact.

#### 1029 **3.4.3** Advanced Cybersecurity Capabilities

1030 The distinctions between basic and advanced defensive capabilities are primarily based on the depth of 1031 analysis being performed and the role that information sharing and incident coordination plays in 1032 cybersecurity activities. Organizations practicing advanced cybersecurity capabilities are distinguished by

- 1033 their ability to:
- **Conduct "deep dive" digital forensics analysis of a compromise**. Advanced digital forensics includes the use of a full suite of tools, tactics, and procedures including:
- 1036 Analysis of non-volatile data such as computer media, hard drives, USB sticks, and DVDs/CDs.
- 1037 Analysis of volatile data including random access memory (RAM), running processes, open ports, open files, and network connections.
- 1039 Export, analysis, and identification of malware and associated artifacts
- 1040 Advanced packet capture analysis and network activity reconstruction
- 1041 Dissecting network traffic and identify and export items of interest including command and 1042 control traffic and malware
- 1043 Engaging in network traffic flow analysis (e.g. NetFlow)
- Actively collect, produce, use, and share threat intelligence. An organization should be actively engaged in the sharing of threat intelligence by:
- 1046 Participating in coordination and sharing groups and forums
- 1047 Acquiring and using threat and vulnerability information from external sources
- 1048 Active coordination among computer network defenders, analysts, and operators
- 1049 Using threat intelligence to drive sensor configuration and signature generation
- 1050-Facilitating the production and sharing of threat intelligence within the organization and with1051external partners

- Develop threat intelligence that reveals an adversary's TTPs, behaviors, and motives. An advanced organization may seek to expose an adversary's TTPs through:
- 1054 Malware capture, inspection, sanitization, and analysis
- The use of a detonation chamber to explode files of interest (e.g., PDF, Word documents) for the purposes of malware and exploit detection, generally in temporary virtual environments
- 1057 The deployment and monitoring of honeynets and honeypots
- Use knowledge management practices to enrich data, mature knowledge, and inform
   cybersecurity decision-making. An organization should develop and effectively use actionable
   information by:
- 1061 Constantly refreshing and adapting defensive capabilities based on emerging threat intelligence
- 1062 Using the knowledge of an adversary's TTPs to impede their progress, contain them, or prevent them from achieving their objectives
- 1064 Using threat intelligence to inform the configuration of sensors, analysis platforms, and defensive measures
- 1066

#### 1067 **3.4.4 Information Sharing Capabilities**

- 1068 To consume and publish threat intelligence, an organization must demonstrate the ability to:
- Coordinate the exchange of threat intelligence. An organization should have the communication channels and business procedures in place that allow them to facilitate the exchange of information with both internal and external stakeholders.
- Appropriately handle sensitive or classified information. An organization should have the infrastructure and access control policies in place to preserve privacy and to ensure that sensitive information is afforded the required degree of protection.
- Normalize or transform information. An organization should have the ability to perform the data transformations necessary to make use of data received from external sources. These transformations may include, time synchronization, filtering, or rendering the information in alternate forms or formats.
- Ingest information from external threat intelligence sources. An organization should have the infrastructure and processes in place to ingest, store, and analyze the threat intelligence that it receives. Insufficient network, input/output, or processing capacity may result in information loss, data quality issues, and delays.
- Produce and publish threat intelligence. An organization should have the infrastructure and processes in place to produce and publish actionable threat intelligence.
- Acquire actionable threat intelligence. An organization must be able to acquire and use the threat intelligence from internal and external sources to:
- 1087 Inform the development of signatures for intrusion sensors
- 1088 Identify new artifacts and search terms during forensic analysis
- 1089 Drive the configuration of honeypots and honeynets
- 1090 Shape the tuning strategy for sensors and other monitoring instrumentation

1091

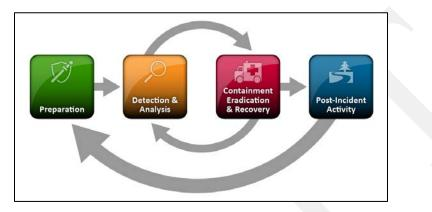
1094

#### 1092 **3.5 Recommendations**

- 1093 The key recommendations presented in this section are summarized below:
- An organization should have, or develop, the underlying foundation and infrastructure in place to support information sharing and coordination activities
- An organization should seek out external information sources and enter into various information sharing and coordination relationships as their cybersecurity capabilities mature.
- An organization should consume information from external sources and apply the information to enhance their existing internal incident response capabilities
- An organization should expand their internal data collection, perform more sophisticated analysis,
   and begin to develop and publish their own indicators
- An organization may consider the use of an MSSP or outsourcing arrangement when the personnel and expertise necessary to perform a task are not readily available within the organization, or in cases where developing or maintaining a specific security capability in-house is not financial feasible
- An organization should perform routine self-assessments to identify opportunities for improved cybersecurity practices and more effective information sharing
- 1108
- 1109

#### **4.** Establishing, Maintaining, and Using Information Sharing Relationships

- 1111 As defined in NIST SP 800-61, incident handling is structured as a four-phase life cycle: i) preparation;
- 1112 ii) detection and analysis; iii) containment, eradication, and recovery; and iv) post-incident activity,
- 1113 illustrated in Figure 4-1. Information sharing and coordination may occur in any or all of these phases.
- 1114 This section describes how an organization can establish, participate in, and maintain incident
- 1115 coordination and information sharing relationships throughout the incident response life cycle.



1116 1117

#### Figure 4-1: Incident Response Life Cycle

1118

#### 1119 **4.1 Establishing Sharing Relationships**

- 1120 When launching an information-sharing program, the following planning and preparation activities are 1121 necessary to help ensure the success of the initiative:
- 1122 Defining the goals, objectives, and scope of information sharing
- 1123 Conducting an information inventory
- 1124 Establishing information sharing rules
- 1125 Joining a sharing community
- 1126 Supporting an information sharing capability
- These preparatory information-sharing activities are explored in greater detail in the following sub-sections.

#### 1129 **4.1.1** Defining the Goals, Objectives, and Scope of Information Sharing

- 1130 The first step in establishing an information sharing relationship is to set forth basic goals and objectives
- 1131 that describe what the organization hopes to accomplish. This need not be an onerous process; it is simply
- a matter of stating the desired outcomes of information sharing. In framing the information sharing
- 1133 initiative, the organization should also establish the general scope of the effort by identifying the
- 1134 resources (e.g., information, services, capabilities) that the organization could share, the resources that the

organization needs, the general conditions under which sharing is permitted, and potential sharingpartners.

1137 When establishing the initial parameters for information sharing, it is important to obtain approval from 1138 the management and legal teams (i.e., those with the authority to enter into commitments) and the support

- 1139 of key organizational stakeholders (i.e., those who will satisfy these commitments). Management
- 1140 commitment and authorization is generally easier to obtain when it can be demonstrated how information
- sharing helps to better protect the organization's critical assets, its reputation, and the well being of its
- 1142 customers, employees, and business partners. The leadership team plays an integral role and is
- 1143 responsible for providing continued oversight for the information coordination and sharing activities and
- 1144 for ensuring that resources are available to achieve specific objectives related to the organization's 1145 information sharing goals. The program's goals, objectives, and scope should be reevaluated and adjusted
- 1146 as needed, as mission or business requirements, priorities, technology, and regulations change.
- 1147 Information sharing and coordination initiatives often require the participation of stakeholders from
- 1148 different internal organizational units. The stakeholders should possess a sound collective knowledge of
- 1149 cybersecurity operations; organizational business processes, procedures, and systems; and the ability to
- 1150 promote and support information sharing and collaboration within their functional units. The roles,
- responsibilities, and authorities (both scope and duration) of the stakeholders should be well understood,
- 1152 enabling decisive action before, during, and after an incident. Handoff and escalation procedures should
- 1153 be in place to allow the effective transfer of authority and flow of information to key decision makers
- 1154 throughout the incident response life cycle. The specific authorities given to team members should be
- enumerated; describing both the internal actions (e.g., empowered to add rules to an organization's
- firewall or temporarily disable specific systems or applications during an incident) and external
- 1157 collaboration (e.g., permission to share designated types of information with a specified sharing
- 1158 community, such as the US-CERT, law enforcement, legal teams, or the media) that team members are
- 1159 permitted to perform.
- 1160 When possible, dedicated resources should be assigned to key leadership roles within the incident
- 1161 coordination and information sharing team, providing a trusted, consistent point of contact (POC) for
- 1162 internal and external sharing partners since high rates of personnel turnover can adversely affect the
- 1163 dynamics of sharing communities  $^{16}$ .

# 11644.1.2Conducting an Information Inventory

- 1165 An organization initiating a sharing and collaboration effort should perform an inventory that identifies
- 1166 information that supports key business functions (e.g., financial, employee, or customer data that may
- 1167 contain PII; intellectual property) and security operations (e.g., security alerts, logs, analysis results, threat
- 1168 intelligence). Information should have an assigned owner who serves as the organizational point of
- 1169 contact for the information and is responsible for determining its sensitivity, the level of protection
- 1170 required, and for managing it throughout the information life cycle.
- 1171 The inventory should identify the physical location (i.e., the geographic location of the server or storage
- 1172 media) and logical location (i.e., the network on which it resides) of the information. The inventory
- should identify how the information is stored; either as structured, machine-readable data (e.g., extensible
- 1174 markup language (XML), comma-separated values (CSV), JavaScript Object Notation (JSON)) or as
- 1175 unstructured data that has no pre-defined format (e.g., email message body, free text and images on web

<sup>&</sup>lt;sup>16</sup> Merminod, V., Rowe, F., and Te'eni, D. *Knowledge Sharing and Knowledge Maturation in Circles of Trust: The Case of New Product Development*, 33<sup>rd</sup> International Conference on Information Systems, 2012

- 1176 pages, business documents). The format of the information plays a significant role in determining the ease
- and efficiency of information exchange, analysis, and use. Information stored using open, machine-
- readable, standard formats can generally be more readily accessed, searched, and analyzed. As the
- 1179 number of sharing partners, frequency of sharing, and data volumes increase the need for standard data
- 1180 formats and interoperable protocols becomes more pronounced.
- 1181 The inventory of information that supports security operations may include information derived from
- 1182 multiple sources within the organization including, IDSs, firewalls, antivirus software, and application
- 1183 logs. Specific data types and elements commonly of interest to incident handlers and network defenders
- 1184 include:
- 1185 IP addresses and domain names
- 1186 URLs involved with attacks
- Simple Mail Transport Protocol (SMTP) headers, email addresses, subject lines, and contents of emails used in phishing attacks
- Malware samples and artifacts
- 1190 Adversary Tactics, Techniques, and Procedures (and effectiveness)
- 1191 Response and mitigation strategies
- 1192 Exploit code
- 1193 Intrusion signatures or patterns
- Packet captures of attack traffic
- 1195 NetFlow data
- 1196 Malware analysis reports
- 1197 Campaign/actor analyses
- 1198 Disk and memory images

1199 The information inventory is useful in a number of ways: (i) network defenders are able to develop 1200 prioritized monitoring and analysis strategies that focus on protecting the organization's most important 1201 information assets, (ii) an organization's resources can be more effectively allocated, (iii) ownership of information within the organization is formally established, (iv) information security analysts gain a better 1202 1203 understanding of the likely value of the data source and the amount of effort required to acquire the 1204 information, (v) the organization is able to identify, understand, and document the information that is 1205 produced and consumed as part of business-specific workflows, (vi) the inventory can be used to develop 1206 guidelines, procedures, and mechanisms for information exchange.

- 1207 As part of the inventory process, organizations consider how existing information sources might be used
- 1208 more effectively. For example, could information that the organization currently possesses be enhanced
- 1209 through additional analysis, through more frequent collection, or by aggregating and correlating
- 1210 information with other sources? Another consideration is to determine if incident response activities and
- 1211 defensive capabilities are adequately served by current sources of information. Any observed gaps should
- 1212 be documented and addressed through enhancements to local data collection capabilities, updates to

- 1213 policy, or through external information sources as needed. The information inventory, once initially
- 1214 created, should be regularly updated to ensure that it is current, complete, accurate, and readily available.

# 1215 **4.1.3 Establishing Information Sharing Rules**

1216 Organizations should work with information owners, key management personnel, and the organization's

1217 legal team to establish and vet the rules governing the handling of sensitive information. This review 1218 should focus on identifying the general types of information that the organization may want to share with

1218 an incident response community and determining its sensitivity based on the risks of sharing the

1220 information inside and outside of the organization. Such risks may include, revealing the organization's

- network architecture and defensive capabilities to an adversary, exposing intellectual property, or the
- inadvertent release of PII.

# 1223 **4.1.3.1 Information Privacy**

From a privacy perspective, one of the key challenges with sharing incident information is the potential for unauthorized disclosure of PII<sup>17</sup>. In the context of internal sharing, unauthorized disclosure could be disclosure to people who, by virtue of their job functions, would not typically have access to that PII in the normal ensure of husiness. They are performing a lacitized function in terms of addressing

the normal course of business. They are performing a legitimate business function in terms of addressing the incident, but access to PII may not be truly necessary to adequately investigate the incident. For

example, in conducting a forensics review of a hard drive, an analyst may review a file containing a list of

1229 example, in conducting a forensics review of a hard drive, an analyst may review a file containing a list of 1230 employees that are under investigation for workplace hostility. The analyst does not have a need to know

about the investigation, but may have a need to review the file for threat indicators associated with it.

Generally, threat information that is shared externally is focused on actionable information for other

1233 organizations and should not contain PII.

Table 5.1 introduces various types of incident data, provides specific examples of each data type, and briefly discusses some of the sensitivity and privacy considerations when handling each type of data.

Type of Incident Data	Incident Data Elements	Sensitivity Considerations	Privacy Considerations <sup>18</sup>
Network Indicators	URLs, domains, IP addresses, script file names	Generally, information about the attackers is deemed less sensitive than information about the victim, so it can often be more readily shared. Before releasing information, the organization should consider the potential net intelligence- gain/loss. (e.g., a public	Attackers may possess personal information gleaned from open sources, acquired through social engineering techniques, or acquired from previous successful attacks (i.e., from a compromised system)

<sup>&</sup>lt;sup>17</sup> OMB Memorandum 07-16 defines PII as information which can be used to distinguish or trace an individual's identity such as their name, social security number, or biometric records, alone, or when combined with other personal or identifying information which is linked or linkable to a specific individual, such as date and place of birth, or mother's maiden name. OMB Memorandum 10-22 further states that "the definition of PII is not anchored to any single category of information or technology. Rather, it requires a case-by-case assessment of the specific risk that an individual can be identified by examining the context of use and combination of data elements. In performing this assessment, it is important for agencies to recognize that non-PII can become PII, whenever additional information is made publicly available, in any medium and from any source that, when combined with other available information, could be used to identify an individual." NIST SP 800-122 includes a slightly different definition of PII that is focused only on the security objective of confidentiality and not privacy in the broad sense. Definitions of PII established by organizations outside of the federal government may vary based on the consideration of additional regulatory requirements. The guidance in this document applies regardless of the definition of PII by organizations.

<sup>18</sup> The PII confidentiality impact level as discussed in NIST SP 800-122 is a useful tool for gauging sensitivity of PII.

### GUIDE TO CYBER THREAT INFORMATION SHARING (DRAFT)

Type of Incident Data	Incident Data Elements	Sensitivity Considerations	Privacy Considerations <sup>18</sup>
		announcement that attacks are originating from a particular IP address will likely result in the adversary simply launching their attacks from an alternate IP address.)	
Packet capture	Network packet headers and payloads	Shared samples should filter on malicious traffic	Unencrypted or decrypted packets may contain PII such as logon credentials, financial information, health information, security investigation information, or information submitted via web forms
Phishing Email samples	Employee email	Email headers may contain infrastructure information such as internal IP address or hostnames	Consider anonymizing email samples and removing any sensitive information that is not relevant to incident responders
Webproxy logs	Logs of an organization's web activity, possibly including full URL's and parameters passed in requests	Log data may reveal business partner associations and contain logon credentials, portions of financial transactions, and other activities captured in URL parameters	Log data may contain PII regarding personal and business activity such as logon credentials, ID numbers used in URL parameters
Network traffic / "NetFlow"	NetFlow records provide a connection history between two IP addresses, including the time, duration, protocols used, number of packets exchanged, and number of bytes exchanged.	Generally less sensitive, though some organizations may not want to share full connection history and may "zero-out" low order bits in the IP addresses so that it is not possible to identify the network subnet.	NetFlow data may provide insight into employee behaviors or conditions that are not relevant to the investigation (e.g., access to websites about medical conditions)
Malware samples	Some artifacts associated with malware (e.g., log or staging files) may contain sensitive information from the victim's system.	Generally not considered sensitive, though proper handling, storage and encrypted transport should be used.	Context dependent based on a particular user's business and personal use of the resources that generate those artifacts

1236

1237

#### Table 5-1: Commonly Used Incident Data

The type of PII that may appear in incident data is situation-dependent, but the requirement to protect PII 1238 1239 remains. To ensure adequate protection of PII in incident data, it is important to include the organization's 1240 privacy official in planning and development of an incident response program. Incident response policies 1241 and procedures should incorporate guidance from the organization's privacy official so that they address requirements for handling PII during incident response, including whether and how to share that 1242 information internally and externally. For example, incident response processes may include steps for 1243 1244 identifying the incident data types that contain or are likely to contain PII similar to the table above and 1245 acceptable measures for addressing privacy risks associated with those data types.

- 1246 When practicable, PII that is not relevant to investigating or addressing the incident should be redacted
- 1247 from incident data (e.g. working from a copy of incident data that has been scrubbed of known PII fields).
- 1248 Education and awareness activities are critical to ensuring incident response and sharing teams understand
- how to recognize and safeguard PII that is commonly encountered within the organization and are  $\int \frac{1}{2} \int \frac{1}{2} \frac{1}{2}$
- 1250 familiar with procedures for handling of PII.<sup>19</sup>
- 1251 An organization may benefit from integrating security and privacy incident and breach response
- 1252 processes, as the processes are mutually supportive. Often times, incident response teams are in the
- 1253 position to first know when a security incident is also a privacy incident or breach. Privacy breaches carry
- 1254 an additional set of privacy requirements that must be addressed in close coordination with the
- 1255 organization's privacy official.<sup>20</sup>

# 1256 **4.1.3.2 Information Sensitivity**

1257 When participating in an information sharing community, it is sometimes necessary to share data

1258 collected from the business-critical computers and networks; data that could possibly contain sensitive

- 1259 information. It is therefore important that an organization document the circumstances under which
- 1260 information sharing is permitted by evaluating the risks of disclosure, the urgency of sharing, the
- trustworthiness of the information sharing community, and the methods available to safeguard shared
- 1262 information.
- 1263 The information owner, management, and legal teams should adjudicate all sharing decisions using

established procedures. The rules governing the sharing of information produced by the organization

1265 should be documented in local policies and procedures and expressed to external sharing partners through

1266 Memoranda of Understanding (MOUs), NDAs, Framework Agreements<sup>21</sup> or other agreements. Such 1267 agreements should established in advance of an actual incident and pre-vetted decision-making criteria

- 1268 should be in place, where possible, to control the risks of sharing while also enabling prompt coordination
- 1269 during an incident.
- 1270
- 1271 Many organizations handle information that is afforded specific protections under regulation or law.

1272 Examples of information requiring protection are privacy-related information such as PII, and information

1273 regulated under the Sarbanes-Oxley Act (SOX), the Payment Card Industry Data Security Standard (PCI

- 1274 DSS), the Health Information Portability and Accountability Act (HIPAA), the Federal Information
- 1275 Security Management Act of 2002 (FISMA), and the Gramm-Leach-Bliley Act (GLBA). An organization
- 1276 should consult its legal team and experts familiar with the various regulatory frameworks to identify
- 1277 protected classes of information within the organization.
- 1278

1279 The handling procedures established by an organization should specifically address the types of sensitive

1280 information that are likely to be encountered by incident response personnel and explicitly state the

- 1281 conditions (e.g., risk, urgency, trustworthiness of the information sharing community) under which
- 1282 management authorizes sharing of protected information, and the circumstances that require decisions be
- 1283 escalated to management. Information sharing rules are often context-dependent and require careful

<sup>&</sup>lt;sup>19</sup> For additional guidance and examples of controls for protecting PII during incident response and sharing, see the following controls in NIST SP 800-53, Rev 4: IR-1, IR-2, IR-3, IR-4, IR-5, IR-6, IR-7, IR-8, IR-10, AR-3, AR-5, DM-1, DM-2, SE-2, TR-2, UL-2.

<sup>&</sup>lt;sup>20</sup> See NIST SP 800-53, Revision 4, control SE-2, Privacy Incident Response

<sup>&</sup>lt;sup>21</sup> An example of such an agreement is the Defense Industrial Base (DIB) Cyber Security/Information Assurance (CS/IA) Program standardized Framework Agreement which implements the requirements set forth in Title 32 Code of Federal Regulations, Part 236, Section 236.4 through 236.6. See Federal Register at <u>http://www.gpo.gov/fdsys/pkg/FR-2013-10-22/pdf/2013-24256.pdf</u> for additional information.

- 1284 consideration of the nuances of the proposed sharing scenario to determine the extent or degree to which
- 1285 information should be shared. An organization's mission, legal requirements, regulatory environment,
- 1286 privacy concerns, and intellectual property considerations help shape these sharing policies. Through
- 1287 careful consideration of these factors, an organization must determine when the exchange of information 1288 is encouraged, limited, discouraged, or in some cases, forbidden. An organization may, for example,
- when a party in a lawsuit or other legal proceedings, chose not to share information that might under
- normal circumstances be readily shared. In some cases, information may be shared, but with specific
- restrictions (e.g., no attribution is permitted, specific data elements must be obfuscated before sharing).
- 1292
- 1293 These handling procedures seek to prevent the inappropriate release or mishandling of information,
- 1294 stipulate what information can be shared, when it can be shared, and how it must be protected. An
- 1295 organization's formal and informal information sharing agreements should stipulate protections consistent 1296 with approved information sharing rules. Should conditions change after a sharing agreement is in place,
- an organization should reserve the right to modify the agreement to accommodate emerging requirements.
- 1298 The documentation should be at a level of detail commensurate with organizational needs and updated at
- 1299 a frequency that does not impose an undue administrative burden. Incident responders, threat cell
- analysts, and operations personnel should, where possible, use automation to enforce information sharing
- 1301 rules to enable prompt, risk-managed, information coordination.
- 1302

# 1303 **4.1.3.3 Marking**

1304 There are a variety of ways data can be marked-up or annotated in order to communicate how a message 1305 or document should be handled, or what specific elements might be considered sensitive and suitable for

- 1306 redacting, depending on an organization's needs.
- 1307 Clear handling guidance should accompany any data that is intended for exchange. Examples of handling1308 guidance or designations are:
- For Official Use Only
- 1310 Distribution limited to first responders
- 1311 Investigation underway, do not perform queries or active reconnaissance against these indicators
- 1312 Data marking and handling procedures should be clearly documented and approved by management. The
- 1313 personnel responsible for handing data should be trained in these procedures. For some incidents or threat
- 1314 intelligence, the collection methods may be considered confidential or proprietary, but the actual
- 1315 indicators observed may be shareable. In such cases it is useful to organize reports with a so-called "tear-
- 1316 off" sheet of shareable items.

# 1317 **4.1.3.4 Procedures for Sharing and Tracking Incident Data**

- 1318 Over the course of time, an organization may face numerous attacks, participate in a large number of
- 1319 incident response efforts, and accumulate volumes of associated data. This data may be internally
- 1320 collected or may come from an external source. Tracking the source of data is important for both the
- 1321 protection of the information owners as well as for the enforcement of legal commitments such as NDAs.
- A balance must be struck between the need for rapid response and the obligations for protecting
- potentially sensitive data. When considering the capabilities of an organization's knowledgebase and datasharing processes:
- Develop a list of data types and content, such as indicators, that can be shared quickly with relatively minor review with established sharing partners.

- Develop a process for reviewing and protecting data that is likely to contain sensitive information.
- Store and track information regarding the sensitivity of data to be shared, including any relevant
   NDAs or other handling constraints.
- Track sources of data and with whom that data has been shared.

#### 1331 **4.1.4 Joining a Sharing Community**

1332 Through the previous activities, an organization can better understand the information it currently collects 1333 and analyzes, the degree to which this information can be shared, and the additional information it needs 1334 to prevent incidents from occurring and to support the incident handling life cycle when they do occur. 1335 An organization can use this understanding to identify peers and other organizations with whom 1336 coordination and information sharing relationships would be beneficial. When evaluating potential 1337 sharing partners an organization should look to sources that complement the information collected internally (e.g., provides additional context), provide actionable information (e.g., indicators that an 1338 1339 organization can readily use), and deliver information in a format and at a frequency that the organization 1340 is able to accept.

1341 An organization may consider the use of open source information repositories, commercial services,

1342 government resources, and public/private sharing communities to enhance its IT, security, and incident

handling processes. The public/private sharing communities often organize around some shared
characteristic such as a geographic or political boundary, industry sector, business interest, threat space,

1345 or other common attribute. The coordination relationships may be team-to-team, team-to-coordinating

team, or coordinating team-to-coordinating team. Potential sharing partners include: ISACs, CERTs,

1347 external CSIRTs, Product Security Incident Response Teams (PSIRTs), media outlets, security websites,

- 1348 social media, threat and vulnerability repositories, vendor alerts/advisories, commercial threat feeds,
- 1349 malware/antivirus vendors, supply chain partners, sector peers, customers, and known victims of cyber
- 1350 incidents.

1351 When choosing a sharing community consideration should be given to the type of information that is

1352 shared within the community, the structure and dynamics or the community, and the cost of entry and

1353 sustainment. When evaluating the information that is shared within the community, consider the

- 1354 following questions:
- What information does the community provide/accept?
- Is the information relevant and does it complement locally-collected information? (i.e., provides meaningful insights into your organization's threat environment)
- Is the information actionable?
- Is the information timely, reliable, and of known quality?
- What is the frequency and volume of data disseminated?
- Does the organization have the capacity to ingest/analyze/store the information?
- In addition to the information shared within the community, consideration should also be given to thedynamics of the community and its participants, including:
- What information-sharing model does the community use? (see section 2.5)

- What is the size and composition of the community? (e.g., number of participants, information producers, and information consumers)
- How active is the community? (e.g., number of content submissions/requests)
- How trustworthy are the community members?
- What are the technical skills and proficiencies of the community members?
- How are decisions made within the community?
- How is information communicated to its participants? (e.g., delivery mechanisms, formats, protocols)
- What is the cost of entry and sustainment? (e.g., commercial service offerings, resources)
- What type of sharing agreement does the community use? (e.g., formal vs. informal)
- Is the sharing agreement well aligned with organizational goals, objectives, and business rules?

1375 When evaluating potential sharing partners, a great deal can be learned by observing the dynamics of the 1376 sharing community. Conversations with current or former community members may also provide

1377 valuable insights into community dynamics and the trustworthiness of its members. The trustworthiness

1378 of a community and its constituents is manifested in a multitude of ways, including the knowledge, skills,

1379 experience, integrity, reliability, communication abilities, and level of commitment of the community's

1380 members. NIST SP 800-39, Managing Information Security Risk; Organization, Mission, and

1381 *Information System View*, describes the following trust models that can be used to establish and maintain

1382 the level of trust needed to form partnerships, collaborate, share information, or receive services.

- **Validated Trust.** One organization obtains a body of evidence regarding the actions of another organization and uses that evidence to establish a level of trust with the other organization.
- Direct Historical. The track record exhibited by an organization in the past is used to establish a
   level of trust with other organizations.
- Mediated Trust. An organization establishes a level of trust with another organization based on assurances provided by some mutually trusted third party.
- Mandated Trust. An organization establishes a level of trust with another organization based on a specific mandate issued by a third party in a position of authority.
- Hybrid Trust. An organization uses one of the previously described models in conjunction with another model(s).
- Mature sharing communities communicate regularly (e.g., using conference calls, email, portals with forums, social networking tools, and face-to-face meetings) to distribute and discuss current security threats, provide training and skills development, develop and share mitigation strategies, and define incident handling best practices. The level of maturity of the participating organizations often varies: some possess advanced monitoring, analytical, and forensic capabilities that allow them to produce
- 1398 information to share; other less mature organizations will participate primarily as information consumers.
- 1399 One mechanism for building trust is to orient the information exchange around a shared mission or
- 1400 business objective—creating a setting where members often confront common threats. This focus on
- 1401 common threats fosters greater cohesion within the community and provides greater focus. Trust can be

- 1402 further established and strengthened through face-to-face meetings between members and other events
- that help establish a level of personal rapport. Trust is also built as members share relevant technical
- 1404 insights, collaboratively build greater competency, work together to solve common problems, and lay a
- 1405 foundation to strengthen relationships through ongoing interactions with their peers.

1406 The expectations and responsibilities of the participants in these sharing relationships may be expressed in 1407 a variety of ways, including data sharing agreements, association bylaws, or other agreements. Although 1408 some information sharing communities operate informally, based on personal reputation and verbal

- agreements, others are based on more formal expressions of policy such as NDAs, SLAs, or other
- agreements. Small informal circles of trust are generally tight-knit sharing communities where reputation-
- building occurs over time through personal relationships and the demonstrated technical prowess of its members. Regardless of the degree of formality, when entering into any type of information sharing
- 1413 agreement it is important to adhere to the organization's information sharing and handling rules and
- 1414 ensure that incident coordination personnel have clear guidance regarding redistribution of information
- 1415 received from the community.
- 1416 As given in SP 800-61, having contact lists of key personnel is important when responding to an incident.
- 1417 If contact information must be supplied to a community, be sure to understand the degree of control that
- is provided over the visibility of this information to external users, community partners, and operators of
- 1419 the community (e.g., moderators, administrators). In bi-directional information sharing and coordination
- 1420 communities, the need for individual contact information may be necessary but a balance must be
- 1421 maintained between visibility, accessibility, and privacy. Participants in communities employing the hub-
- and-spoke model may not know other community members and only interact with the community's
   moderators or administrators. In addition to keeping contact information for selected peer organizations
- within an information sharing community, alternate communications mechanisms should be identified in
- 1425 case an incident compromises, disrupts, or degrades the community's primary communication channels.

# 14264.1.5Support for an Information Sharing Capability

1427 The threat intelligence that an organization receives should be applied as part of an overall computer 1428 network defense strategy, not simply in response to a known incident. An organization should have 1429 personnel, infrastructure and processes in place to collect and analyze the information from both internal 1430 and external sources. This information should be used proactively throughout the incident response life 1431 cycle to design and deploy better protective measures, to more effectively perform signature and 1432 behavior-based detection, and to inform containment, eradication, and recovery operations. An 1433 organization will incur costs related to its participation in information sharing and coordination activities 1434 but may avoid larger costs from successful attacks. It is important for an organization to approach 1435 processes and technology in a way that is sustainable based on their resourcing levels and overall goals. 1436 Human and IT resources should be applied in a way that maximizes their benefit. Once a sustainable 1437 approach is developed, it is important to ensure that adequate funding exists to cover personnel; training; 1438 hardware, software, and other infrastructure needed to support ongoing data collection, storage, analysis,

1439 and dissemination; and any membership or service fees required for participation in these communities.

# 1440 **4.2** Participating in Sharing Relationships

1441 An organization must establish operational practices that are compatible with those of the information

- sharing communities in which it is a member to make the most effective use of this additional
- 1443 information. Some practices are related to the types of information that are exchanged, the information's
- structure, the mechanisms for exchange, or semantics; others focus on the protection of information
- 1445 exchanged within the information-sharing community, or with the governance of the community.

- 1446 Participation in an information sharing community encompasses a number of related activities:
- 1447 • Engaging in on-going communication
- 1448 Implementing access control policies for shared information •
- 1449 Storing and protecting threat intelligence, incident data, corrective measures, and evidence •
- 1450 Consuming and responding to alerts and incident reports •
- 1451 Consuming and analyzing indicators, TTPs, and corrective measures/course of actions •
- 1452 Creating written records •
- 1453 Performing local data collection •
- 1454 Producing and publishing indicators, TTPs, and corrective measures/course of actions •
- 1455 Producing and publishing incident reports •
- 1456 The following sections expand on each of these activities.

#### 1457 4.2.1 **Engaging in On-going Communication**

Information sharing communities use a variety of methods for communicating, depending on the nature of 1458 1459 the information to be shared and the speed with which it must be disseminated; some methods, such as 1460 email lists or portals, make it possible to participate in a relatively passive, low-cost manner for some 1461 organizations. Other methods, such as conferences and workshops, require dedicated staff and travel. For 1462 organizations that actively produce information for other community members, communication costs are 1463 likely to be relatively higher. Communications may be event-driven, e.g., in response to the actions or 1464 behavior of an adversary, or they may be periodic, such as bi-weekly reviews, teleconferences, and annual conferences.

1465

1466 Message volume and frequency can vary widely across information sharing communities and largely 1467 depends upon the volatility of the attributes being observed, the importance that the community places on 1468 having the most current information, and the intended audience of the information. High volume sharing communities may publish summary information or digests (i.e., instead of sending individual messages, a 1469 1470 collection of messages are sent that cover a specified period of time) to reduce the frequency of message 1471 traffic. Some recipients may be seeking only summary data (e.g., rollups) and have no need for detailed 1472 information. For an organization that has recently joined an information sharing community, just keeping 1473 up may be a significant effort, particularly until the organization has developed the skillsets needed to 1474 evaluate messages received (or found on a portal). In the early phases of participation, an organization 1475 may wish to focus on studying any best-practices guidance offered by the community, observing the

- 1476 messages sent by more experienced members, and querying databases made available by the community.
- 1477 An organization's personnel should possess the technical skills needed to effectively communicate within 1478 their information sharing communities. The specialized skills required for incident handling and 1479 coordination are acquired over time through hands-on experience and training. Organizations should seek 1480 to minimize turnover within this team to foster enduring information sharing relationships, minimize 1481 knowledge loss, and preserve investments in training. Stability within the incident coordination team 1482 facilitates the formation of trusted professional relationships that span different CSIRTs and organizations
- 1483 — relationships that can be crucial during incident response.

- 1484 In addition to developing technical skill sets and professional relationships, information sharing
- 1485 communities should employ communications protection measures when coordinating. Some communities
- 1486 issue authentication credentials for a web portal that can be used for coordination; in this case, the 1487 security of the portal itself (and the implementation of secure communication channels between clients)
- and the portal provides communications security. Other communities may issue or rely on a certificate
- hierarchy allowing participants to use public key cryptography to allow message senders to encode
- 1490 messages so that only designated receivers can decrypt. Other communities may use a web of trust
- 1491 model<sup>22</sup>, in which certificates are distributed without a single hierarchy. Other communities may use
- 1492 dedicated physical networks, virtualized networks (e.g., peer, overlays), or a message bus as a secure
- 1493 media for conducting coordination activities. Protecting communications among participants is extremely
- important, particularly when the messages may contain information about techniques used by an
- adversary, PII, proprietary, or other sensitive information.
- 1496 When one or more organizations are under attack or have been compromised, it is important for defenders
- to establish a means of secure communications, ideally physically and logically separate from the
- 1498 enterprise's infrastructure. An alternative cellular phone provider and externally managed collaboration
- 1499 portal are examples of such independent communication channels. If one believes that
- telecommunications services may be subject to eavesdropping, one may consider encrypting the voice
- 1501 channel as well. It is important to establish these communications amongst defenders before an incident
- takes place. Alternate data communications channels to share breaking threat indicators in the event of
- 1503 compromise may also be necessary to avoid eavesdropping by an adversary.
- In addition to managing the communications mechanisms in a secure way, it is also necessary to ensure
   the efficient dissemination of information within the organization. Drawing on some of the key concepts
   presented in NIST SP 800-39, coordinated incident management processes should aim to operate
- 1507 seamlessly across all tiers of the organization at the (i) organization level; (ii) mission/business process
- 1508 level; and (iii) information system level. Inter-tier and intra-tier communication should be employed to
- 1509 create a feedback loop for continuous improvement and to help ensure that all stakeholders in the
- 1510 intrusion response are fully informed and effectively engaged in decision-making processes.
- 1511

1512 Decision-making in support of incident handling follows a similar model, where multiple incident

- response decision-making loops are executed concurrently with coordination and communication
- 1514 occurring in and between organizational tiers<sup>23</sup>. The established roles, responsibilities, and scope of 1515 authorities conferred to participants determine, to a large extent, how information sharing and
- 1515 authorities contened to participants determine, to a large extent, now information sharing and 1516 coordination occurs within an organization. For example, operations personnel may be permitted to make
- 1517 decisions regarding configuration changes without seeking approval from the management or legal teams,
- 1518 provided the changes do not negatively affect customers or business partners, or prevent the organization
- 1519 from satisfying its business, legal, or regulatory obligations. The goal is to provide information that can
- be acted upon by stakeholders in the incident response process across all organizational tiers. The
- 1521 information provided can be used to inform policy changes at the organizational level, process changes at
- 1522 the mission/business level, or actions at the information system level, including patching, system
- 1523 configuration changes, introducing additional access control rules, removing devices from the network, or 1524 making network architecture changes.
- 1525

<sup>&</sup>lt;sup>22</sup> The web of trust concept was introduced by Pretty Good Privacy (PGP).

<sup>&</sup>lt;sup>23</sup> Information regarding the Coordinated Incident Handling model is available in the IEEE publication titled *Operationalizing the Coordinated Incident Handling Model* 

# 1526 **4.2.2** Implementing Access Control Policies for Shared Information

1527 In order to address the risk of unauthorized disclosure of information, organizations should establish and 1528 enforce access control policies appropriate for the information being protected. The organization must 1529 ensure that access controls are in place, functioning as intended, and that processes are in place to 1530 establish oversight and accountability for the controls. Access control policies should take into 1531 consideration the information sharing rules and handling requirements established by the organization 1532 (see Section 4.1.3, Establishing Information Sharing Rules) and those expressed in information sharing 1533 agreements executed with partners. Multi-national organizations need to consider the national or regional 1534 policies related to privacy and information sharing when establishing and enforcing access control 1535 policies (e.g., sharing between business units operating in different countries). Additionally, access to 1536 information of a certain categorization or classification may be limited by business unit or department, 1537 role, or group membership.

- When exchanging information with external entities, organizations must protect and distribute two basictypes of information:
- Information produced within the organization (i.e., locally-produced)
- Information received by the organization from external sources

### 1542 **4.2.2.1 Locally-Produced Information**

Locally-produced information may contain sensitive information, including critical business information, technical information that could reveal vulnerabilities in an organization's computing infrastructure, and information that is protected under regulation or law. Information that is determined to be sensitive must be protected through the implementation of security controls or mechanisms and through the enforcement of the organization's information sharing rules. Sensitive information can be protected through a variety of means, including:

- 1549
- Authentication mechanisms that verify the identify of a user, process, or device through the use of usernames and passwords, cryptographic keys, tokens, biometric characteristics, or other authenticators.
- Encryption capabilities that protect sensitive data (including authenticators) by converting the
   plaintext information into ciphertext using a cryptographic algorithm.
- Authorization controls that grant access privileges to an authenticated user, program or process.
- Sanitization actions that remove, replace, redact, encrypt, or mask specific data elements.

When sharing incident and indicator information with peer organizations, sharing partners, or the public, an organization may wish to anonymize the data to some extent, depending on the context and agreed-to sharing arrangements. For phishing and other attacks, it is natural to look for instances of the targets' names, email or account names, in the body as well as the subject and attachments of the message. Organizations may also not wish to share the fact that they have been attacked, so reports may employ pseudonyms such as "USBUS1". If this is the case, then any artifacts of the attack, such as packet captures or files should be examined for revealing target IP addresses, domains, and URLs.

1564 If sharing is a regular practice, then a review/release process should be established according to agreed-1565 upon guidelines to mitigate inadvertent identity disclosures. When incident data contains PII, consult the organization's privacy official to determine appropriate measures for redacting or anonymizing PII prior to sharing the information. Section 4.2.3 of NIST SP 800-122 provides guidance for anonymizing PII.<sup>24</sup>

### 1568 **4.2.2.2** Information Received from External Sources

In addition to the protections specified by governing law and regulation pertaining to privacy and other protected classes of information, an information sharing community may impose more restrictive terms of use on information shared within the community. These restrictions will vary by community, some being relatively simple and low-cost such as a verbal agreement to limit distribution of the information to the incident response team personnel within your organization; other agreements may be more formal and contain clauses enumerating specific obligations such as permitted/prohibited uses; ownership of intellectual property and community-submitted content; use of linkages or references to information; and

1576 obligations to outside organizations such as law enforcement or regulatory agencies.

1577

1578 Formal sharing communities generally employ a framework agreement that specifies the responsibilities

- 1579 of participants in both legal and technical terms. Such a community may rely on federally managed
- administrative systems for establishing trust, such as the federal system for the protection of classified
- 1581 information and the clearance processes that support it. For example, one way to share information
- 1582 pertaining to the protection of unclassified systems is to exchange possibly sensitive vulnerability and
- 1583 protected information from those systems using a separate, classified, network. Such formalized sharing
- relationships can achieve high levels of trust since the community-specific restrictions can dictate that
- 1585 community information be viewed and processed only by cleared staff and only on highly-protected 1586 systems. Some communities may also impose need-to-know rules, and require that a participant's incident
- 1587 coordination staff be individually authorized to access community information.
- 1588

A somewhat less formal approach is to require that participants sign an NDA and that participant incident coordination staff hold clearances. In this context, information exchanged should be labeled with handling guidance, e.g., that the information should remain in the community, be released openly, or shared without source attribution.

1593

1594 A less formal approach is to require all community members to sign a memorandum of understanding

1595 (MOU), so that all participants can be considered to be trusted to the extent that they have agreed to the

terms of the MOU, and then to use access control lists (or equivalent group-oriented mechanisms) to specify which community members should have access to specific messages shared with the community.

1598

Some communities may also adopt an information sensitivity marking convention such as the US-CERT
 Traffic Light Protocol (TLP)<sup>25</sup> depicted in Figure 4-2.

1601

<sup>&</sup>lt;sup>24</sup> Another useful source for anonymization criteria can be found in the Health Insurance Portability and Accountability Act (HIPAA) regulations at §164.514(b). These criteria are only required under certain circumstances but are a useful set of criteria for other applications.

<sup>&</sup>lt;sup>25</sup> Traffic Light Protocol, http://www.us-cert.gov/tlp

Red: Information may only be shared with the original participants in a specific exchange, meeting, or conversation

Amber: Information may be shared within your own organization with those with a need to know

Green: Information may be shared with peers and partner organizations within their sector or community, but not via publicly accessible channels

White: Information may be shared without restriction, in accordance with copyright controls

1602 1603

1608

#### Figure 4-2: US-CERT Traffic Light Protocol

1604 The TLP specifies a set of restrictions and a color code for indicating which restrictions apply to a 1605 particular record. In the TLP, red specifies the most restrictive rule, with information sharable only in a 1606 particular exchange or meeting, not even with a participant's own organization. The amber, green, and 1607 white color codes specify successively relaxed restrictions.

# 1609 4.2.3 Storing and Protecting Evidence

1610 As part of the information management, consideration should be given to how evidence is to be stored 1611 and protected. Basic questions to consider include:

- 1612 Is an appropriate backup policy in place and exercised?<sup>26</sup>
- Who is permitted access to the information?
- What qualifications will be required for system administrators that have access to the data?
   Background investigation? Citizenship?
- 1616 How long should the data be retained?<sup>27</sup>

1617 Evidence should be collected and preserved using best practices for data preservation following chain of

- 1618 custody requirements, and other laws pertaining to the submission of evidence. A more detailed treatment
- 1619 of forensic techniques related to chain of custody and preserving information integrity are available in
- 1620 NIST SP 800-86 and section 3.3.2 of NIST SP 800-61, Revision 2.
- 1621 1622
- 1623 Common security controls<sup>28</sup> should be employed where appropriate:

<sup>&</sup>lt;sup>26</sup> NIST SP 800-34 Rev. 1, *Contingency Planning Guide for Federal Information Systems* provides guidance regarding IDPS principles and technologies.

<sup>&</sup>lt;sup>27</sup> For federal agencies, National Archives and Records Administration (NARA) General Records Schedule (24) Item 7, "Computer Security Incident Handling, Reporting and Follow-up Records" requires that these records be destroyed/deleted 3 years after all necessary follow-up actions have been completed. Research conducted by Mandiant indicates adversaries have maintained access to victim networks for close to five years. The complexity of evaluating incident data and potential difficulties at connecting a series of related incidents that initially appeared unrelated, coupled with the potentially lengthy timeframes on which adversaries may operate signal the need to re-evaluate the 3-year retention period for incident handling data.

- 1624 Data in transit should be protected by encryption.
- 1625 Physical media such as CD's and DVD's should also be encrypted if that is the mechanism for • 1626 exchanging data.
- 1627 Strong, two-factor authentication should be employed for portal or server access to data. •
- 1628 Web portals and file servers should employ strong cryptographic protocols to provide 1629 communications security.
- 1630 Access to data should be logged and audited regularly. •
- Intrusion detection should be deployed.<sup>29</sup> 1631 •

1632 Malware samples require special storage, access, and handling procedures. Malware samples are often 1633 preserved to support offline analysis and as evidence for an ongoing investigation or legal proceeding. 1634 Organizations often store not only the malware sample, but also accompanying metadata, artifacts, and 1635 analysis results. A malware sample that is not safely quarantined or sandboxed during unpacking and 1636 storage could propagate to enterprise networks and systems. Additionally, care must be taken to ensure 1637 that antivirus and anti-malware products do not inadvertently detect and remove an organization's 1638 malware collection. Common practice is to store malware samples in an isolated, protected file system or 1639 database as password-protected compressed files to avoid being inadvertently wiped by antivirus products

- 1640 during transit.
- 1641 In the case of commercial threat intelligence services, the provider usually retains the rights to the
- 1642 intelligence collected at each customer point-of-presence and can use that information to improve
- 1643 intelligence and defenses. A threat intelligence sharing community may find that some members may
- 1644 wish to make use of the community's data for research or even product development. Each community
- 1645 should consider these data use cases when drafting their membership charter.

1646 Organizations should determine the appropriate retention policies for information about attacks<sup>30</sup>.

Multiple types of information with varying policies may be involved. There are motivations to retain 1647

detailed information for an indefinite period of time, since this provides historical value as well as helps 1648

1649 new members or sharing partners understand the persistence and evolution of different adversaries. Other

- 1650 considerations, such as financial, legal, contractual, or regulatory, may require one to limit data retention 1651 to a fixed period of months or years. The retention policy for shared repositories should be determined by
- 1652 its members, in consultation with the appropriate records management personnel and legal counsel for
- 1653 each organization, and made explicit in any information sharing agreements. Once the retention schedule
- 1654 is satisfied, organizations must either archive or destroy the incident data in accordance with the
- applicable policies.<sup>31</sup> 1655
- 1656 For consortiums or organizations in specific industries or fields, there may be additional guidelines for 1657 storing and handling information. For example, organizations that are subject to HIPAA have

decisions regarding the sanitization and disposition of media and information.

<sup>&</sup>lt;sup>28</sup> NIST SP 800-53, Revision 4, Security and Privacy Controls for Federal Information Systems and Organizations provides a catalog of security and privacy controls and a process for selecting controls to protect organizational operations and assets from a diverse set of threats.

<sup>&</sup>lt;sup>29</sup> NIST SP 800-94, Guide to Intrusion Detection and Prevention Systems (IDPS) provides guidance regarding IDPS principles and technologies.

<sup>&</sup>lt;sup>30</sup> Federal agencies are subject to the National Archives and Records Administration (NARA) General Records Schedule as well as agency-specific retention policies. <sup>31</sup> Draft NIST SP 800-88, *Guidelines for Media Sanitization*, provides guidance to assist organizations in making risk-based

- 1658 requirements for safeguarding protected health information (PHI). If there are any discrepancies between
- 1659 the organization's obligation to protect certain information types and how that information is handled
- 1660 during the incident data sharing process, the key stakeholders and information owners as well as the
- 1661 organization's counsel must work collaboratively to identify the appropriate course of action.
- 1662 An incident-coordinating or threat-sharing collaborative entity may well become a target of attack in and
- 1663 of itself. Therefore, measures should be taken to ensure that the infrastructure is adequately protected and
- 1664 monitored, that hosts and applications are maintained with current security patches and configurations,
- 1665 and that applications are free of common coding flaws<sup>32</sup>.

# 1666 **4.2.3.1 Information Stored by a Community Portal**

- 1667 Some communities provide a portal that maintains stored information for sharing. For these communities,
- 1668 it is necessary for participant organizations to access the portal to find, analyze, download, and upload
- shared information. Access to a shared portal may be triggered by significant events, such as alerts, may
- be periodic, or both. It is important for organizations to carefully manage and protect all credentials used
- 1671 to access the portal, to clearly understand the notification mechanisms used by a community, and to
- regularly visit the portal to contribute content, download new information, and to participate in
- 1673 coordination activities within the community. Organizations should understand that interaction with a
- 1674 shared portal requires a level of ongoing effort.
- 1675
- 1676 Each community portal may implement a specific set of data access and retention policies. In order for
- 1677 organizations to have confidence that shared information is available and appropriately preserved,
- 1678 organizations should understand the access control policy of a shared portal and its data retention policies.
- 1679 In order for participants to trust a portal's ongoing availability and performance, a community should
- have a written SLA for the portal which specifies expected availability, the security posture of the portal, expected outages, acceptable usage policies, and any remedies for failure to perform.
- 1682

# 16834.2.3.2Information Stored by an Organization

- 1684 If an organization stores shared information on its own computers and networks, the organization should 1685 institute practices that minimize the likelihood of data loss, protect the data from unauthorized access, and 1686 provide mechanisms for search and analysis. During an incident, it may be important to access shared 1687 information quickly; consequently, the information should be available and readily accessible to 1688 authorized incident handling personnel. An organization should ensure that shared information is 1689 ensconced on systems that are well protected and available during an incident.
- 1690
- 1691 It is important to understand that shared information may be voluminous and that a storage system is 1692 required that can scale and that also provides for the confidentiality, integrity, and availability of the 1693 information. An organization should formulate a data retention policy for shared data that balances cost 1694 with the need to retain historical information. One possibility is to deploy a database system, within an
- 1694 with the need to retain instorical information. One possibility is to deploy a database system, within an 1695 organization's network, that uses replication to preserve shared information in the event of hardware
- 1696 failures, and to compress or reduce older records on a schedule.
- 1697

<sup>&</sup>lt;sup>32</sup> The NIST Software Assurance Metrics and Tool Evaluation (SAMATE) project seeks to develop standard evaluation measures and methods for software assurance. http://samate.nist.gov/index.php/SAMATE\_Publications.html

# 1698 **4.2.4** Consuming and Responding to Alerts and Incident Reports

An information sharing community may send out alerts or incident reports to its members. An alert
 generally provides technical information that receivers can use to understand their degree of exposure to a
 particular vulnerability, the potential impacts of a problem (e.g., application crashes, data exfiltration,
 hijacking), and recommended steps to effectively mitigate the problem. An incident report documents a
 problem in greater detail and categorizes an incident by type. It is important to understand that both alerts

- and incident reports may contain sensitive information and may, if publicly disclosed, reveal to
- adversaries some of the defensive capabilities of members if the information sharing community. Incident
- 1706 reports in particular may contain sensitive information that should be shared only with community
- members with which a high level of trust has been established. In either case, a participant in an
  information sharing community must appropriately protect the information in an alert or report and must
- 1708 independently decide how to respond.

Systems Affected	List of operating systems and/or applications affected.
Overview	Bumper sticker summary.
Description	Paragraph-level summary.
Impact	Estimate on what adversaries might be able to do
Solution	Steps that might mitigate the problem. Possibly detailed instructions.
References	Technical documents and bulletins.
<b>Revision History</b>	Dates for creation and updates. Source: US CERT

#### 1710 1711

Figure 4-3: US CERT Alert

1712 Figure 4-3 depicts an alert as documented by US CERT. This kind of alert identifies the types of systems

that could be affected by a problem, provides a short overview of the nature of the problem, provides an estimate of the negative effects of the problem (e.g., system crash, data exfiltration, application

hijacking),<sup>33</sup> possible steps to ameliorate the problem, and pointers to other sources of relevant
 information.

1716 1717

1727

1718 When an organization participating in an information sharing community receives an alert, the 1719 organization should evaluate how to respond based on the answers to six key questions.

- Does the alert apply to my organization's information technology assets? An organization should compare the affected products identified in an alert with the information technology products deployed within their organization, preferably in an automated manner. If the organization does not use the products described in the alert, it may not be directly affected but it could still be impacted in unforeseen ways. If the alert applies to an organization's information technology assets, the remaining questions in this list should be considered.
- Are the suggested mitigations, if provided, both safe and effective? An organization can approach this in two basic ways: (i) directly assess, analyze, and test the efficacy of the proposed mitigations, or (ii) if the source is deemed trustworthy and the suggested course of action seems viable, accept the mitigations as proposed. Organizations should consult multiple sources to arrive at an overall

<sup>&</sup>lt;sup>33</sup> A more extensive list of potential effects is given in the MITRE Common Weaknesses and Vulnerabilities Types.

1732 judgment about the accuracy of an alert and the technical competency and the degree of diligence 1733 demonstrated by the submitter and base any mitigation decisions on information that is well-1734 understood and comes from a trusted source. Organizations should seek out personal connections 1735 with competent technical personnel within the community. These connections can be developed through participation in community events formed around common technical or research interests, at 1736 information sharing conferences, or through collaborative incident response. A source's past and 1737 1738 ongoing participation in an information sharing community can also be used to gauge their reputation: 1739 Have the source's recommendations in the past proven to be both safe and effective? Do the alerts 1740 issued by the source display a high degree of quality and technical knowledge? Some communities 1741 have rigorous membership processes that require prospective members to be sponsored by a current 1742 member and demonstrate a high degree of technical competency. In such cases, membership in the 1743 community itself attests to the trustworthiness of the source. 1744

- 1745 3. Does my organization have access to the skills to implement the mitigation guidance? Performing the 1746 mitigation steps may require specific, and sometimes scarce, technical skills. Mature organizations 1747 may already possess these skills, but less capable organizations may not have personnel with the 1748 requisite skills. Improving technical skills through training or bringing on contracted staff with the 1749 appropriate skills and experience is a time-consuming process, it is therefore important for an 1750 organization to establish (perhaps contractual) relationships with an appropriate consulting entity or service provider who can respond quickly if needed. In the longer term, it is important for an 1751 1752 organization to understand the skill sets that are needed to respond to the alerts and incident reports flowing through a community, and to develop or hire staff with the skills to meet these needs. 1753 1754
- 1755 What would be the costs of mitigation? Mitigation strategies vary in their costs and impacts on an 4. organization's ability to execute its mission. Some mitigation techniques, like filtering traffic from a 1756 1757 specific set of IP addresses, are relatively low-cost and low-risk, but others, such as retiring 1758 vulnerable software versions, may be disruptive to implement. An additional consideration is the level 1759 of confidence that an organization has regarding the mitigation's effectiveness and side effects. A 1760 configuration change to a firewall, for example, may have unanticipated side effects to the mission. 1761 An organization should scrutinize mitigation techniques carefully, organize them using a change 1762 tracking process, perform pre-deployment testing when time permits, and preserve the ability to reverse mitigation techniques that turn out to be too costly or ineffective. 1763
- 1765 5. Given my organization's mission and the possible infeasibility of mitigation strategies, should I perform mitigations at all? When mitigation strategies cannot be realistically adopted because of cost 1766 1767 or because the needed skills are not available, it may be necessary tolerate the additional risk posed 1768 by the problem described in an alert. An organization should consult the NIST Risk Management Framework (SP 800-37) for guidance on how to operate with known risks through maintaining a 1769 1770 security plan and performing periodic security assessments to determine effectiveness of security 1771 controls. A supplementary strategy is to strategically reduce services where mitigation is difficult but where the mission can be achieved with reduced service levels. 1772 1773

1764

1774 6. Is this alert associated with a campaign or wave of attacks? An organization should evaluate the alert 1775 in the context of observed events, both current and historical. Through the analysis of information 1776 from local data sources and external sharing partners an organization may be able to correlate indicators; reveal meaningful patterns or sequences of indicators; or identify indicators that are 1777 1778 common across multiple incidents. Organizations with advanced incident response capabilities may 1779 also be able to expose similarities in the adversary's TTPs; the specific types of organizations, 1780 systems, devices, or information targeted; or observe behaviors that are commonly exhibited by the 1781 adversary. When an analyst observes multiple incidents with the consistent appearance of specific 1782 indicators, TTPs, and behaviors within the attack lifecycle it is likely that the incidents are related and 1783 possibly part of a larger campaign by an adversary. By shifting the focus from tactical detection and 1784 remediation (i.e., single event-oriented) to the detection of campaigns, network defenders can devise 1785 courses of action that prevent, or at a minimum, make it harder for the adversary to achieve their goals. When an organization is able to enrich the information it receives from its sharing partners 1786 (e.g., by identifying additional related indicators or behaviors) or through its analysis has reason to 1787 believe that a campaign or wave of attacks is underway, it should share this information with its 1788 1789 partners if possible and appropriate. By sharing this information, the knowledge maturation cycle can 1790 continue, improving the overall fidelity of detection methods and related mitigation strategies.

1791

1792 Figure 4-4 depicts an incident report as described by US CERT. An incident report presents a more

1793 complete view of a problem. As shown in the figure, an incident report will generally characterize an

incident by type, give a range of dates when it was active, provide source information, describe functional

- 1795 impacts, describe vulnerable system types, and summarize the impacts and resolution strategies. Much of
- this information may be very sensitive, and information-sharing communities tend to distribute incident
- 1797 reports primarily in trusted venues.

Incident Type One of: unauthorized-access, DoS, malicious-code, improper-usage, scans/probes/attempted-access		and a second provide the second second provide seco
Incident date/time		Source IP, port, protocol
Operating System, ve	rsion, patches	
System function (e.g., web server)		Location of systems involved
Anti-virus software configuration		Method used to detect the incident
Impact to agency	Resolution	Source: US CERI

1798

1799

Figure 4-4: US CERT Incident Report

# 1800

### 1801 **4.2.5 Consuming and Analyzing Indicators**

1802 A key aspect of consuming and analyzing indicators is that an organization must be able to monitor the 1803 same underlying observable events that are monitored and referenced in indicators by other participants in an information sharing community. If an information sharing community distributes an indicator about a 1804 1805 particular set of observables, this will not help a receiving organization unless that organization can 1806 configure its systems to also monitor that set (or a significant subset) of observables. An organization should therefore, at a minimum, gain access to technical skills (either organization personnel or 1807 1808 contractors) that are sufficient to configure event collection mechanisms as needed to monitor observables of interest to the community, and to perform a threat analysis of the observables to understand how they 1809 1810 may relate to the organization's mission.

- 1811 When receiving indicator from external data sources a series of activities are generally performed to
- 1812 ensure that the information can be efficiently put into use by the receiving organization. These activities
- 1813 may include categorization, initial prioritization, decompression, decryption, validation, and content
- 1814 extraction. Categorization requires a review of the content metadata to determine the security designation
- 1815 and handling requirements for the content received. Sensitive information may require encrypted storage,
- 1816 more stringent access control, or limitations on distribution. Content like malware samples or artifacts
- 1817 may require special handling precautions to prevent their inadvertent introduction on production
- 1818 networks. Initial prioritization ensures that newly received information is processed in the most

- 1819 advantageous manner and may be based on the perceived value of the data source, the overall confidence
- 1820 level of the data, an operational requirement that specifies that data sources be processed in a particular
- 1821 order, the degree of preprocessing required to transform the data into actionable information, or other
- 1822 factors.

1823 Analysis of indicators includes a broad range of activities that are focused on the rapid identification of

1824 malicious actors and actions within an organization's systems and networks. By integrating and

1825 correlating data from internal sensors (e.g., antivirus, IDS/IPS, DLP) and network monitoring systems

1826 with data received from external sources an organization can expose and characterize relationships

1827 between indicators that allow cyber defenders to more effectively identify an adversary's activities and 1828 behaviors and rapidly apply effective mitigations. Analysis activities can also include identifying patterns

of attack or misuse, contextual analysis that considers the conditions under which a pattern is observed. 1829

and incident timeline reconstruction. Indicator analysis processes should inform the selection of courses 1830

1831 of action, defensive measures, and mitigation strategies.

#### 1832 4.2.6 Creating Written Records

1833 An organization should produce and maintain written records throughout the incident response lifecycle. 1834 The written record produced by an organization should be able to answer the following key questions:

- 1835
- 1836 • What happened? When did the incident occur?
- 1837 How was it detected? •
- 1838 Who took part in the incident response? When were they notified? •
- 1839 What actions were taken in response to the incident? What was the rationale behind these actions? •
- 1840 • What was the overall impact of the incident?

By answering these questions, an organization will be better able to reconstruct the timeline and narrative 1841 1842 of the response activity. This documentation is much easier to produce at the time of the incident, while 1843 the details of the incident are fresh in the minds of the participants; important details are often lost when 1844 events are documented ex post facto. It is important to capture information regarding indicators; the TTPs 1845 used by the adversary; the types of systems targeted/affected; and possible adversaries. When documenting decisions, describe the deliberations that led to the final decision. Document the amount of 1846 1847 downtime suffered, the recovery/restoration process, and describe the mitigation strategies employed or 1848 other courses of action. Be sure to collect, preserve, and safeguard as much information as possible – this information may be necessary to support future legal action, for termination/disciplinary actions for 1849 1850 insider threats, or to shape incident response policies and procedures. Any information that could be used 1851 to better protect the organization (and its sharing partners) in the future should be captured. 1852 An organization should produce an after-action report that captures lessons learned for each phase of the

1853 1854 response cycle (e.g., a particular indicator that, if observed, would have allowed the organization to act 1855 sooner and perhaps disrupt or stop the attack earlier in the cyber attack life cycle). Use the lessons learned 1856 to identify opportunities for improvement – focus on identifying and addressing weaknesses that were exposed in the response plan. The after-action report is an opportunity to formally document what went 1857 1858 well during the incident response, and what did not. Based on the lessons learned, implement any changes 1859 to policy, management, and/or operational practices that are necessary. These changes could include 1860 identifying supplemental information; personnel training; or other protective or detective measures that

1861 would have allowed the incident to be prevented, responded to more rapidly, detected earlier, or recovered from faster. In the aftermath of an incident, the overriding objective is to prevent a similarincident from occurring in the future.

1864 1865

# 1866 **4.2.7 Performing Local Data Collection**

Organizations that have the resources to monitor their systems and networks should identify and configure local data collection capabilities. Commonly available data sources include the log files and alerts generated by network devices, security appliances, operating systems, antivirus products, applications, and intrusion detection/protection systems. Local data collection entails more than just enabling logging on these various sources; logging parameters must be configured to capture those events and alerts that provide the most value to the incident responder.

1873

1874 When configuring log collection parameters, consideration should be given to the volume of data that a 1875 particular setting is likely to produce. Log configuration should be actively tuned to bring relevant events 1876 into sharper focus, remove "noise" (i.e., data with little or no practical value) from the channel, and 1877 ensure that the data collection strategy is not so aggressive that it creates a self-imposed denial of service. 1878 This tuning may include establishment of alerting thresholds; determining what actions/accesses will or 1879 will not be logged; and defining baselines for network activity, system configurations, and filesystem or 1880 registry objects. A significant consideration is also to ensure that logging errors are appropriately handled 1881 by defining how the logging system should respond when specific errors are encountered (e.g., can't 1882 complete a "write" operation because the disk is full or network connectivity has been lost).

1883

Local logging and monitoring practices can be refined and improved upon based on input received from sharing partners, after-action reports, red team exercises, and by reviewing the alerts/events generated by an organization's own security scans. The frequency and/or scope of information collection may on occasion be temporarily increased (e.g., additional objects are monitored, more frequent measurement of network/CPU/disk utilization, both successful and failed object/service accesses are logged) in response to an active incident or to assist with fault detection, isolation, and correction during troubleshooting of networks and systems.

1891

1892 Threat sharing organizations collect threat intelligence from a variety of sources, including open source, 1893 internal malware repositories, and key external partners, easily collecting thousands of indicators in a 1894 short time. Inevitably, there is a need to store and organize this information into in some kind of 1895 structured knowledgebase. Free-form methods such as wikis can be quite flexible and suitable for 1896 developing working notes, while ticketing systems are good for tracking response activity. Some form of 1897 structured database is useful for organizing and tracking intelligence, and above all, querying and 1898 analyzing the collected threat information. An organization's collections or knowledgebase should pay 1899 particular attention to any TTPs regarding known adversaries that have been targeted by them.

- 1900 Organizations typically collect the following items in a knowledgebase:
- 1901 Source of the indicator
- 1902 Rules (e.g., NDAs) governing the use of or sharing of this indicator
- When the indicator was collected by the organization
- 1904 How long the indicator is valid
- Groups or adversaries associated with the indicator

- 1906 Aliases of different adversaries or attack groups
- 1907 TTPs commonly used by the adversaries or attack groups
- 1908 Employees or types of employees targeted in the attacks
- 1909 Systems targeted in the attacks

1910

1911 It is often desirable to consolidate the log files from multiple sources to a centralized logging server or 1912 analytics platform such as a SIEM platform. Such aggregation, correlation, and analytics capabilities can 1913 be implemented using locally deployed hardware and software, or deployed in a cloud through various 1914 types of commercial service offerings. Section 3.4, presents specific considerations when evaluating and 1915 selecting commercial service offerings. The use of an analytics platform, depending on its feature set, can 1916 make it easier to correlate disparate data sources, perform offline analysis, support trending, and 1917 visualization. The ability to graphically depict data sets offers a unique perspective that may expose 1918 patterns of relationships among the data elements that might otherwise go unnoticed.

1919

1920 As part of the data collection process, an organization must also establish and implement a data handling 1921 and retention strategy. The data handling guidelines will specify the access control requirements for the log files; stipulate the rules governing data capture and acceptable use (e.g., avoid capturing sensitive data 1922 1923 or PII); and protect log data at rest (e.g., both online and offline storage), in memory (i.e., by protecting 1924 the logging and analytics services), and in transit using end-to-end encryption where messages are 1925 encrypted by the sender and decrypted by the recipient with no third party involvement (e.g., PGP) or 1926 server-to-server encryption such as SMTP over Transport Layer Security (TLS) that uses Public Key 1927 Infrastructure (PKI) for encrypting messages between mail servers. The retention strategy will define the 1928 period of time the data will be retained, its storage method (e.g., online vs. offline), and how it will be 1929 safely and securely disposed of when it is no longer needed.

1930

### 19314.2.8Producing and Publishing Indicators

An organization's information technology systems produce numerous observables; these observables include indicators such as: malicious email messages; IP address, domain, and URL watch lists; and file hash codes. Security software often generates observables in the form of log files. For example, NIST SP 800-92 "Guide to Computer Security Log Management" describes logs for intrusion detection and prevention systems, remote access software, web proxies, vulnerability management software, authentication servers, routers, and firewalls, as well as the use of non-security-specific log collection mechanisms, such as syslog, among others.

1939

Indicators can be produced organically, thorough local data collection and analysis activities, or through maturation or enrichment of indicators received from sharing community partners. There are three basic types of indicators: atomic, computed, and behavioral.<sup>34</sup> Atomic indicators are simple data elements that cannot be further decomposed (e.g., IP address). Computed indicators are derived from other incident data (e.g., hash value). Behavioral are composite indicators, consisting of atomic and computed indicators joined through combinatorial logic and perhaps enhanced through the inclusion of contextual information.

- 1946 Organizations with basic network monitoring capabilities should be able to produce atomic indicators and
- 1947 perhaps simple computed indicators from existing data sources. The generation of sophisticated computed

<sup>&</sup>lt;sup>34</sup> Amin, R., Cloppert, M., Hutchins, E. Intelligence-Driven Computer Network Defense Informed by Analysis of Adversary Campaigns and Intrusion Kill Chains, Lockheed Martin

- indicators or behavioral indicators often require more advanced tools and analytical processes, and greatertechnical expertise.
- 1950

1951 When producing and publishing indicators, it is important to include metadata that provides context for 1952 the indicator, describing how it is to be used and interpreted, how it was observed, how it relates to other 1953 indicators. Metadata may also include handling instructions, sensitivity designations, and provenance 1954 information (e.g., what tool was used to acquire the data, how the data was processed, who collected the 1955 data). Publishers of indicators should also consider assigning a confidence level to the information that it 1956 intends to share. The confidence level represents the degree of certainty that the publisher asserts for a 1957 specific data element, relationship, or data set. Users of the information may take this confidence level 1958 into consideration when using this information as basis for decisions. As indicators are created, 1959 aggregated, or enriched their sensitivity and classification should be reevaluated; in some cases it may be 1960 necessary to sanitize the data or place restrictions on its use or dissemination.

1961

1962 While there is a need to provide information to sharing partners in a timely manner, it is equally important 1963 to ensure that any content that is published is known to be of good quality prior to publication; inaccurate 1964 or imprecise indicators may result in high false positives/negatives rates, disrupting response activities 1965 and adversely affecting an organization's reputation within a sharing community. Incident data that is 1966 shared should be managed through a version control system, whereby new or updated content receives a 1967 unique release number that allows it to be efficiently identified and retrieved. Incident data often has a 1968 "shelf-life" that consists of the period of time from the initial creation of the data and when it is no longer 1969 considered useful or relevant. Organizations that publish incident data should implement data aging 1970 procedures and algorithms that ensure that the published data is topical, timely, and accurate.

1971

1972 At times some information may be shared with a community that turns out, on closer investigation, to be 1973 incorrect, perhaps due to a cut-and-paste error, or typo, or some information that is sensitive may be 1974 inadvertently shared. Therefore, some mechanism for retracting submissions should be included in the 1975 community knowledgebase. These can be simply a communication to the administrator for manual 1976 removal or perhaps a programmed feature. Automated submission mechanisms require hardening to 1977 ensure that the feature does not become an attack vector for the adversary that allows them to mask their 1978 presence by modifying or deleting information. Organizations that share indicators should provide a 1979 feedback mechanism that allows sharing partners to submit error reports; suggested improvements; or 1980 additional information about the indicators. This feedback plays in an important role in the enrichment, 1981 maturation, and quality of the indicators that are shared within a community. 1982

Some information shared with a community may be marked as "currently under investigation" and requires that members not share beyond the collective, and do no active investigation (such as collecting malware samples from a suspect website, or even performing a DNS lookup on a suspect host-name) that might tip-off a potential adversary or otherwise compromise the investigative activities. At some point, such information may be downgraded, once an investigation is concluded, so it is useful to have some mechanism to change the marking or add a revised marking such as "downgraded to GREEN as of 12/20/2015."

The use of standard data formats for the exchange of incident data enables greater interoperability and speed when communicating with sharing partners. Information is commonly exchanged in unstructured formats (e.g., text documents, email) that require manual processing and interpretation. The use of structured data supports the exchange of data with minimal or no human intervention (i.e., automated or "machine-to-machine"). When evaluating standard data format, look to formats that are lightweight and easy to implement; formats that are very feature-rich can also be exceedingly complex and difficult to use in practice. Choose formats that are widely adopted, readily extensible (i.e., new data elements or features

- can be incorporated with minimal engineering and design effort), scalable, and provide the requisitesecurity features to protect the data.
- 1999

# 2000 **4.2.9 Producing and Publishing Incident Reports**

2001 Once an incident has been resolved, a final report should be produced that provides a summary of the 2002 incident, the ensuing investigation, the findings, and recommended improvements.<sup>35</sup> Incident reports help 2003 ensure that key decision makers are apprised of the incident and have the information necessary to make 2004 important operational decisions (i.e., those impacting the fundamental interests of the organization). 2005 Organizations should sanitize incident reports shared with an external partner by removing sensitive 2006 information or incident details that are not relevant to an external entity.

2007

# 2008 **4.3** Maintaining the Sharing Relationship

- 2009 Once sharing relationships are established, continued participation in the sharing community is essential
- 2010 for fostering stronger ties to other members and for the continuous improvement of incident response
- 2011 practices. Participating in community conference calls and face-to-face meetings increases an
- 2012 organizations ability to establish and cultivate trust with other members a trust that may be a catalyst for
- a more free and open exchange of information, broader participation, and increased collaboration over
- 2014 time. Community-sponsored training events provide opportunities for less mature organizations to gain
- 2015 practical insights from seasoned incident response practitioners.
- 2016 Organizations are encouraged to conduct after-action (i.e., hotwash) discussions and evaluations after an
- 2017 incident. In particular, it is helpful for an organization to review the value of external information sharing
- and collaboration efforts, identify opportunities for improvement (e.g., address data quality or latency and draw attention to tools tools tools and draw attention of the state line of the state of th
- issues), and draw attention to tools, techniques, or internal or external information or threat intelligence sources that can be used to counter similar threats in the future. The amount of post-incident analysis
- sources that can be used to counter similar threats in the future. The amount of post-incident analysis needed may vary based on the size, complexity, and impact of the incident. Shortly after an incident, the
- 2022 participants in an incident should meet to discuss the following types of questions:
- Did the organization gain any important threat intelligence and indicators (from external organizations) that assisted with the subsequent detection of the IT security incident?
- Did threat intelligence and coordination information from the external organization provide any countermeasures that the organization used to minimize the damage of the incident?
- Did threat intelligence received from the external organization result in the detection of false positives?
- Were the countermeasures employed effective?
- Were the countermeasures cost effective?
- If the organization shared internal incident information with external information sharing
   communities, was that information useful to the community?
- Did the organization sanitize the information that it provided to the external communities? Was the
   level of redaction performed appropriate? Was enough information released to be useful? Were
   organizational, legal, contractual, and ethical obligations regarding sharing met?

<sup>&</sup>lt;sup>35</sup> Appendix B-Incident-Related Data Elements, of NISP SP 800-61 provides suggestions of what information to collect for incidents.

- If an incident caused damage internal to the organization, was that information shared with the
   external communities? If not, why not? How did the organization decide what damage information
   to share or not share?
- If the organization lacked threat intelligence and countermeasure information during the incident, are
   there external information sharing and collaboration communities that could have provided the
   information?
- Did the organization share technical information collected internally? If so, how much effort was expended to sanitizing the information?

The hotwash findings can be used by the organization to improve security measures, update policies and procedures, identify training needs, and to improve the organizational incident handling processes. An organization may also choose to selectively share relevant hotwash findings with their sharing communities to help improve the overall effectiveness of the community's incident response practices.

- The ongoing maintenance of a sharing relationship requires that an organization's information sharing rules be reevaluated on a regular basis. Some of the events that can trigger the need to reexamine information sharing rules or practices include:
- Changes to regulatory or legal requirements
- Updates to organizational policy
- Introduction of new information sources
- Risk tolerance changes
- Information ownership
- Operating/threat environment
- Organizational mergers and acquisitions
- 2058 4.4 Recommendations

2060

- 2059 The key recommendations presented in this section are summarized below:
- Define the overall goals, objectives, and scope of the information sharing initiative
- Obtain formal approval from the management, privacy officials, and legal teams and the support of key organizational stakeholders before sharing information
- Perform an information inventory that identifies the primary types of information that an organization
   currently possesses, the information owner, the sensitivity of the information, the protection
   requirements for the information, and the location of the information
- Enumerate risks of sharing incident and threat-intelligence data and identify appropriate mitigation
   strategies for each phase of the information life cycle
- Develop a process for reviewing and protecting data types and content that is likely to contain
   sensitive information

- Document the circumstances and rules under which information sharing is permitted by evaluating
   the risks of disclosure, the urgency of sharing, the trustworthiness of the information sharing
   community, and the methods used by the community to safeguard shared information
- Develop a list of data types and content, such as adversary indicators, that can be shared quickly with relatively minor review
- Identify peers and other organizations with whom coordination and information sharing relationships
   would be beneficial
- Ensure that the resources required for ongoing participation in a sharing community are available
   (e.g., personnel, training, hardware, software, and other infrastructure needed to support ongoing data
   collection, storage, analysis, and dissemination)
- Establish points of contact and engage in on-going participation with the sharing community through
   established communication channels
- Procedures for markup and data handling should be documented and approved by management.
- Mark, store and track information regarding the sensitivity of data to be shared.
- Protect sensitive information through the implementation of security controls, access control measures, and through the enforcement of an organization's information sharing rules
- Provide role-specific training to personnel so they understand how to handle incident and threat
   intelligence data appropriately
- Store and protect evidence that may be needed in the future; to help diagnose a future attack, or perhaps to support legal proceedings
- Implement the organizational processes, procedures, and infrastructure necessary to consume, protect, and respond to alerts and incident reports received from external sources
- Prepare for incident and threat-intelligence activities as much as possible in advance of needing to share in response to an actual incident.
- Implement the organizational processes, procedures, and infrastructure necessary to consume and analyze indicators received from external sources
- Document and use standard data formats and protocols to facilitate the efficient capture and exchange of information
- Produce and maintain written records throughout the incident response lifecycle, allowing the organization to later reconstruct the timeline and narrative of the response activity
- Produce and publish indicators based on local data collection and analysis activities, or through maturation or enrichment of indicators received from sharing community partners
- Produce and publish incident reports to provide initial notification of an incident, interim progress
   reporting during an incident, and a final report after the incident has been resolved
- Track sources of data and with whom that data has been shared

2106

#### 2107 5. **General Recommendations** 2108 The general recommendations presented in this document are summarized below: 2109 2110 Establish and actively participate in information sharing relationships as part of a proactive, ongoing • 2111 cyber incident response capability 2112 Exchange threat information, tools, and techniques with sharing partners – in doing so, an • 2113 organization benefits from the collective resources and knowledge of its sharing peers and is able to 2114 better defend its networks and share costs 2115 Increase the organization's cybersecurity posture and maturity by enhancing or augmenting local data • collection, analysis, and management functions. By implementing such capabilities, an organization 2116 2117 gains a more complete understanding of its systems and networks, and is able to use a broader and 2118 richer set of information available through external sharing partners 2119 Use a cyber attack life cycle, such as the Lockheed Martin kill chain to define a framework for active • 2120 defense that makes effective use of information available through both internal and external sources 2121 Share information about both attempted and successful intrusions. Often, information related to • 2122 attempted intrusions is less sensitive and requires minimal sanitization and analysis; therefore it can 2123 be shared more quickly Carefully evaluate potential sharing communities/partners and select an information sharing model 2124 • 2125 and community that is best suited for an organization or industry sector 2126 An organization should perform a self-assessment to determine if they have the capabilities to • 2127 effectively engage in an information sharing community 2128 Ensure that a basic, foundational computer network defensive capability is in place before engaging • 2129 in information sharing and coordination activities 2130 As a new entrant in an information sharing community, use information from external sources to • 2131 enhance existing internal incident response capabilities Mature organizations should expand internal data collection operations, perform analysis, and begin 2132 • to develop and publish indicators and actionable threat intelligence 2133 2134 An organization may need to consider outsourcing incident response functions in cases where the • 2135 personnel and skills necessary to perform a task are not readily available within the organization, or in cases where developing or maintaining a specific security capability in-house is not financial 2136 2137 advantageous 2138 Before implementing an information sharing program, define its overall goals, objectives, and scope; 2139 obtain formal approval from the management, privacy, and legal teams; and acquire the support of key organizational stakeholders 2140 2141 • Perform an information inventory that identifies the types of information that the organization 2142 currently possesses, the information owner, the sensitivity of the information, the protection 2143 requirements for the information, and the location of the information

- Document the circumstances and rules under which information sharing is permitted by evaluating
   the risks of disclosure, the urgency of sharing, the trustworthiness of the information sharing
   community, and the methods used by the community to safeguard shared information
- Identify peers and other organizations with whom coordination and information sharing relationships would be beneficial
- Ensure that the resources required for ongoing participation in a sharing community are available
   (e.g., personnel, training, hardware, software, and other infrastructure needed to support ongoing data collection, storage, analysis, and dissemination)
- Establish points of contact and engage in on-going participation with the sharing community through established communication channels
- Protect sensitive information through the implementation of security controls, access control measures, and through the enforcement of the organization's information sharing rules
- Store and protect evidence that may be needed in the future; to help diagnose a future attack, or perhaps to support legal proceedings or disciplinary actions
- Implement the organizational processes, procedures, and infrastructure necessary to consume, protect, analyze, and respond to indicators, alerts, and incident reports received from external sources
- Produce and maintain written records throughout the incident response lifecycle, allowing the organization to later reconstruct the timeline and narrative of the response activity
- Produce and publish indicators based on local data collection and analysis activities, or through
   maturation or enrichment of indicators received from sharing community partners
- Produce and publish incident reports to provide initial notification of an incident, interim progress
   reporting during an incident, and a final report after the incident has been resolved
- Enumerate risks of sharing incident and threat-intelligence data and identify appropriate mitigation
   strategies for each phase of the information life cycle
- To the extent possible, prepare for incident and threat-intelligence sharing activities in advance of an actual incident
- Develop a list of data types and content that can be shared quickly with minimal review
- Develop a process for reviewing and protecting data types and content that is likely to contain sensitive information.
- Employ standard data formats and transport protocols to facilitate the efficient and effective exchange of information.
- Mark, store and track information regarding the sensitivity of data to be shared.
- Provide role-specific training to personnel so they understand how to handle incident and threat
   intelligence data appropriately.

2178

#### 2179 Appendix A—Incident Coordination Scenarios

- 2180 The scenarios presented in this appendix introduce real-world applications of threat intelligence sharing
- and coordinated incident response. These scenarios are meant to provide insights into how sharing and
- 2182 coordination can increase the efficiency and effectiveness of an organization's incident response
- 2183 capabilities. These scenarios seek to demonstrate that by leveraging the knowledge, experience, and
- capabilities of their partners, an organization is able to enhance its cybersecurity posture. These scenarios represent only a small number of possible applications of sharing and collaboration. The dynamic nature
- represent only a small number of possible applications of sharing and collaboration. The dynamic nature of the threat landscape means that as the tactics, techniques, and procedures of the adversary change
- 2180 organizations must adapt their protection, detection, and response strategies.
- 2187 organizations must adapt their protection, detection, and response strategies.

# 2188 Scenario 1: Nation State Malware Attacks Against a Specific Industry Sector

- 2189
- 2190 A nation-state regularly targets companies in a certain industry sector for several months. The attacks
- 2191 come in the form of targeted emails that carry weaponized attachments containing a software exploit that,
- 2192 upon opening, launches malware on the victim's system. Once compromised, these systems contact
- 2193 servers controlled by the adversary to receive further instructions and to exfiltrate data.
- 2194 The individual companies form a formal threat-sharing collective, where they establish a central forum to
- 2195 post information about different attacks. The posts describe details relevant to detecting and defending
- against the threat, such as the sender addresses of phishing emails, samples of malware collected from the
- attacks, analysis of exploit code used by the attackers, and IPs and URLs involved with the attacks.
- As soon as one company's security team identifies a new attack, they quickly share the information with
- their peers. One company has advanced malware analysis capabilities and is able to extract additional
- 2200 information about the adversary and the infrastructure used for command and control from a malware
- sample collected by another company, and shared via the forum. By sharing the malware sample, the
- community is able to benefit from the malware analysis capabilities of one of its peers and to quickly and efficiently detect attacks that individually they likely would not have been able to find until well after the
- adversaries had penetrated their enterprises. In this scenario, an attack faced by one company becomes
- another's defense.

# 2206 Scenario 2: Campaign Analysis

2207

Cybersecurity analysts from companies in a business sector have been sharing indicators and malware samples in an online forum over the past few years. Each company performs independent analysis of the attacks and observes consistent patterns over time, with groups of events often having a number of commonalities, such as the type of malware used, the domains of command and control channels, and other technical indicators. These observations lead the analysts to suspect that the attacks are not fully random.

- 2214 The forum members hold a technical exchange meeting to share data, insights, and analyses of the
- 2215 different attacks. What emerges from the combined data sets and joint analyses is the identification of
- several distinct sets of activities that are likely attributable to common adversaries or attacker groups,
- 2217 each with their own TTPs, target sets, and time table.
- This scenario demonstrates how a broader set of data helps reveal collective action and campaigns by anadversary and the TTPs used by specific adversaries or campaigns.

# 2220 Scenario 3: Distributed Denial of Service Attack Against Industry Sector

2221

- 2222 A hacktivist group targets a select set of companies for a large-scale distributed denial of service (DDoS)
- 2223 attack. The group employs a distributed botnet, loosely coordinated and controlled by members of the
- group. By analyzing the traffic generated by the botnet, one company is able to determine that the 2224
- 2225 attackers are using a variant of a popular DDoS tool.
- 2226 The targeted companies are members of an ISAC. Using the ISAC's discussion portal, the companies
- 2227 establish a working group to coordinate their efforts to end the attacks. The working group contacts the ISAC's law enforcement liaison, who coordinates with federal and international authorities to aid in the
- 2228
- 2229 investigation and gain court orders to shut down attacker systems.
- 2230 The working group contacts various ISPs, and provides information to aid in identifying abnormal traffic
- 2231 to their network addresses. The ISPs identify the source networks for the bulk of the traffic and are able to
- 2232 place rate limits on these sources, mitigating the attack. Using network traffic collected by the ISPs,
- 2233 international law enforcement agencies are able to identify the command and control servers, seize these
- 2234 assets, and identify some members of the hacktivist group.
- 2235 After a technical exchange meeting among the targeted companies, several companies decide to enlist the
- 2236 aid of content distribution providers, to distribute their web-presence and make their business systems more resilient to future DDoS attacks. 2237
- 2238
- 2239

# Scenario 4: Financial Conference Phishing Attack

- 2240 A cyber crime group made use of a popular business practices conference's attendee list to select targets 2241 for a wave of phishing emails. The group was able to identify multiple members of the business offices 2242 and, in some circumstances, compromise those machines and authorize electronic payments to overseas
- 2243 businesses.
- 2244 One company identifies the attack against their business office employees and during their investigation
- 2245 realizes that the recipients of the attack email had all attended the same conference six months earlier. The 2246 company's CIRT contacts the conference organizers, as well as representatives from other organizations
- that attended the conference. A conference call is arranged to share information about the attack. 2247
- 2248 Separately, two other businesses stop the attack, but are unable to identify the source. Three other
- 2249 businesses check their mail and network traffic logs and are able to identify potentially compromised
- 2250 hosts using the shared indicators.
- 2251 The companies agree to share information about future attacks via an informal email list.

#### 2252 Scenario 5: Business Partner Compromise

2253

2254 "Company A" and "Company B" are business partners that have established network links between the 2255 organizations to facilitate the exchange of business information. A cyber crime organization compromises 2256 a server at Company B and uses their access as a stepping-stone to launch attacks against internal servers at Company A. A system administrator Company A notices the unusual activity and notifies their security 2257

- 2258 team, who identifies the source of the activity as coming from a Company B system.
- 2259 Company A's security team, who had previously engaged in a joint incident response exercise with
- 2260 Company B, contacts Company B's incident response team and describes the activity they are seeing.
- 2261 Company B's team is able to isolate the compromised server and perform an investigation to identify the
- 2262 source of the breach and other possible compromises.

- 2263 The initial attackers had identified a weakness in a web-facing application and used it to take control of
- the server. Company B developers quickly fix the code to close the security hole and also enable
- additional logging and intrusion detection signatures to be ready for future attacks.
- 2266 Company B's security team also determines that some customer personal information was potentially 2267 exposed to the attackers, so those customers are contacted and informed of the event, and instructed to
- 2267 exposed to the attackers, so 2268 change their passwords.
- 2269 Because the security teams of the two companies had participated in a joint exercise, they had established
- 2270 contacts, built trust relationships, understood each other's networks and operations, and were able to
- 2271 quickly resolve the issue and prevent further damage from occurring.

### 2272 Scenario 6: US-CERT Provides Indicators, Receives Feedback

- 2273
- 2274 The US-CERT receives information from a variety of sources that a number of servers located in the U.S.
- 2275 are being used to carry out cyber attacks against other U.S. firms. A specific foreign actor controls the
- 2276 compromised servers. The US-CERT identifies the firms under attack and notes that they are
- 2277 predominantly in the aviation industry. The US-CERT contacts the security teams of these firms and
- shares initial information about the attacks, including URLs, malware, and the kinds of vulnerabilities
- being exploited.
- A number of the U.S. firms are able to identify and remediate attacks. These firms, during the course of
- their investigation, are also able to identify new indicators associated with the attackers that the US-CERT
- 2282 was unaware of. The US-CERT is able to share these new indicators with the rest of the firms,
- anonymizing the sources, leading to a more comprehensive response to the threat.

# 2284 Scenario 7: A Retailer Fails to Share

- A large retailer is subject to a cyber attack by a criminal organization. Millions of credit card numbers and account information of users are stolen during a breach that goes undiscovered for several weeks. The
- 2287 retailer does not participate in sharing threat information, so the organization relies on its own security
- and detection capabilities. Their internal capabilities prove inadequate in the face of a sophisticated,
- 2289 targeted threat that uses custom malware.
- 2290 The breach is discovered by credit card companies investigating a rash of credit card fraud. The
- 2291 commonality in the credit card fraud was purchases made from this one retailer. The credit card
- 2292 companies notify law enforcement as well as the retailer, who begin an investigation.
- 2293 The damages are enormous. The company notifies their customers of the theft of personal information,
- but does not release details of how the attack was carried out. Consequently several other retailers are
- successfully attacked by the same methods in the weeks following the initial breach. The financial losses
- realized by the retailers, customer, and credit card issuers could have been avoided, at least in part, had
- these companies engaged in active sharing of threat information

#### 2298 Appendix B—Glossary

- 2299 Selected terms used in the publication are defined below.
- 2300 Alert: Timely information about current security issues, vulnerabilities, and exploits. [SOURCE: US-
- 2301 CERT]
- 2302 Computer Security Incident: See "Incident".

Computer Security Incident Response Team (CSIRT): A capability set up for the purpose of assisting
 in responding to computer security-related incidents; also called a Computer Incident Response Team
 (CIRT) or a CIRC (Computer Incident Response Center, Computer Incident Response Capability).

Cyber Threat Information: Information (e.g., indications, tactics, techniques, procedures, behaviors,
 motives, adversaries, targets, vulnerabilities, courses of action, or warnings) regarding an adversary, their
 intentions, or actions against information technology or operational technology systems.

- 2309 **Event:** Any observable occurrence in a network or system.
- 2310 False Negative: An instance in which a security tool intended to detect a particular threat fails to do so.
- 2311 False Positive: An instance in which a security tool incorrectly classifies benign content as malicious.
- **Incident:** A violation or imminent threat of violation of computer security policies, acceptable usepolicies, or standard security practices.
- 2314 **Incident Handling:** The mitigation of violations of security policies and recommended practices.
- 2315 Incident Report: A written summary of an incident that describes the steps in the investigation of the 2316 event, the findings, and the resolution.
- 2317 Incident Response: See "Incident Handling".
- Indicator: An artifact or observable that suggests that an adversary is preparing to attack, that an attackis currently underway, or that a compromise may have already occurred.
- Information Life Cycle: The stages through which information passes, typically characterized as
   creation or collections, processing, dissemination, use, storage, and disposition. [SOURCE: OMB Circular
   A-130]
- 2323 Information Sharing and Analysis Organization (ISAO): An ISAO is any formal or information entity of collaboration created or employed by public or private sector organizations, for the purpose of-2324 (A) gathering and analyzing critical infrastructure information in order to better understand security 2325 2326 problems and interdependencies related to critical infrastructure and protected systems, so as to ensure the availability, integrity, and reliability thereof; (B) communicating or disclosing critical infrastructure 2327 2328 information to help prevent, detect, mitigate or recover from the effects of an interference, compromise, 2329 or incapacitation problem related to critical infrastructure of protected systems; and (C) voluntarily 2330 disseminating critical infrastructure information to its members, State, local, and Federal Governments, or 2331 any other entities that may be of assistance in carrying out the purposed specified in sub-paragraphs (A) 2332 and (B).

- 2333 Malware: A program that is covertly inserted into another program with the intent to destroy data, run
- 2334 destructive or intrusive programs, or otherwise compromise the confidentiality, integrity, or availability of
- the victim's data, applications, or operating system. [SOURCE: NIST SP 800-83, Revision 1]
- 2336 **Precursor:** A sign that an attacker may be preparing to cause an incident.
- Profiling: Measuring the characteristics of expected activity so that changes to it can be more easilyidentified.
- **Signature:** A recognizable, distinguishing pattern associated with an attack, such as a binary string in a virus or a particular set of keystrokes used to gain unauthorized access to a system.
- Social Engineering: An attempt to trick someone into revealing information (e.g., a password) that can
  be used to attack systems or networks.
- 2343 Threat: Any circumstance or event with the potential to adversely impact organizational operations
- 2344 (including mission, functions, image, or reputation), organizational assets, individuals, other
- 2345 organizations, or the Nation through an information system via unauthorized access, destruction,
- disclosure, or modification of information, and/or denial of service. [SOURCE: NIST SP 800-30, Revision1]
- Threat Source: The intent and method targeted at the intentional exploitation of a vulnerability or a
   situation and method that may accidentally exploit a vulnerability. [SOURCE: NIST SP 800-30, Revision 1
   and CNSSI No. 4009]
- 2351 Vulnerability: A weakness in an information system, system security procedures, internal controls, or
- 2352 implementation that could be exploited by a threat source. [SOURCE: NIST SP 800-30, Revision 1]
- 2353

2354

# 2355 Appendix C—Acronyms

2356 Selected acronyms used in the publication are defined below.

2357	ACSC	Advanced Cyber Security Center
2358	AI	Asset Identification
2359	AMC	Army Materiel Command
2360	APWG	Anti-Phishing Working Group
2361	ARF	Asset Reporting Format
2362	ASLR	Address Space Layout Randomization
2363	CAPEC	Common Attack Pattern Enumeration and Classification
2364	CCE	Common Configuration Enumeration
2365	CCIPS	Computer Crime and Intellectual Property Section
2366	CEE	Common Event Expression
2367	<b>CERT<sup>®</sup>/CC</b>	CERT <sup>®</sup> Coordination Center
2368	CFM	Cyber Fed Model
2369	CIO	Chief Information Officer
2370	CIRC	Computer Incident Response Capability (Center)
2371	CIRT	Computer Incident Response Team
2372	CISO	Chief Information Security Officer
2373	CPE	Common Platform Enumeration
2374	CSD	Computer Security Division
2375	CSIRC	Computer Security Incident Response Capability
2376	CSIRT	Computer Security Incident Response Team
2377	CSOC	Cyber Security Operations Center
2378	CVE	Common Vulnerabilities and Exposures
2379	CVSS	Common Vulnerability Scoring System
2380	CWE	Common Weakness Enumeration
2381	CybOX	Cyber Observable Expression
2382	DDoS	Distributed Denial of Service
2383	DEP	Data Execution Prevention
2384	DFIR	Digital Forensics for Incident Response
2385	DHS	Department of Homeland Security
2386	DIB	Defense Industrial Base
2387	DLP	Data Loss Prevention
2388	DNS	Domain Name System
2389	DOD	Department of Defense
2390	DOE	Department of Energy
2391	DoS	Denial of Service
2392	ENISA	European Network and Information Security Agency
2393	ES-ISAC	Electrical Sector Information Sharing and Analysis Center
2394	FIRST	Forum of Incident Response and Security Teams
2395	FISMA	Federal Information Security Management Act
2396	GAO	General Accountability Office
2397	GFIRST	Government Forum of Incident Response and Security Teams
2398	GLBA	Gramm-Leach-Bliley Act
2399	HIPAA	Health Information Portability and Accountability Act
2400	HTCIA	High Technology Crime Investigation Association
2401	HTTP	HyperText Transfer Protocol
2402	IC	Intelligence Community
2403	ICE	Immigration and Customs Enforcement

2404	LCC CEDT	Laboration Color France Description
2404 2405	ICS-CERT IDMEF	Industrial Control Systems Cyber Emergency Response Team
		Intrusion Detection Message Exchange Format
2406	IDPS	Intrusion Detection and Prevention System
2407	IDS	Intrusion Detection System
2408	IETF IODEF	Internet Engineering Task Force
2409 2410	INDEF	Incident Object Description Exchange Format
2410 2411	IRC	Interagency Report
2411 2412	ISAC	Internet Relay Chat
2412 2413	ISAC	Information Sharing and Analysis Center Information Sharing and Analysis Organization
2413 2414	ISAO ISC	Internet Storm Center
2414	ISC	Internet Storm Center
2415 2416	IT	Information Technology
2410 2417	ITL	Information Technology Laboratory
2417	MAEC	Malware Attribute Enumeration and Characterization
2418 2419	MAEC	Marware Attribute Enumeration and Characterization Memorandum of Understanding
2419	MSSP	Managed Security Services Provider
2420 2421	NASA	National Aeronautics and Space Administration
2421	NCCIC	National Cybersecurity and Communications Integration Center
2422	NDA	Non-Disclosure Agreement
2423	NERC	North American Electric Reliability Corporation
2425	NIST	National Institute of Standards and Technology
2425	NTP	Network Time Protocol
2427	OCIL	Open Checklist Interactive Language
2428	OMB	Office of Management and Budget
2429	OpenIOC	Open Indicators of Compromise
2430	OVAL	Open Vulnerability and Assessment Language
2431	PCIDSS	Payment Card Industry Data Security Standard
2432	PHI	Protected Health Information
2433	PII	Personally Identifiable Information
2434	PKI	Public Key Infrastructure
2435	POC	Point of Contact
2436	RCERT	Regional Computer Emergency Response Team
2437	RFC	Request for Comment
2438	RID	Real-time Inter-network Defense
2439	SCAP	Security Content Automation Protocol
2440	SOX	Sarbanes-Oxley Act
2441	SIEM	Security Information and Event Management
2442	SLA	Service Level Agreement
2443	SMTP	Simple Mail Transfer Protocol
2444	SOP	Standard Operating Procedure
2445	SP	Special Publication
2446	STIX	Structured Threat Information Expression
2447	TAXII	Trusted Automated Exchange of Indicator Information
2448	TLP	Traffic Light Protocol
2449	TLS	Transport Layer Security
2450	TSA	Transportation Security Administration
2451	TTP	Tactics, Techniques, and Procedures
2452	URL	Uniform Resource Locator
2453	US-CERT	United States Computer Emergency Readiness Team
2454	USACE	United States Army Corps of Engineers

2455	USCYBERCOM	United States Cyber Command
2456	VERIS	Vocabulary for Event Recording and Incident Sharing
2457	XCCDF	Extensible Configuration Checklist Description Format
2458		

# 2459

#### Appendix D—Resources 2460

The lists below provide examples of resources that may be helpful in establishing and maintaining an 2461

2462 incident response capability.

#### Incident Response Organizations 2463

Organization	URL
Anti-Phishing Working Group (APWG)	http://www.antiphishing.org/
Computer Crime and Intellectual Property Section (CCIPS), U.S. Department of Justice	http://www.cybercrime.gov/
CERT <sup>®</sup> Coordination Center, Carnegie Mellon University (CERT <sup>®</sup> /CC)	http://www.cert.org/
Cyber Fed Model (CFM)	http://web.anl.gov/it/cfm/index.html
European Network and Information Security Agency (ENISA)	http://www.enisa.europa.eu/activities/cert
Forum of Incident Response and Security Teams (FIRST)	http://www.first.org/
Government Forum of Incident Response and Security Teams (GFIRST)	http://www.us-cert.gov/federal/gfirst.html
High Technology Crime Investigation Association (HTCIA)	http://www.htcia.org/
InfraGard	http://www.infragard.net/
Internet Storm Center (ISC)	http://isc.sans.edu/
National Council of ISACs	http://www.isaccouncil.org/
United States Computer Emergency Readiness Team (US-CERT)	http://www.us-cert.gov/
Defense Industrial Base (DIB) Cyber Security / Information Assurance (IA) Program	http://dibnet.dod.mil
Advanced Cyber Security Center (ACSC)	http://www.acscenter.org

2464

#### **NIST Publications** 2465

Resource Name	URL
NIST SP 800-30, Guide for Conducting Risk Assessments	http://csrc.nist.gov/publications/PubsSPs.html#800-30
NIST SP 800-34 Revision 1, Contingency Planning Guide for Federal Information Systems	http://csrc.nist.gov/publications/PubsSPs.html#800-34
NIST SP 800-37 Revision 1, Guide for Applying the Risk Management Framework to Federal Information Systems: A Security Life Cycle Approach	http://csrc.nist.gov/publications/PubsSPs.html#800-37
NIST SP 800-39 Revision 1, Managing Information Security Risk; Organization, Mission, and Information System View	http://csrc.nist.gov/publications/PubsSPs.html#800-39
NIST SP 800-53 Revision 3, Recommended Security Controls for Federal Information Systems and Organizations	http://csrc.nist.gov/publications/PubsSPs.html#800-53
NIST SP 800-61 Revision 2, <i>Computer Security Incident</i> Handling Guide	http://csrc.nist.gov/publications/PubsSPs.html#800-61
NIST SP 800-83, Guide to Malware Incident Prevention and Handling	http://csrc.nist.gov/publications/PubsSPs.html#800-83
NIST SP 800-84, Guide to Test, Training, and Exercise Programs for IT Plans and Capabilities	http://csrc.nist.gov/publications/PubsSPs.html#800-84

# GUIDE TO CYBER THREAT INFORMATION SHARING (DRAFT)

Resource Name	URL
NIST SP 800-86, Guide to Integrating Forensic Techniques into Incident Response	http://csrc.nist.gov/publications/PubsSPs.html#800-86
NIST SP 800-88 DRAFT, Guidelines for Media Sanitization	http://csrc.nist.gov/publications/PubsSPs.html#800-88
NIST SP 800-92, Guide to Computer Security Log Management	http://csrc.nist.gov/publications/PubsSPs.html#800-92
NIST SP 800-94, Guide to Intrusion Detection and Prevention Systems (IDPS)	http://csrc.nist.gov/publications/PubsSPs.html#800-94
NIST SP 800-115, Technical Guide to Information Security Testing and Assessment	http://csrc.nist.gov/publications/PubsSPs.html#800-115
NIST SP 800-122, Guide to Protecting the Confidentiality of Personally Identifiable Information (PII)	http://csrc.nist.gov/publications/PubsSPs.html#800-122
NIST SP 800-128, Guide for Security-Focused Configuration Management of Information Systems	http://csrc.nist.gov/publications/PubsSPs.html#800-128
NIST SP 800-137, Information Security Continuous Monitoring (ISCM) for Federal Information Systems and Organizations	http://csrc.nist.gov/publications/PubsSPs.html#800-137

# 

# **Other Publications**

Resource Name	URL
	http://www.gpo.gov/fdsys/granule/USCODE-2010- title6/USCODE-2010-title6-chap1-subchapII-partB- sec131/content-detail.html

# 2469 Data Exchange Specifications Applicable to Incident Handling

Title	Description	Additional Information
AI	Asset Identification	http://csrc.nist.gov/publications/ PubsNISTIRs.html#NIST- IR-7693
ARF	Asset Reporting Format	http://csrc.nist.gov/publications/ PubsNISTIRs.html#NIST- IR-7694
CAPEC	Common Attack Pattern Enumeration and Classification	http://capec.mitre.org/
CCE	Common Configuration Enumeration	http://cce.mitre.org/
CEE	Common Event Expression	http://cee.mitre.org/
CPE	Common Platform Enumeration	http://cpe.mitre.org/
CVE	Common Vulnerabilities and Exposures	http://cve.mitre.org/
CVSS	Common Vulnerability Scoring System	http://www.first.org/cvss/cvss-guide
CWE	Common Weakness Enumeration	http://cwe.mitre.org/
CybOX	Cyber Observable eXpression	http://cybox.mitre.org/
MAEC	Malware Attribute Enumeration and Characterization	http://maec.mitre.org/
MARF	Message Abuse Reporting Format	http://datatracker.ietf.org/wg/marf/documents/
MMDEF	Malware Metadata Exchange Format	http://standards.ieee.org/develop/indconn/icsg/mmdef.html
OCIL	Open Checklist Interactive Language	http://csrc.nist.gov/publications/ PubsNISTIRs.html#NIST-

# GUIDE TO CYBER THREAT INFORMATION SHARING (DRAFT)

Title	Description	Additional Information
		<u>IR-7692</u>
OpenIOC	Open Indicators of Compromise	http://www.openioc.org/
OVAL	Open Vulnerability Assessment Language	http://oval.mitre.org/
RFC 4765	Intrusion Detection Message Exchange Format (IDMEF)	http://www.ietf.org/rfc/rfc4765.txt
RFC 5070	Incident Object Description Exchange Format (IODEF)	http://www.ietf.org/rfc/rfc5070.txt
RFC 5901	Extensions to the IODEF for Reporting Phishing	http://www.ietf.org/rfc/rfc5901.txt
RFC 5941	Sharing Transaction Fraud Data	http://www.ietf.org/rfc/rfc5941.txt
RFC 6545	Real-time Inter-network Defense (RID)	http://www.ietf.org/rfc/rfc6545.txt
RFC 6546	Transport of Real-time Inter-network Defense (RID) Messages over HTTP/TLS	http://www.ietf.org/rfc/rfc6546.txt
SCAP	Security Content Automation Protocol	http://csrc.nist.gov/publications/PubsSPs.html #SP-800- 126-Rev.%202
STIX	Structured Threat Information Expression	http://stix.mitre.org/
TAXII	Trusted Automated Exchange of Indicator Information	http://taxii.mitre.org/
VERIS	Vocabulary for Event Recording and Incident Sharing	http://www.veriscommunity.net/
x-arf	Network Abuse Reporting	http://www.x-arf.org/
XCCDF	Extensible Configuration Checklist Description Format	http://csrc.nist.gov/publications/ PubsNISTIRs.html#NIST- IR-7275-r4

Appendix E—Change Log