

Kanguru Defender 3000

FIPS 140-2 Non-Proprietary Security Policy

Document Revision: 1.3

H.W. Version: 1.0

F.W. Version: 2.10.10 [1] and 2.11.10 [2]

(Kanguru Solutions Copyright 2020 - This document may be reproduced in its entirety without revision)

Revision History

Author(s)	Version	Updates
Nate Cote,	1.0	Initial public release.
Kanguru Solutions		_
Nate Cote,	1.1	Updated flash support.
Kanguru Solutions		
Nate Cote	1.2	Added part numbers for 256GB
Kanguru Solutions		capacity
Ken Lee	1.3	- Removed part numbers for 4GB and
Kanguru Solutions		8GB-PRO from matrix
		- Added entry for CKG to Approved
		Algorithms
		-Added minimum bits of entropy
		generated by NDRNG for use in key
		generation
		- Moved KTS to Non-approved
		algorithms
		- Add new security rule to address IG
		D.12 and SP 800-133 requirement for
		CKG
		- Added new security rule to address
		IG A.9 requirements for key
		comparison

Introduction

The Kanguru Defender 3000, herein after referred to as "cryptographic module" or "module", (HW Version: 1.0; FW Version: 2.10.10 [1] and 2.11.10 [2]) is a FIPS 140-2 Level 3 multi-chip standalone cryptographic module that utilizes AES hardware encryption to secure data at rest. The module is a ruggedized, opaque, tamper-evident USB token/storage device that connects to an external general-purpose computer (GPC) outside of its cryptographic boundary to serve as a secure peripheral storage drive for the GPC. The module is a self-contained device that automatically encrypts and decrypts data copied to and from the drive from the externally connected GPC.

All files distributed with the module that are loaded into the GPC (client application and PC configuration data) are excluded from the validation.

The Kanguru Defender 3000 has been specifically designed to address sensitive data concerns of Government and security conscious customers in a variety of markets.

Cryptographic Boundary

The physically contiguous cryptographic boundary is defined by the outer perimeter of the epoxy covered PCBA. The cryptographic module does not contain any removable covers, doors, or openings. The cryptographic module is available in a variety of Approved configurations:

Storage Capacity	Part Number	HW Version	FW Version
8GB	KDF3000-8G [1, 2]		
16GB	KDF3000-16G [1, 2]		
32GB	KDF3000-32G [1, 2]	1.0	2.10.10 [1] and
64GB	KDF3000-64G [1, 2]	1.0	2.11.10 [2]
128GB	KDF3000-128G [1, 2]		
256GB	KDF3000-256G [2]		

Table 1 - Kanguru Defender 3000

The following photographs (Figure 1 – Figure 6) define the cryptographic boundary.

Exhibit 1 – Specification of Cryptographic Boundary



Figure 1 - Kanguru Defender 3000 (Top Side - Outlined in red)



Figure 2 – Kanguru Defender 3000 (Front Side – Outlined in red)



Figure 3 – Kanguru Defender 3000 (Right Side – Outlined in red)




Figure 4 – Kanguru Defender 3000 (Rear Side – Outlined in red)



Figure 5 – Kanguru Defender 3000 (Left Side)




Figure 6 – Kanguru Defender 3000 (Bottom Side – Outlined in red)

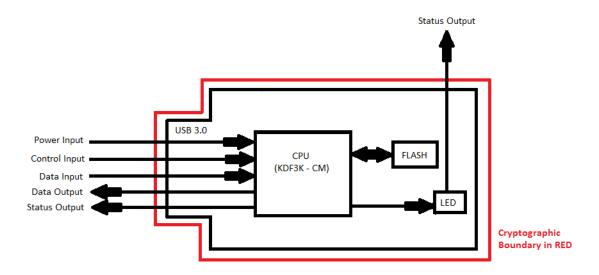


Figure 7 – Block Diagram showing data flow for Kanguru Defender 3000 **

**NOTICE: To facilitate secure authentication, the cryptographic module supports the output of the "AES Session Key of Secure Channel" and "MAC Key of Secure Channel" RSA 2048 OAEP wrapped via the "Secure Session Public Key." The cryptographic module supports the input of the Master Disk Password and User Disk Password encrypted with AES via the "AES Session Key of Secure Channel" and authenticated with HMAC via the "MAC Key of Secure Channel" (See Tables 6 and 7 for more information).

With the exception of the aforementioned, all other cryptographic module services provide the associated cryptographic module I/O in plaintext.

Therefore, the Master/Cryptographic Officer, User and CD Update Officer must take special care to ensure that the module is only physically connected to a trustworthy external GPC that does not have any USB protocol analyzers attached as "all" I/O (with the exception of the aforementioned passwords and keys) is written into the module and read back from the module in plaintext form.

The cryptographic module provides no protections on any information when such information is resident inside the external GPC; any such protections are hereby explicitly disclaimed "and" hereby explicitly stated to be beyond the specific scope of this validated cryptographic module.

The methodology by which the Master/Cryptographic Officer, User and CD Update Officer determine the trustworthiness of the external GPC is beyond the specific scope of this validated cryptographic module.

Security Level Specification

Security Bever specification	
Security Requirements Area	Level
Cryptographic Module Specification	3
Cryptographic Module Ports and	
Interfaces	3
Roles, Services, and Authentication	3
Finite State Model	3
Physical Security	3
Operational Environment	N/A
Cryptographic Key Management	3
EMI/EMC	3
Self-tests	3
Design Assurance	3
Mitigation of Other Attacks	N/A

<u>Table 2</u> – *Security Level Table*

Approved Algorithms

The cryptographic module supports the following Approved algorithms for secure data storage:

- AES with 256-bit key in CBC and ECB mode Encrypt/Decrypt (Cert. #2962)
- SHA-256 (Cert. #2491)
- HMAC-SHA-256 (Cert. #1878)
- RSASSA-PKCS1_V1_5 with 2048 bit key and SHA-256 Signature Verification (Cert. #1557)
- SP 800-90A DRBG HMAC DRBG with HMAC-SHA256 core (Cert. #560)
- PBKDF2 (vendor affirmed); Key Establishment per Recommendation for Password-Based Key Derivation, Part 1: Storage Applications, Special Publication 800-132, December 2010 (vendor affirmed per FIPS 140-2 IG D.6, Option 2a- The MK is used to recover the DPK through approved decryption AES-256 (Cert. #2962); the PBKDF2 "salt" is generated by NIST SP 800-90A HMAC_DRBG and its length is 32 bytes; see password strength in "Identification and Authentication Policy" section below; The keys derived in accordance with SP 800-132 are used in storage applications only)
- CKG (vendor affirmed); In accordance with FIPS 140-2 IG D.12, the cryptographic module performs Cryptographic Key Generation (CKG) as per SP 800-133 (Vendor Affirmed). The resulting generated symmetric keys are from the unmodified output of the SP 800-90A DRBG.

Allowed Algorithms

The cryptographic module supports the following Allowed algorithms:

• RSA (key wrapping; key establishment methodology provides 112 bits of encryption strength)

Non-Approved Algorithms

The cryptographic module supports the following non-Approved algorithms:

• Hardware non-deterministic random number generator (for seeding Approved DRBG; this provides 256 bits of encryption strength.)

• AES-KW (AES Cert. #2962), no security claimed

Physical Ports and Logical Interfaces

A single physical universal serial bus port (USB 3.0) is exposed on the top of the module that supports all logical interfaces (data input, data output, control input, status output, power). A light emitting diode (LED) is located inside the bottom metal enclosure for status output. The cryptographic module does not contain a maintenance interface. The following table summarizes the physical ports and logical interfaces:

Physical Port	Logical Interface
	Data Output,
	Data Input,
USB 3.0 port	Control Input,
	Status Output,
	Power
LED	Status Output

<u>Table 3</u> – Specification of Cryptographic Module Physical Ports and Logical Interfaces

Security Rules

The following specifies security rules under which the cryptographic module shall operate in accordance with FIPS 140-2:

- The cryptographic module does not support a non-FIPS mode of operation and only operates in an Approved mode of operation. The method used to indicate the Approved mode of operation is to query the module for its firmware version number with a software tool provided by vendor and then the operator compares this value with the version number listed in this security policy.
- The cryptographic module provides logical separation between all of the data input, control input, data output, status output interfaces. The module receives external power inputs through the defined power interface.
- The cryptographic module supports identity based authentication for all services that utilize CSPs and Approved security functions.
- The data output interface is inhibited during self-tests, zeroization, and when error states exist.
- When the cryptographic module is in an error state, it ceases to provide cryptographic services, inhibits all data outputs, and provides status of the error.
- The cryptographic module does not support multiple concurrent operators.
- When the cryptographic module is powered off and subsequently powered on, the results of previous authentications are not be retained and the cryptographic module requires the operator to be re-authenticated in an identity based fashion.

- The cryptographic module protects CSPs from unauthorized disclosure, unauthorized modification, and unauthorized substitution.
- The cryptographic module protects public keys from unauthorized modification, and unauthorized substitution.
- The cryptographic module satisfies the FCC EMI/EMC requirements specified by 47 Code of Federal Regulations, Part 15, Subpart B, Unintentional Radiators, Digital Devices, Class B (i.e., for home use).
- The cryptographic module implements the following self-tests:

Power-up self-tests

- o Firmware integrity test (256-bit SHA256 hash verification)
- o SHA-256 KAT
- o HMAC-SHA-256 KAT
- o RSA 2048 Signature Verification KAT
- o AES-256 CBC Encrypt KAT
- o AES-256 CBC Decrypt KAT
- o SP 800-90A DRBG KAT
- o Continuous test on non-Approved NDRNG
- O Critical functions:
 - RSA 2048 Encrypt KAT

Conditional self-test

- o Continuous test on SP 800-90A DRBG
- o Continuous test on non-Approved NDRNG
- o Firmware load test (via RSA 2048 with SHA-256 Digital Signature Verification)
- o Critical functions: CSP integrity test (via SHA-256-bit CRC Verification)
- Manual key entry is not supported and the cryptographic module does not implement manual key entry tests.
- The cryptographic module does not support bypass capability and does not implement bypass tests.
- The status indicator output by the module when power-on self-tests succeeds is the LED flashing at 3 Hz, and outputs an icon to host PC.
- The status indicator output by the module when a power-on self-test fails is flashing on the status output LED in a continuous fashion at 16Hz.
- The status indicator output by the module when a conditional self-test fails is flashing on the status output LED in a continuous fashion at 16Hz.

- The status indicator output by the module upon entry into the error state is flashing on the status output LED in a continuous fashion at 16Hz.
- Split-knowledge processes are not supported.
- All maintenance related services (i.e. maintenance role, physical maintenance interface, logical maintenance interface) are not applicable.
- Plaintext CSP output is not supported.
- The module does not support plaintext password entry. Passwords are entered encrypted with AES.
- The cryptographic module does not contain dedicated physical ports for CSP input/output.
- The power interfaces cannot be used to drive power to external targets.
- The continuous comparison self-tests related to twin implementations are not applicable.
- Upon authenticating into a particular role, it is not possible to switch into another role without re-authenticating.
- The cryptographic module does not provide the means to feedback authentication data.
- The finite state machine does not support the following states: maintenance, CSP output.
- The requirements of FIPS 140-2 Section 4.6 are not applicable; there exists no support for the execution of untrusted code. All code loaded from outside the cryptographic boundary is cryptographically authenticated via RSA Digital Signature Verification via the Firmware load test.
- The cryptographic module is not a radio and does not support any wireless interfaces or OTAR.
- The requirements of FIPS 140-2 Section 4.11 are not applicable; the cryptographic module was not designed to mitigate specific attacks beyond the scope of FIPS 140-2.
- In accordance with FIPS 140-2 IG D.12, the cryptographic module performs Cryptographic Key Generation (CKG) as per SP 800-133 (Vendor Affirmed). The resulting generated symmetric keys are from the unmodified output of the SP 800-90A DRBG.
- The cryptographic module performs a 256-bit comparison to ensure XTS key_1 is not equal to key 2.

Identification and Authentication Policy

The following table defines the roles, type of authentication, and associated authenticated data types supported by the cryptographic module:

Role	Type of Authentication	Authentication Data
Master/ Cryptographic Officer: Responsible for initialization, physical security inspection, and administrative functions.	Identity-based	Password (8 to 136 bytes)
User: The end user of the product that utilizes the module under the direction of the Master.	Identity-based	Password (8 to 136 bytes)
CD Update Officer: The end	Identity-based	RSA Signature Verification

user of the product that utilizes	(RSA 2048 bit)
the module to update the CD	
partition of the module.	

<u>Table 4</u> - Roles and Required Identification and Authentication (FIPS 140-2 Table C1)

The following table defines the strength of the implemented identity-based authentication mechanism (password verification or RSA signature verifications) by discussing the probabilities associated with random attempts and multiple consecutive attempts within a one-minute period towards subverting the implemented authentication mechanisms:

Authentication Mechanism	Strength of Mechanism: Random attempted breach	Strength of Mechanism: Multiple consecutive attempts in a one-minute period
Password verification	Less than 1 / 191,123,891,562,500	Less than 60/ 191,123,891,562,500
RSA signature verification	Less than 1 / 2^112	Less than 60/ 2 ^112

<u>Table 5</u> - Strengths of Authentication Mechanisms (FIPS 140-2 Table C2)

The upper bound for the probability of correctly guessing the password at random is: 1/(10*26*95*95*95*95*95*95), which equates to 1/191,123,891,562,500. This is less than 1/1,000,000.

The minimum length of a password is 8 characters, which can be seen in the format of 1 / (C0 * C1 * C2 * C3 * C4 * C5 * C6 * C7). The password characters include 95 possible samples, which come from a combination of "0 – 9", "A – Z", "a – z", and symbols (e.g. ! # { \$). Furthermore, the module requires that passwords meet a specific composition:

- -One character of number 0 9 (10 possible samples)
- -One character of the upper case of Letter A Z (26 possible samples)

The module allows 60 attempts in a one-minute period, which equates to the following: 60 / 10*26*95*95*95*95*95*95 which is less than 1 / 100,000.

Access Control Policy

Table 6 provides a mapping of CSPs/Public Keys to their respective services.

The list of roles, services, cryptographic keys & CSPs, and types of access to the cryptographic keys & CSPs that are available to each of the authorized roles via the corresponding services are demonstrated in Table 7.

CSP/Public Key	Type	Service(s)
Data Encryption/Decryption Key	XTS-AES-256	Set User Disk Password of Partition,
of Private Partition		Set User Disk Password of Private Partition,
Generation: Generated via SP		Set Master Disk Password of Partition, Set
800-90A HMAC-SHA-256		Master Disk Password of Private
DRBG		Partition,
		Master Login Into Partition,
Entry: N/A		User Login Into Partition,
		Master Login Into Private Partition,
Output: N/A		Create User of Private Partition,
Storage: For each key of XTS-		Write Mass-Storage Data to Partition,
AES-256, it is encrypted with		Read Mass-Storage Data to Partition,
Key Encryption Key via AES-		Write Mass-Storage Data to Private
256 Key Wrap (SP 800-38F		Partition,
KW-AE(P)) where the KEK is		Read Mass-Storage Data to Private
derived by Master Disk		Partition
Password via SP 800-132		
PKCS#5 PBKDF2 HMAC-SHA-		
256, and persistently stored in the System Area in a proprietary		
scrambled form where the		
System Area is logically		
allocated in the eMMC during		
manufacturing (plaintext from		
FIPS perspective)		
Data Encryption/Decryption Key	XTS-AES-256	Read Mass-Storage Data from CD
of CD Area		Partition
Generation: Generated via SP		
800-90A HMAC-SHA-256		
DRBG		
Entry: N/A		
Output: N/A		

Storage: Persistently stored in the System Area in a proprietary scrambled form where the System Area is logically allocated in the eMMC during manufacturing (plaintext from		
FIPS perspective)		
User Disk Password Generation: N/A	8-byte to 136- byte password	Set User Disk Password of Partition, Set User Disk Password of Private Partition, User Login Into Partition,
Entry: Master/User enters the		Change Disk Password of Partition,
value into the PC via keyboard;		Change Disk Password of Private
enters module via USB interface		Partition,
enters module via USB interface		, , , , , , , , , , , , , , , , , , ,
		Create User of Partition,
Output: N/A		Create User of Private Partition
Storage: Hashed with SHA-256		
and then persistently stored in		
the System Area in a proprietary		
scrambled form where the		
System Area is logically		
_ ,		
allocated in the eMMC during		
manufacturing	0.1 12.6	G.M. Bilb 1 CB iii
Master Disk Password	8-byte to 136- byte password	Set Master Disk Password of Partition, Set Master Disk Password of Private
Generation: N/A		Partition, Master Login Into Partition,
Entry: Master/User enters the		Master Login Into Private Partition,
value into the PC via keyboard;		Change Disk Password of Partition,
enters module via USB interface		Change Disk Password of Private
Output: N/A		Partition, Create User of Partition,
		Create User of Private Partition
Storage: Hashed with SHA-256 and then persistently stored in the		
System Area in a proprietary		
scrambled form where the System		
Area is logically allocated in the		
eMMC during manufacturing		
Vay Engraption/Dogwestion Vay	AES-256	Set User Disk Password of Partition,
Key Encryption/Decryption Key of Private Partition	ALS-230	
of Private Partition		Set User Disk Password of Private
Company David 11 Mark		Partition,
Generation: Derived by Master		Set Master Disk Password of Partition,

Disk Password respectively via PKCS#5 PBKDF2 HMAC-SHA- 256 Entry: N/A		Set Master Disk Password of Private Partition, Master Login Into Partition, User Login Into Partition, Master Login Into Private Partition,
Output: N/A		Create User of Private Partition
Storage: Data RAM		
DRBG	SP 800-90A	Set User Disk Password of Partition,
Internal State (V and Key)		Set User Disk Password of Private Partition,
Generation: N/A		Set Master Disk Password of Partition, Set Master Disk Password of Private
Entry: initial working state and		Partition,
working state updated by		Master Login Into Partition,
HMAC DRBG Update function		User Login Into Partition,
inside HMAC-SHA-256 DRBG		Master Login Into Private Partition,
module		Create User of Private Partition
Output: N/A		
Storage: Data RAM		
Seed Material of SP 800-90A	SP 800-90A	Set User Disk Password of Partition,
HMAC-SHA-256 DRBG		Set User Disk Password of Private
		Partition,
Generation: Latched from H/W		Set Master Disk Password of Partition,
NDRNG		Set Master Disk Password of Private
		Partition,
Entry: N/A		Master Login Into Partition,
		User Login Into Partition,
Output: N/A		Master Login Into Private Partition,
C. D. A. DAM		Create User of Private Partition
Storage: Data RAM	AEC 256	Cat Han Diala Dansana at a CD atition
AES Session Key of Secure	AES-256	Set User Disk Password of Partition, Set User Disk Password of Private
Channel		Partition, Password of Private
Generation: Generated via SP		Set Master Disk Password of Partition,
800-90A HMAC-SHA-256		Set Master Disk Password of Private
DRBG		Partition, Master Login Into Partition,
Entry: N/A		User Login Into Partition, Master Login Into Private Partition,
Output: RSA Wrapped		Logout From Partition, Logout From Private Partition,
Storage: Data RAM		Change Disk Password of Partition,

		Change Disk Password of Private Partition, Create User of Partition, Create User of Private Partition, Write Mass-Storage Data to Partition, Read Mass-Storage Data to Private Partition, Write Mass-Storage Data to Private Partition, Read Mass-Storage Data to Private Partition
MAC Key of Secure Channel Generation: Generated via SP 800-90A HMAC-SHA-256 DRBG Entry: N/A Output: RSA Wrapped Storage: Data RAM	HMAC-SHA- 256	Set User Disk Password of Partition, Set User Disk Password of Private Partition, Set Master Disk Password of Partition, Set Master Disk Password of Private Partition, Master Login Into Partition, User Login Into Partition, User Login Into Partition, Logout From Partition, Logout From Partition, Change Disk Password of Partition, Change Disk Password of Partition, Create User of Partition, Create User of Partition, Write Mass-Storage Data to Partition, Write Mass-Storage Data to Partition, Write Mass-Storage Data to Private Partition, Read Mass-Storage Data to Private Partition, Read Mass-Storage Data to Private Partition
CD Update Public Key Generation: N/A	RSA-2048 SHA-256	CD Update, Set CD Update Public Key
Entry: Via Set CD Update Public Key service		
Output: N/A		
Storage: Hashed with SHA-256 and then persistently stored in the System Area in a proprietary		

scrambled form where the System Area is logically allocated in the eMMC during manufacturing		
Firmware Update Public Key	RSA-2048	Start Firmware Update
Generation: N/A -Programmed during manufacturing	SHA-256	
Entry: Plaintext with new firmware upload		
Output: N/A		
Storage: Stored in the Firmware Area along with Firmware Code and RSA-2048/SHA-256 signature where the Firmware Area is logically allocated in the eMMC during manufacturing		
Secure Session Public Key	RSA-2048	Master Login Into Partition,
Generation: Generated by Host Computer when establishing the Secure Session	OAEP	User Login Into Partition, Master Login Into Private Partition
Entry: Enters module via USB interface via Master Login Into Partition service, User Login Into Partition service, and Master Login Into Private Partition service		
Output: N/A		
Storage: Hashed with SHA-256 and then persistently stored in the System Area in a proprietary scrambled form where the System Area is logically allocated in the eMMC during manufacturing		

<u>Table 6</u> – CSP/Public Keys and Associated Usage

<u>Table 7</u> – Services Authorized for Roles, Access Rights within Services (FIPS 140-2 Table C3, Table C4) * No role means that the associated services in the Exhibit 7 below are non-security relevant, unauthenticated, and can be accessed by any operator.

Role				Service	Type(s) of Access to CSPs:
*No role	Crypto- graphic Officer/ Master	User	CD Update Officer		Cryptographic Keys & CSPs R=Read the item into memory W=Write the item into memory
X				Self Tests : Performs the full suite of required power-up self-tests.	N/A
X				Get Device Info: This function gets status information from the module.	N/A
X				Set Write Protect: This function enables or disables the module with write-protection.	N/A
	X			Set User Disk Password of Partition: This function sets the User Disk Password for Partition to the module to restrict access to the encrypted partition of the module.	W: User Disk Password W: Data Encryption/ Decryption Key of Private Partition W/R: Key Encryption/ Decryption Key of Private Partition W: DRBG Internal State (V and Key), Seed Material of SP 800-90A HMAC-SHA- 256 DRBG R: MAC Key of Secure Channel R: AES Session Key of Secure Channel
	X			Set User Disk Password of Private Partition: This function sets the User Disk Password for Private Partition to the module to restrict access to the encrypted (private) partition of the module.	W: User Disk Password W: Data Encryption/ Decryption Key of Private Partition W/R: Key Encryption/ Decryption Key of Private Partition W: DRBG Internal State (V and Key), Seed Material of

		SP 800-90A HMAC-SHA- 256 DRBG R: MAC Key of Secure Channel R: AES Session Key of Secure Channel
X	Set Master Disk Password of Partition: This function sets the Master Disk Password for Partition to the module to restrict access to the encrypted partition of the module.	W: Master Disk Password W: Data Encryption/ Decryption Key of Private Partition W/R: Key Encryption/ Decryption Key of Private Partition W: DRBG Internal State (V and Key), Seed Material of SP 800-90A HMAC-SHA- 256 DRBG R: MAC Key of Secure Channel R: AES Session Key of Secure Channel
X	Set Master Disk Password of Private Partition: This function sets the Master Disk Password for Private Partition to the module to restrict access to the encrypted (private) partition of the module.	W: Master Disk Password W: Data Encryption/ Decryption Key of Private Partition W/R: Key Encryption/ Decryption Key of Private Partition W: DRBG Internal State (V and Key), Seed Material of SP 800-90A HMAC-SHA- 256 DRBG R: MAC Key of Secure Channel R: AES Session Key of Secure Channel
X	Master Login Into Partition: This function opens (enables access to) the encrypted partition of module with Master Disk Password.	R: Master Disk Password W: Data Encryption/ Decryption Key of Private Partition

			R: Key Encryption/ Decryption Key of Private Partition
			W: DRBG Internal State (V and Key), Seed Material of SP 800-90A HMAC-SHA- 256 DRBG
			R: MAC Key of Secure Channel
			R: AES Session Key of Secure Channel
			W/R: Secure Session Public Key
	X	User Login Into Partition: This function opens (enables access to) the	R: User Disk Password
		encrypted partition of module with User Disk Password.	R: Data Encryption/ Decryption Key of Private Partition
			R: Key Encryption/ Decryption Key of Private Partition
			W: DRBG Internal State (V and Key), Seed Material of SP 800-90A HMAC-SHA-256 DRBG
			R: MAC Key of Secure Channel
			R: AES Session Key of Secure Channel
			W/R: Secure Session Public Key
X		Master Login Into Private Partition:	R: Master Disk Password
		This function opens (enables access to) the encrypted (private) partition of module with Master Disk Password.	R: Data Encryption/ Decryption Key of Private Partition
			W: Key Encryption/ Decryption Key of Private Partition
			W: DRBG Internal State (V and Key), Seed Material of SP 800-90A HMAC-SHA- 256 DRBG
		1	

	D 151 077 00
	R: MAC Key of Secure Channel
	R: AES Session Key of Secure Channel
	W/R: Secure Session Public Key
X X Logout From Partitio function closes (disable encrypted partition of n	es access to) the Channel
	R: AES Session Key of Secure Channel
X X Logout From Private function closes (disable encrypted (private) par	es access to) the Channel
module.	R: AES Session Key of Secure Channel
X X Change Disk Passwor This function changes to Password (or) User Dis	the Master Disk Channel
partition from old passy password.	
	R/W: Master Disk Password (or) User Disk Password
X X Change Disk Passwor Partition: This functio Master Disk Password	on changes the Channel
Password of Private pa password to new passw	rtition from old R: AES Session Key of
	R/W: Master Disk Password (or) User Disk Password
X Create User of Partiti function creates the Us	
associated passwords for partition.	
	R: MAC Key of Secure Channel,
	W: User Disk Password
X Create User of Private	
X Create User of Private This function creates the associated passwords for Private partition.	ne User and
This function creates the associated passwords for	ne User and or accessing the R: MAC Key of Secure

				W: Data Encryption/ Decryption Key of Private Partition W: Key Encryption/ Decryption Key of Private Partition W: DRBG Internal State (V and Key), Seed Material of SP 800-90A HMAC-SHA- 256 DRBG
	X	Х	Write Mass-Storage Data to Partition This function writes data to the (encrypted) partition.	R: MAC Key of Secure Channel R: AES Session Key of Secure Channel R: Data Encryption/ Decryption Key of Private Partition
	X	X	Read Mass-Storage Data to Partition: This function reads data from the (encrypted) partition.	R: MAC Key of Secure Channel R: AES Session Key of Secure Channel R: Data Encryption/ Decryption Key of Private Partition
	X	X	Write Mass-Storage Data to Private Partition: This function writes data to the private (encrypted) partition.	R: MAC Key of Secure Channel R: AES Session Key of Secure Channel R: Data Encryption/ Decryption Key of Private Partition
	X	X	Read Mass-Storage Data to Private Partition: This function reads data from the private (encrypted) partition.	R: MAC Key of Secure Channel R: AES Session Key of Secure Channel R: Data Encryption/ Decryption Key of Private Partition
X			Read Mass-Storage Data from CD Partition: This function reads data from the public CD partition.	R: Data Encryption/ Decryption Key of CD Area
X			Show Status : This function gets the status from specified partition.	N/A

		X	CD Update : This function enables writing of data to the CD partition.	R: CD Update Public Key
		X	Set CD Update Public Key: This function updates the 2048-bit RSA public key used to verify the signature of the data written to CD partition.	R, W: CD Update Public Key
	X		Start Firmware Update: This function enables the secure firmware update via RSA 2048 with SHA-256 digital signature verification (limited operational environment firmware load test).	R,W: Firmware Update Public Key
X			Zeroize : This function zeroizes all the CSPs, and puts module into uninitialized state.	W: All CSPs

<u>Table 7</u> – Services Authorized for Roles, Access Rights within Services (FIPS 140-2 Table C3, Table C4) Cont'd

Physical Security Policy

The following physical security mechanisms are implemented by the cryptographic module:

- Production grade components.
- Opaque tamper evident metal and plastic enclosure without any gaps or openings.
- Strong adhesive materials that prevent dismantling the module without high probability of causing severe damage and visible tamper evidence.
- Chips and pin connectors are coated with epoxy.

NOTICE: The FIPS 140-2 Area 5 physical security testing was performed at ambient temperature; Kanguru Solutions does not claim any FIPS 140-2 Area 5 physical security protection beyond the ambient temperature. The module hardness testing was only performed at a single temperature and no assurance is provided for Level 3 hardness conformance at any other temperature.

The following table summarizes the actions required by the Master/Cryptographic Officer Role to ensure that physical security is maintained.

Physical Security Mechanisms	Recommended frequency of inspection and testing	Inspection/Test Guidance Details
Production grade	N/A	N/A

components		
Opaque non	Upon each usage	Inspect the entire perimeter for
removable metal		scratches, scrapes, gouges, cuts and any
enclosure with		other signs of tampering. Remove the
strong adhesive		unit from service when any such
materials		markings are found.

<u>Table 8</u> - Inspection/Testing of Physical Security Mechanisms (FIPS 140-2 Table C5)

Mitigation of Other Attacks Policy

The cryptographic module has not been including the security mechanisms implemented to mitigate the attacks.

Other	Mitigation	Specific
Attacks	Mechanism	Limitations
N/A	N/A	N/A

<u>Table 9</u> - *Mitigation of Other Attacks (FIPS 140-2 Table C6)*

References

- FIPS PUB 140-2
- FIPS PUB 140-2 DTR
- FIPS PUB 140-2 Implementation Guidance
- FIPS 197 AES
- FIPS 180-4 SHS
- RSA PKCS#1 V2.1
- SP 800-90A

Appendix 1 – Part Number Matrix

(Kanguru Defender 3000: Hardware Version 1.0; Firmware

version: 2.10.10 [1] and 2.11.10 [2])

Storage Capacity	Part Number
8GB	KDF3000-8G [1, 2]
16GB	KDF3000-16G [1, 2]
32GB	KDF3000-32G [1, 2]
64GB	KDF3000-64G [1, 2]
128GB	KDF3000-128G [1, 2]
256GB	KDF3000-256G [2]

<u>Table 10</u> – *Module Part Numbers*