

# **STMICROELECTRONICS**

# Trusted Platform Module ST33TPHF2ESPI & ST33TPHF2EI2C

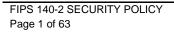
ST33HTPH2E28AAF0 / ST33HTPH2E32AAF0 / ST33HTPH2E28AAF1 / ST33HTPH2E32AAF1 / ST33HTPH2E28AHB3 / ST33HTPH2E32AHB3 / ST33HTPH2E28AHB4 / ST33HTPH2E32AHB4 / ST33HTPH2E28AHB7 / ST33HTPH2E32AHB7 / ST33HTPH2E28AHB8 / ST33HTPH2E32AHB8 / ST33HTPH2E28AHD6 / ST33HTPH2E32AHD6

# FIPS 140-2 Security Policy Level 1

Firmware revision: HW version: 49.14 / 49.15 ST33HTPH revision A

Date: 2020/05/19 Document Version: 02-09

NON-PROPRIETARY DOCUMENT





#### **Table of Contents**

1	MODULE DESCRIPTION	3
	1.1 DEFINITION	3
	1.2 MODULE IDENTIFICATION	•••••
	1.2.1 AAF0/AAF1	
	1.2.2 AHB3/AHB4	
	1.2.3 AHB7/AHB8	-
	1.2.4         AHD6           1.3         PINOUT DESCRIPTION	-
	1.3.1 SPI configuration	
	1.3.2 P <sup>2</sup> C configuration	
	1.4 BLOCK DIAGRAMS	
	1.5 SECURITY LEVELS	
	1.6 CRYPTOGRAPHIC FUNCTIONS	
	1.7     Modes of Operation	
	1.7.2 TPM1.2 approved mode	
	1.7.3 Limited and error modes	
	1.8 Ports and interfaces	
2	IDENTIFICATION AND AUTHENTICATION POLICY	
-		
	2.1 TPM1.2	
	2.1.1 Roles 2.1.2 Authentication	
	2.7.2 Addrenication	
	2.2.1 Roles	
	2.2.2 Authentication	
3	ACCESS CONTROL POLICY	25
Ũ		-
	3.1 TPM1.2	
	3.1.1         List of Keys and CSPs           3.1.2         Services	
	3.1.3 Authorization	
	3.1.4 Key management	
	3.2 TPM2.0	
	3.2.1 List of Keys and CSPs	
	3.2.2         Services           3.2.3         Authorization	
	3.2.3 Authonization	
4	SELF-TESTS	
	4.1 TPM1.2	
	4.1.1 Power-up tests list	
	4.1.2 Full self-tests list	
	<ul><li>4.1.3 Conditional tests list</li><li>4.1.4 Verification</li></ul>	
	4.7.4 Venilcauon	
	4.2.1 Power-up tests list	
	4.2.2 Full self-tests list	55
	4.2.3 Conditional tests list	
	4.2.4 Verification	
5	PHYSICAL SECURITY POLICY	57
6	OPERATIONAL ENVIRONMENT	58
7	MITIGATIONS OF OTHER ATTACKS	
	7.1 INTERNAL TAMPER DETECTION	50
	7.2 Environmental protection	
8		
9		
-		
IN	MPORTANT NOTICE – PLEASE READ CAREFULLY	63



### 1 MODULE DESCRIPTION

# 1.1 <u>Definition</u>

The ST33TPHF2ESPI & ST33TPHF2EI2C Trusted Platform Module is a fully integrated security module designed to be integrated into personal computers and other embedded systems. The security module is used primarily for cryptographic key generation, key storage and key management as well as generation and secure storage for digital certificates.

The TPM is a single chip cryptographic HW module as defined in **[FIPS 140-2]**. The single silicon chip is encapsulated in a hard, opaque, production grade integrated circuit (IC) package.

The cryptographic boundary is defined as the perimeter of the IC package. The security module supports SPI and I<sup>2</sup>C interfaces compliant with the Trusted Computing Group (TCG) specification for PC Client [PTP 0.43]. The HW and FW cryptographic boundaries are indicated in 0 of the current document.

The security module implements both version 1.2 and 2.0 of the Trusted Computing Group (TCG) specification for Trusted Platform Modules (TPM).

# 1.2 <u>Module identification</u>

The hardware and firmware versions covered by the FIPS evaluation are identified as follow:

- Hardware version: ST33HTPH revision A
- Firmware version: 49.14 (SPI) & 49.15 (I<sup>2</sup>C)

FW version can be retrieved via response to the command TPM\_GetCapability (TPM1.2) and TPM2\_GetCapability (TPM2.0) with property set to TPM\_PT\_FIRMWARE\_VERSION\_1. The cryptographic services are provided by the cryptographic library "NesLib 5.1 for ST33". The product is manufactured in two packages:

- TSSOP28
  - TSSOP 28-pin
  - 4.4 x 9.7 mm
- VQFN32
  - Very thin pitch Quad pack no-lead 32-pin
  - 5 x 5 mm

The security module is available in the following configurations:

# 1.2.1 <u>AAF0/AAF1</u>

#### Table 1: Security module configurations

	Module configuration				
Product name / HW version	ST33TPHF2ESPI/ ST33HTPH revision A				
Package	TSSOP28 VQFN32 TSSOP28 VQFN3				
Part number	ST33HTPH2E28 ST33HTPH2E32 AAF0 AAF0		ST33HTPH2E28 AAF1	ST33HTPH2E32 AAF1	
Default mode	TPN	TPM1.2 TPM2.0			
Marking	P68HAAF0 P68HAAF1			AAF1	
FW version	49.00 / 49.141				

<sup>&</sup>lt;sup>1</sup> The default FW version of this configuration is 49.00 (not part of this validation). To operate with FW version 49.14, module FW must be first field upgraded from 49.00 to 49.14.



Figure 1: Picture of the Cryptographic Module (TSSOP28) – Marking P68HAAF0 / P68HAAF1



Figure 2: Picture of the Cryptographic Module (VQFN32) – Marking P68HAAF0 / P68HAAF1



#### 1.2.2 <u>AHB3/AHB4</u>

Table 2: Security module configurations

	Module configuration			
Product name / HW version	ST33TPHF2ESPI/ ST33HTPH revision A			
Package	TSSOP28 VQFN32 TSSOP28 VQFN32			
Part number	ST33HTPH2E28 AHB3	E28 ST33HTPH2E32 ST33HTPH2E28 ST33HTPH2 AHB3 AHB4 AHB4		ST33HTPH2E32 AHB4
Default mode	TPN	/1.2	TPM2.0	
Marking	P68HAHB3		P68HAHB4	
FW version	49.04 / 49.14 <sup>1</sup>			

Figure 3: Picture of the Cryptographic Module (TSSOP28) – Marking P68HAHB3 & P68HAHB4



Figure 4: Picture of the Cryptographic Module (VQFN32) – Marking P68HAHB3 & P68HAHB4



<sup>1</sup> The default FW version of this configuration is 49.04 (not part of this validation). To operate with FW version 49.14, module FW must be first field upgraded from 49.04 to 49.14.



#### 1.2.3 <u>AHB7/AHB8</u>

#### Table 3: Security module configurations

	Module configuration			
Product name / HW version	ST33TPHF2EI2C/ ST33HTPH revision A			
Package	TSSOP28	VQFN32	TSSOP28	VQFN32
Part number	ST33HTPH2E28 ST33HTPH2E32 AHB7 AHB7		ST33HTPH2E28 AHB8	ST33HTPH2E32 AHB8
Default mode	TPM1.2 TPM2.0			<i>N</i> 2.0
Marking	P68HAHB7 P68HAHB8			AHB8
FW version	49.05 / 49.15 <sup>1</sup>			

Figure 5: Picture of the Cryptographic Module (TSSOP28) – Marking P68HAHB7 & P68HAHB8




Figure 6: Picture of the Cryptographic Module (VQFN32) – Marking P68HAHB7 & P68HAHB8

P68HAHB7	P68HAH88
A6S	A4K
PHL 78723	PHL 78722
ST VA	ST VQ

#### 1.2.4 <u>AHD6</u>

Table 4: Security module configuration

	Module configuration			
Product name / HW version	ST33TPHF2ESPI/ ST33HTPH revision A			
Package	TSSOP28 VQFN32			
Part number	ST33HTPH2E28AHD6	ST33HTPH2E32AHD6		
Default mode	TPM2.0			
Marking	PEAHD6			
FW version	49.14			





<sup>&</sup>lt;sup>1</sup> The default FW version of this configuration is 49.05 (not part of this validation). To operate with FW version 49.15, module FW must be first field upgraded from 49.05 to 49.15.

Figure 7: Picture of the Cryptographic Module (TSSOP28) – Marking PEAHD6



Figure 8: Picture of the Cryptographic Module (VQFN32) – Marking PEAHD6







# 1.3 Pinout description

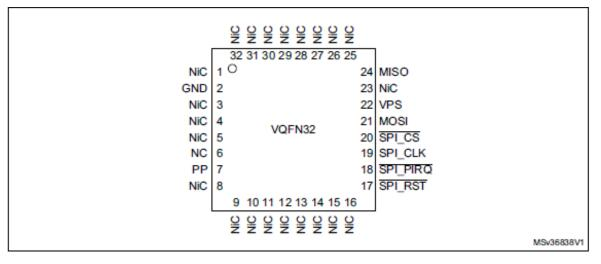
The pin layouts for ST33TPHF2ESPI are shown in Figure 9 and in Figure 10: VQFN32 Pinout Diagram. Pin layouts for ST33TPHF2EI2C are shown in Figure 11: TSSOP28 Pinout Diagram and in Figure 12: VQFN32 Pinout Diagram.

#### 1.3.1 SPI configuration

# Figure 9: TSSOP28 Pinout Diagram

	[		
NiC	10	28	NIC
NiC	2	27	NiC
NiC	3	26	MISO
GND	4	25	NIC
NiC	5	24	VPS
NC	6	23	MOSI
PP	7 TSSOP28	22	SPI_CS
NiC	8 1550P26	21	SPI_CLK
NiC	9	20	SPI_PIRQ
NiC	10	19	NIC
NiC	11	18	NIC
NiC	12	17	NiC
NiC	13	16	SPI_RST
NiC	14	15	NiC
			MSv36839V1

### Figure 10: VQFN32 Pinout Diagram





Next table gives a description of the products pins.

Signal	Туре	Description
		<b>Power supply</b> . This pin must be connected to 1.8V or 3.3V DC
VPS	Input	power rail supplied by the motherboard.
GND	Input	GND has to be connected to the main motherboard ground.
SPI_RST	Input	SPI Reset used to re-initialize the device
MISO	Output	SPI Master Input, Slave Output (output from slave)
MOSI	Input	SPI Master Output, Slave Input (output from master)
SPI_CLK	K Input SPI serial clock (output from master)	
SPI_CS	Input	SPI slave select (active low; output from master)
SPI_PIRQ Output SPI IRQ used by TPM to generate an interrupt		SPI IRQ used by TPM to generate an interrupt
		Physical presence, active high, internal pull-down. Used to
PP	Input	indicate Physical Presence to the TPM.
Not internally connected: not connected to the die. Ma		Not internally connected: not connected to the die. May be left
NiC - unconnected but no impact on TPM if connected.		unconnected but no impact on TPM if connected.
		Not Connected: connected to the die but not usable. May be left
NC - unconnected. Internal pull-down.		unconnected. Internal pull-down.

# Table 5: ST33TPHF2E Pin definition (SPI configuration)

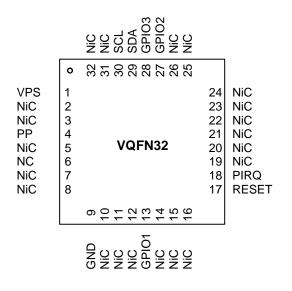
# 1.3.2 <u>I<sup>2</sup>C configuration</u>

# Figure 11: TSSOP28 Pinout Diagram

SDA SCL NiC NiC NiC PP NiC VPS GND NiC NiC NiC	1 ° 2 3 4 5 6 7 <b>TSSOP28</b> 8 9 10 11 12 13 14	28 27 26 25 24 23 22 21 20 19 18 17 16	GPIO3 GPIO2 NiC NiC NiC NiC NiC PIRQ NiC NiC NiC RESET GPIO1
		••	



#### Figure 12: VQFN32 Pinout Diagram



Next table gives a description of the products pins.

Table 6: ST33TPHF2E Pin	definition (I <sup>2</sup> C	configuration)
-------------------------	------------------------------	----------------

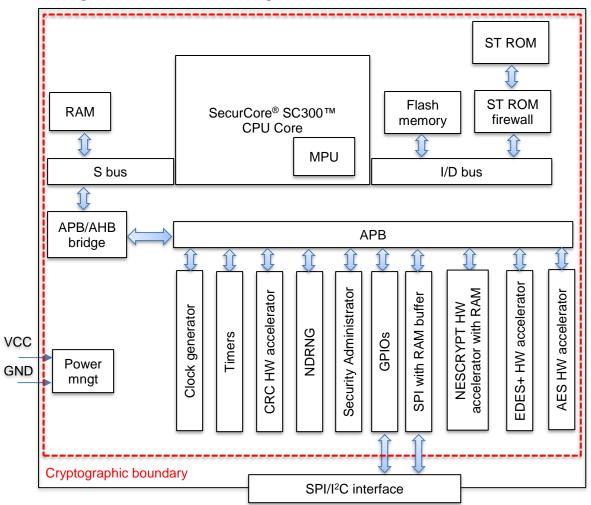
Signal	Туре	Description	
		Power supply. This pin must be connected to 1.8V or 3.3V	
VPS	Input	DC power rail supplied by the motherboard.	
GND	Input	GND has to be connected to the main motherboard ground.	
RESET	Input	Reset used to re-initialize the device	
SCL	Input	I <sup>2</sup> C serial clock (Open drain with no weak pull-up resistor)	
SDA	Input/Output	I <sup>2</sup> C serial data (Open drain with no weak pull-up resistor)	
PIRQ	Output	IRQ used by TPM to generate an interrupt	
GPIO1	Input/Output	GPIO default to low (not used, reserved for future use)	
GPIO2	Input/Output	GPIO default to low (not used, reserved for future use)	
GPIO3	Input/Output	GPIO default to low (not used, reserved for future use)	
PP	Input	<b>Physical presence</b> , active high, internal pull-down. Used to indicate Physical Presence to the TPM.	
		Not internally connected: not connected to the die. May be	
NiC	-	left unconnected but no impact on TPM if connected.	
		Not Connected: connected to the die but not usable. May be	
NC	-	left unconnected. Internal pull-down.	

life.augmented

#### 1.4 Block diagrams

A block diagram of the hardware ST33HTPH (with its associated cryptographic boundary) is provided in Figure 13. TPM is composed of:

- A SecurCore<sup>®</sup> SC300<sup>™</sup> CPU core including a MPU (Memory Protection Unit)
- Memories (RAMs, Flash and ROM)
- HW accelerators for CRC (16 and 32-bits) and cryptographic operations (symmetric with EDES+ and AES and asymmetric with NESCRYPT)
- A clock generator and three 16-bit timers
- NDRNG (non-deterministic random bit generator)
- SPI master/slave block
- A security administration block dedicated to chip security configuration and alarms detection
- FW and data stored in the memory areas

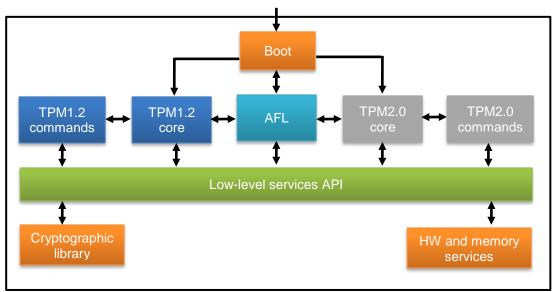


#### Figure 13: ST33HTPH block diagram





A block diagram of the TPM FW is provided in Figure 14: TPM FW block diagram.



#### Figure 14: TPM FW block diagram

TPM FW is composed of:

- Non-upgradable code blocks located in ROM & flash memories (depicted in orange)
  - Boot code
  - Cryptographic library
  - HW and memory low-level services
- Upgradable code blocks via secure field upgrade mechanism (blue and green boxes)
  - Application flash loader (AFL) in charge of TPM field upgrade
  - TPM1.2 core
  - TPM1.2 commands code
  - TPM2.0 core
  - TPM2.0 commands code
  - Low-level services API (incl. cryptographic services, memory management, ...)



#### 1.5 <u>Security levels</u>

The cryptographic module meets the overall requirements applicable to Level 1 security of FIPS 140-2.

Security Requirements Section	Level
Cryptographic Module Specification	1
Cryptographic Module Ports and Interfaces	1
Roles, Services and Authentication	1
Finite State Model	1
Physical Security	3
Operational Environment	N/A
Cryptographic Key Management	1
EMI/EMC	1
Self-Tests	1
Design Assurance	1
Mitigation of Other Attacks	1
Overall	1

# Table 7: Module Security Level Specification





#### 1.6 Cryptographic functions

The security module supports the following cryptographic algorithms (both approved and nonapproved). Algorithm certificate numbers for each approved algorithm are listed below. All algorithms, keys size or curve lengths listed below are part of services offered by the module.

CAVP Cert #	Algorithm	Standard	lengths, curves or moduli		Use
2342	RSA	FIPS 186-4	SHA-256, RSASSA-PKCS- v1.5	2048	Digital signature generation
		FIPS 186-4	SHA-1 <sup>1</sup> , SHA-256, RSASSA-PKCS- v1.5, RSASSA- PSS	1024 <sup>2</sup> , 2048	Digital signature verification
		FIPS 186-4	Appendix C3.1	2048	Key generation
1045	CVL RSADP	SP800-56B	RSA decryption primitive	2048	Key transport
C1094 & C1096	ECDSA	FIPS 186-4	SHA-256	P-224, P- 256	Digital signature generation
		FIPS 186-4	SHA-1, SHA-256	P-224, P- 256	Digital signature verification
		FIPS 186-4	-	P-224, P- 256	Key verification
	ECDSA	FIPS 186-4	Appendix B.4.2	P-224, P- 256	Key generation
C1094 & C1096	HMAC (single call)	FIPS 198-1	SHA-1, SHA-256	160, 256	Message authentication
C1095 & C1097	HMAC (sequence)	FIPS 198-1	SHA-1, SHA-256	160, 256	Message authentication
C1094 & C1096	KBKDF	SP 800-108	CTR		Key derivation
C1094 & C1096	CVL TPM <sup>3</sup>	SP 800-135	HMAC SHA-1		Key derivation
1361	DRBG	SP 800-90A	HASH_based		Deterministic random bit generation
4338	AES	FIPS 197, SP 800-38A	ECB, CFB, OFB, CBC, CTR	128, 192, 256	Data encryption/decryption
2345	Triple-DES	SP 800-67, SP 800-38A	TECB, TCBC, TCFB64, TOFB, CTR	192	Data encryption/decryption

#### Table 8: Approved algorithms





<sup>&</sup>lt;sup>1</sup> Legacy use only

<sup>&</sup>lt;sup>2</sup> Legacy use only

<sup>&</sup>lt;sup>3</sup> TPM key establishment protocol that uses TPM KDF has not been reviewed or tested by the CAVP and CMVP (IG D.11)

NA	KTS (AES cert #4338 + HMAC cert #C1094)	SP 800-38F	CFB	128, 256	Key transport
	KTS (AES cert #4338 + HMAC cert #C1096)				
3539	SHS	FIPS 180-4	SHA-1, SHA-256		Message digest
Vendor affirmation	CKG	SP800-133 (per IG D.12)	Direct generation, Generation		Key generation <sup>1</sup>
	KTS RSA	SP800-56B	KTS-OAEP-basic	2048	Key transport
	KAS SSC	SP 800-56A Rev3	ECC	P-224, P-256	Key agreement scheme – shared secret computation
	KDA	SP800-56C Rev 1			Key derivation

### **Table 9: Allowed algorithms**

Algorithm	Caveat	Use
NDRNG	NA	Seed or reseed DRBG 800-90A (with approximatively 345 bits of entropy). Generate random numbers not dedicated to be used as cryptographic material.

#### Table 10: Non-approved algorithms

Algorithm	Use
RSA (key length = 1024 bits)	Key and digital signature generation
SHA-1	Digital signature generation
ECSchnorr	Digital signature generation and verification
ECDAA	Digital signature generation
MGF1	Encryption/decryption



<sup>&</sup>lt;sup>1</sup> Symmetric keys and seeds used for generating the asymmetric keys are either generated by using KBKDF method (TPM2.0), DRBG (unmodified output for TPM2.0 & TPM1.2) or CVL TPM (TPM1.2). Methods are detailed per CSPs in tables Table 20: Keys and CSPs list and Table 24: Keys and CSPs list. FIPS 140-2 SECURITY POLICY NON-PROPRIETARY DOCUMENT

### 1.7 Modes of Operation

At a given time, TPM is configured to process commands according to TPM1.2 or TPM2.0 standard. To operate in FIPS approved mode, TPM shall follow the recommendations listed in the paragraphs below according to the current mode (TPM1.2 or TPM2.0). Switch between TPM1.2 and TPM2.0 (and vice versa) is possible via execution of TPM\_SetMode (TPM1.2) or TPM2\_SetMode (TPM2.0) command followed by a reset of the TPM.

This security policy only applies to the security module when TPM operator follows the recommendations listed below to use the TPM in a FIPS approved mode of operation in TPM1.2 and TPM2.0 modes.

#### 1.7.1 <u>TPM1.2 approved mode</u>

TPM1.2 supports two sequential approved modes of operation. To operate in full FIPS approved mode in TPM1.2:

- TPM\_SelfTestFull command must be executed to switch from limited approved mode to full operational approved mode.
- FIPS mode recommendations listed in §1.7.1.3 must be followed.

#### 1.7.1.1 Limited approved mode

This mode is the default mode when TPM starts. This mode is limited to a subset of TPM services.

Properties	Description
Definition	Transient mode of operation when TPM is power-up and before TPM_SelfTestFull execution
Configuration	No configuration required
Services available	List of available services is indicated in last column of Table 21: Command support table
Algorithms used	SHA-1 & SHA-256
CSPs used	List of CSPs that might be accessed in this mode is indicated in Table 20: Keys and CSPs list
Self-tests	SHS / HW integrity / FW integrity / NDRNG

#### Table 11: TPM1.2 limited approved mode

#### 1.7.1.2 Full operational approved mode

This mode is the full FIPS approved mode of operation.

#### Table 12: TPM1.2 full operational approved mode

Properties	Description
Definition	Full approved mode of operation
Configuration	TPM_SelfTestFull execution
Services available	All services listed in Table 21: Command support table
Algorithms used	All supported algorithms (cf. §1.6)
CSPs used	All CSPs indicated in Table 20: Keys and CSPs list
Self-tests	SHS / HMAC / AES / DRBG / KDF / RSA / HW integrity / FW integrity / NDRNG





# 1.7.1.3 FIPS mode recommendations

To use TPM in a full approved FIPS 140-2 mode (valid for both modes), TPM user shall:

- Follow the procedure to switch from limited to full operational mode
- Use the following commands with the indicated restrictions (Indicated parameters refer to [TPM1.2 Part3 r1.16]. Indicated values refer to [TPM1.2 Part2 r1.16].):
  - TPM\_TakeOwnership: authDataUsage field of srkParams parameter must be different from TPM\_AUTH\_NEVER.
  - TPM\_CreateWrapKey: size of key to be created must be strictly greater or equal to 2048 bits (keySize field of keyInfo parameter). authDataUsage field of keyInfo parameter must be different from TPM\_AUTH\_NEVER.
  - TPM\_LoadKey / TPM\_LoadKey2: size of key to be loaded must be strictly greater or equal to 2048 bits (keySize field of keyInfo parameter). authDataUsage field of keyInfo parameter must be different from TPM\_AUTH\_NEVER.
  - TPM\_CMK\_CreateKey: size of key to be created must be strictly greater or equal to 2048 bits (keySize field of keyInfo parameter). authDataUsage field of keyInfo parameter must be different from TPM\_AUTH\_NEVER.
  - TPM\_MakeIdentity: authDataUsage field of idKeyParams parameter must be different from TPM\_AUTH\_NEVER.
  - TPM\_EstablishTransport: If transAttributes field of transPublic parameter is equal to TPM\_TRANSPORT\_ENCRYPT, algld field must be different from TPM\_ALG\_MGF1.
- Use TPM\_OSAP for authentication sessions with TPM\_ET\_AES128\_CTR ADIP encryption scheme for commands listed in Table 22: Encrypted methods for secret and private keys input and marked as using AES\_CTR to input or output CSPs.
- Use SHA-256 hash algorithm for digital signature generation. It concerns the following services:
  - TPM\_Sign
- Not use services that don't meet FIPS 140-2 criteria:
  - TPM\_DAA\_Join (use of MGF1 as encryption scheme)
  - TPM\_DAA\_Sign (use of MGF1 as encryption scheme)
  - TPM\_CertifyKey (signature generation using SHA1)
  - TPM\_CertifyKey2 (signature generation using SHA1)
  - TPM\_Quote (signature generation using SHA1)
  - TPM\_Quote2 (signature generation using SHA1)
  - TPM\_TickStampBlob (signature generation using SHA1)
  - TPM\_ReleaseTransportSigned (signature generation using SHA1)

If operator does not strictly follow the FIPS approved mode recommendations, TPM is considered as being in a FIPS non-approved mode of operation.

To use the TPM in a FIPS approved mode if it was previously used in a FIPS non-approved mode, the operator shall:

• Zeroize all data listed in Table 20: Keys and CSPs list that could potentially be reused as CSPs in FIPS approved mode

To use the TPM in a FIPS non-approved mode if it was previously used in a FIPS approved mode, the operator shall:

 Zeroize all CSPs listed in Table 20: Keys and CSPs list that could potentially be used by FIPS non-approved algorithms in FIPS approved mode



### 1.7.2 <u>TPM2.0 approved mode</u>

TPM2.0 supports 2 sequential approved modes of operation. To operate in full FIPS approved mode in TPM2.0:

- TPM2\_SelfTest (full=YES) command must be executed to switch from limited approved mode to full operational approved mode.
- FIPS mode recommendations listed in §1.7.2.3 must be followed.

# 1.7.2.1 Limited approved mode

This mode is the default mode when TPM starts. This mode is limited to a subset of TPM services.

Properties	Description
Definition	Transient mode of operation when TPM is power-up and before TPM2_SelfTest(full=YES) execution
Configuration	No configuration required
Services available	List of available services is indicated in last column of Table 21: Command support table.
Algorithms used	SHA / HMAC / AES / DRBG / KDF / Triple-DES
CSPs used	List of CSPs that might be accessed in this mode is indicated in Table 24: Keys and CSPs list.
Self-tests	SHS / HMAC / AES / DRBG / KDF / Triple-DES / HW integrity / FW integrity / NDRNG

#### Table 13: TPM2.0 limited approved mode

#### 1.7.2.2 Full operational approved mode

This mode is the full FIPS approved mode of operation.

#### Table 14: TPM2.0 full operational approved mode

Properties	Description
Definition	Full approved mode of operation
Configuration	TPM2_SelfTest(full=YES) execution
Services available	All services
Algorithms used	All supported algorithms (cf. §1.6)
CSPs used	All CSPs
Self-tests	SHS / HMAC / AES / DRBG / KDF / Triple-DES / RSA / EC-DH / ECDSA / HW integrity / FW integrity / NDRNG

#### 1.7.2.3 FIPS mode recommendations

To use the TPM in a FIPS approved mode of operation (valid for both modes), the TPM operator **shall**:

- Follow the procedure to switch from limited to full operational mode
- Use an encryption session for the commands that inputs/outputs CSPs (List is indicated at §3.2.4.1). For commands without authorization, encryptedSalt used in TPM\_StartAuthSession on encryption session creation must be different from the empty buffer.
- Use an approved symmetric algorithm (AES) for encryption sessions



- Use authorization session based on HMAC or policy (no password allowed, cf. §2.2.2.1).
- Duplicate only objects with *encryptedDuplication* attribute set.
- Not use FIPS 140-2 non-approved algorithms:
  - SHA-1 for RSA digital signature generation
  - o EC Schnorr for ECC digital signature generation
  - ECDAA for ECC digital signature generation

For the following services:

- TPM2\_Sign, TPM2\_Certify, TPM2\_CertifyCreation, TPM2\_Quote, TPM2\_GetSessionAuditDigest, TPM2\_GetCommandAuditDigest, TPM2\_GetTime, TPM2\_NV\_Certify, TPM2\_Commit
- Use a policy including TPM2\_PolicyAuthValue as a minimum in the policy sequence in case authorization is ensured by policy (authorization by policy must be at least as secure as authorization by HMAC).
- Not use TPM2\_LoadExternal service to load TDES keys into the TPM.
- Limit number of encryptions with a same TDES key to a maximum of 2<sup>16</sup> encryptions.
- Use TPM2\_HierarchyChangeAuth after first TPM init or after each TPM2\_Clear to set the authorization value for the endorsement, platform, owner and lockout hierarchies.
- Use TPM2\_CreatePrimary command only for RSA and ECC key with default template.

If operator does not strictly follow the FIPS approved mode recommendations (ex: use of XOR instead of AES in encryption session), TPM is considered as being in a FIPS non-approved mode of operation.

To use the TPM in a FIPS approved mode if it was previously used in a FIPS non-approved mode, the operator shall:

• Zeroize all data listed in Table 24: Keys and CSPs list that could potentially be reused as CSPs in FIPS approved mode

To use the TPM in a FIPS non-approved mode if it was previously used in a FIPS approved mode, the operator shall:

• Zeroize all CSPs listed in Table 24: Keys and CSPs list that could potentially be used by FIPS non-approved algorithms in FIPS approved mode



#### 1.7.3 Limited and error modes

TPM may reach specific states depending on sequence of operation that occurred.

#### 1.7.3.1 Shutdown mode

The shutdown mode is an infinite HW reset loop that may be exit only by a power-off/poweron sequence. This state is entered when TPM detects that a FW integrity check failed during the TPM boot sequence.

#### 1.7.3.2 Failure mode

Failure mode is a state of TPM that restricts the commands that can be executed to TPM\_Startup / TPM\_GetCapability / TPM\_GetTestResult for TPM1.2 and TPM2\_GetCapability / TPM2\_GetTestResult for TPM2.0. TPM answers to all other commands with a specific error code: TPM\_FAILEDSELFTEST (0x1C) for TPM1.2 and TPM\_RC\_FAILURE (0x101). This state is entered when one (except FW integrity test) of the self-tests fails.

#### 1.7.3.3 Reduced mode

The reduced mode is a specific state of the field upgrade mode (refer to §6) that can be reached if the on-going field upgrade procedure failed due to an error detected in the field upgrade commands received. In reduced mode, only a subset of commands might be executed: TPM\_FieldUpgradeStart / TPM\_FieldUpgradeData / TPM\_GetCapability / TPM\_GetTestResult / TPM\_ContinueSelfTest for TPM1.2 and TPM2\_FieldUpgradeStart / TPM2\_FieldUpgradeData / TPM2\_GetTestResult / TPM2\_GetCapability / TPM2\_GetTestResult / TPM2\_GetCapability / TPM2\_GetTestResult / TPM2\_SelfTest for TPM2.0. TPM answers to all other commands with the error TPM\_RC\_COMMAND\_CODE (0x143). Reduced mode can be exited in case of the reception of a successful TPM\_FieldUpgradeStart/TPM2\_FieldUpgradeStart command that reloads the previous installed firmware.

#### 1.8 Ports and interfaces

The physical port of the security module is the SPI bus or I<sup>2</sup>C Bus. The logical interfaces and their mapping to physical ports of the module are described below:

Logical interface	Description	Physical port		
Control Input Interface	Control Input commands issued to	SPI: SPI_CS /		
Interface	the security module	SPI_CLK / MOSI / SPI_RST / PP		
		I <sup>2</sup> C : SCL / SDA / RESET / PP		
Status Output Interface	Status data output by the chip	SPI: SPI_CS /		
Interface		SPI_CLK / MISO / SPI_PIRQ		
		I <sup>2</sup> C : SCL / SDA / PIRQ		
Data Input Interface	Data provided to the chip as part of	SPI: SPI_CS /		
	the data processing commands	SPI_CLK / MOSI		
		I <sup>2</sup> C : SCL / SDA		
Data Output Interface	Data output by the chip as part of	SPI: SPI_CS /		
Intenace	the data processing command	SPI_CLK / MISO		
		I <sup>2</sup> C : SCL / SDA		
Power interface	Power interface of the chip	VPS / GND		

#### Table 15: Ports and interfaces



Here are some details concerning the ports and interfaces of TPM:

- 1. The module does not include a maintenance interface.
- Control and data inputs are multiplexed over the same physical interface. Control and data are distinguished by properly parsing input TPM command parameters according to input structures description, indicated for each TPM2.0 command in [TPM2.0 Part3 r1.16]<sup>1</sup> and TPM1.2 command in [TPM1.2 Part3 r1.16]<sup>2</sup>.
- 3. Status and data output are multiplexed over the same physical interface. Status and data are distinguished by properly setting output TPM response parameters according to output structures description, indicated for each TPM2.0 command in **[TPM2.0 Part3 r1.16]** and TPM1.2 command in **[TPM1.2 Part3 r1.16]**.
- 4. The logical state machine and the command structure parsing of the module prevent from using input data externally from the "data input path" and prevent from outputting data externally from the "data output path".
- 5. While performing key generation or key zeroization (no manual key entry on TPM), the output data path is logically disconnected while the output status path remains connected to report any possible failure during command processing. Generally, the output data path is only connected when TPM outputs response containing data.
- 6. In TPM1.2 mode, plaintext data might be output through usage of:
  - TPM\_UnBind
  - TPM\_Unseal

To prevent inadvertent release of the plaintext data, both commands performs:

- Check of command input structure
- Check of command authorization (cf. §2.2.1 for details)
- Decryption of the input blob with private part of specified key

In TPM2.0 mode, plaintext data might be output through usage of:

• TPM2\_Unseal, TPM2\_RSA\_Decrypt, TPM2\_EncryptDecrypt

To prevent inadvertent release of the plaintext data, command performs:

- Check of command input structure
- Check of command authorization
- Decryption of the input blob with private part of specified key

However an encryption session might be used with these commands to avoid releasing plaintext data.

7. The logical state machine and command structure of the module guarantees the inhibition of all data output via the data output interface whenever an error state exists and while doing self-tests.

<sup>2</sup> Some commands only deal with control input and status output parameters





<sup>&</sup>lt;sup>1</sup> Some commands only deal with control input and status output parameters

### 2 IDENTIFICATION AND AUTHENTICATION POLICY

This chapter gives details about the roles managed by TPM for TPM1.2 and TPM2.0 modes.

# 2.1 <u>TPM1.2</u>

#### 2.1.1 <u>Roles</u>

Services (services are listed in §3.2.2) proposed by TPM are accessible under different roles. Next table defines the different roles supported by the TPM.

#### Table 16: Roles

Role	Description	Type of authentication	Authentication data
Crypto officer (CO)	Equivalent to TPM owner (cf. [TPM1.2 Part1 r1.16] for role definition). Some TPM services are reserved to owner (initialization/configuration).	Role based	160-bit secret data (Owner AuthData)
User (U)	Role requiring entity authorization, operator authorization.	Role based	160-bit secret data (key usageAuth or operator AuthData)
Physical presence (PP)	HW assertion that proves that an operator is physically present (no remote access)	HW based	None
No authentication (NA)	Some TPM services do not require any authentication.	None	None

The security module does NOT provide a Maintenance Role or Maintenance Interface.

Cryptographic module does NOT support concurrent operators.

#### 2.1.2 <u>Authentication</u>

#### 2.1.2.1 Description

Crypto officer and user authentication data knowledge must be proven to authorize some TPM services. TPM uses a two-step mechanism for authorization that consists in:

- 1. Opening a session of the following types:
  - a. OIAP: Object-Independent Authorization Protocol
  - b. OSAP: Object-Specific Authorization Protocol
  - c. DSAP: Delegation-Specific Authorization Protocol

Session is used to establish a sequence of nonce-data included in the authorization process (protection against replay attacks). OSAP and DSAP sessions also create a shared secret used as HMAC key for command authorization. For OIAP, the authorization data is directly used as HMAC key.

2. Using the command to be authorized by verifying if HMAC (based on authorization value) passed as parameter corresponds to the value computed by TPM. If they match, command execution is authorized.

Secret authorization data is never exposed in plaintext (there is one exception for operatorAuth entered by TPM\_SetOperatorAuth service and used by TPM\_SetTempDeactivated). HMAC computation output based on the authorization data enables to prove knowledge of this secret.

When power is removed from the module, all existing authentication sessions are destroyed. Therefore, the module must re-authenticate every role or identity after each power-on sequence.



# 2.1.2.2 Authorization strength

As authorization values are 160-bit random values (based on unbiased distribution of '0' and '1'), the probability for an attacker to guess the authorization data is:

$$\frac{1}{2^{160}} = 6,84 * 10^{-49}$$

This value matches the requirement of 1\*10<sup>-6</sup> indicated in [FIPS 140-2].

The number of attempts per minute that an attacker can make is limited by the DAM (Dictionary Attack Mechanism). DAM consists in counting the number of failed authentication. When this counter reaches a pre-defined threshold, a lockout period is started. During this period, no authorized command execution is allowed and a specific error (TPM\_DEFEND\_LOCK\_RUNNING) is returned in TPM response until period expires. Next table indicates the threshold values and the lockout durations:

Table 17: DAM lockout durations

Failed authentication counter	<10	10 (DAM threshold)	11	12	13	 23	>23
Lockout period (in seconds)	0	10	20	40	60	 81920	86400

This table indicates that an attacker can do a maximum (during the first minute) of 12 trials per minute (if failed authorization counter reaches 12 it means total lockout period is equal to 10s + 20s + 40s = 70s). As a result the probability per minute that a random attempt will lead to a successful authorization matches FIPS requirements. Value is equal to:

$$12 * \frac{1}{2^{160}} = 8,21 * 10^{-48}$$

This value matches the requirement of 1\*10<sup>-5</sup> indicated in [FIPS 140-2].

NB: commands handling (reception, processing and response sending) is negligible compared to the lockout periods and not taken into account in the above computation.

# 2.2 <u>TPM2.0</u>

# 2.2.1 <u>Roles</u>

Services (services are listed in §3.2.2) proposed by TPM are accessible under different roles. Next table defines the different roles supported by the TPM.

Role	Description	Type of authentication	Authentication data
Crypto officer (CO)	Role that requires knowledge of the authValue or authPolicy associated to one of the hierarchy (incl. lockout).	Role based	256-bit secret data (authValue and/or authPolicy)
User (U)	Role that requires knowledge of the authValue or authPolicy associated to one object or NV index.	Role based	160-bit or 256-bit secret data (authValue and/or authPolicy). Authorization depends on userWithAuth object attribute.

#### Table 18: Roles





Admin (A)	The object Administrator controls the certification of an object (TPM2_Certify and TPM2_ActivateCredential) and controls changing of the authValue of an object (TPM2_ObjectChangeAuth).	Role based	160-bit or 256-bit secret data (authValue and/or authPolicy). Authorization depends on adminWithPolicy object attribute.
DUP (D)	This authorization role is only used for TPM2_Duplicate(). If duplication is allowed, authorization must always be provided by a policy session and the authPolicy equation of the object must contain a command that sets the policy command code to TPM_CC_Duplicate.	Role based	160-bit or 256-bit secret data (authPolicy).

Some commands can also be executed without any authorization role. Those commands are marked as NA in the service list table (Table 25: Command support table).

The security module does NOT provide a Maintenance Role or Maintenance Interface and does NOT support concurrent operators.

Roles are implicitly selected by TPM operator on command execution (cf. Table 25 for correspondence between service and supported role) by proving knowledge of the authorization value or knowledge of the policy sequence (nature of authorization session indicates the type of authorization) that are associated with the object the command is operating on.

An operator might switch from one role to another by executing commands requiring different roles and proving knowledge of the authorization value or policy sequence of objects the role is associated to.

#### 2.2.2 <u>Authentication</u>

#### 2.2.2.1 Description

In FIPS approved mode of operation, TPM uses a mechanism for authorization that consists in:

- 1. Opening an authorization session that may be of the following types:
  - a. HMAC
  - b. Policy
- 2. Executing the expected policy commands sequence in case of policy authorization session (defined policy must follow minimal recommendations listed in §1.7.2.3).
- 3. Do the comparison between reference value and computed value. If both match, command execution is authorized.

More details on HMAC and policy sessions can be found in §19 of [TPM2.0 Part1 r1.16].

#### 2.2.2.2 Authorization strength

As minimum value of authorization or policy values might be 160-bit random values (based on unbiased distribution of '0' and '1'), the probability for an attacker to guess the authorization data is:

$$\frac{1}{2^{160}} = 6.84 * 10^{-49}$$

This value is then higher than the minimum of 1\*10<sup>-6</sup> required by [FIPS140-2].



The number of attempts per minute that an attacker can make is limited by the DAM (Dictionary Attack Mechanism). DAM consists in counting the number of failed authentication. When this counter reaches a pre-defined threshold, a lockout period is started. During this period, no authorized command execution is allowed and a specific error is returned in TPM response until period expires. Next table indicates the threshold values and the lockout durations:

#### Table 19: DAM lockout durations

Failed authentication counter	>31
Lockout period (in seconds)	7200

This table indicates that an attacker can do a maximum (during the first minute) of 32 trials per minute before DAM being active. As a result the probability per minute that a random attempt will lead to a successful authorization matches FIPS requirements. Value is equal to:

$$32 * \frac{1}{2^{160}} = 2.19 * 10^{-47}$$

This value is then higher than the minimum of 1\*10<sup>-5</sup> required by [FIPS140-2].

NB: commands handling (reception, processing and response sending) is negligible compared to the lockout periods and not taken into account in the above computation.

NB2: DAM parameters might be changed by using TPM2\_DictionnaryAttackParameters command. However to operate in a FIPS approved mode, they shall not be changed in order not to decrease the authorization strength computed above.

#### 2.2.2.3 Authorization protection

By following recommendations to operate in FIPS mode of operation, authorization data associated to objects, NV indexes or hierarchies are never output from TPM in plaintext form and thus are protected from unauthorized disclosure.

Authorization can be changed via the following services:

- TPM2\_ObjectChangeAuth
- TPM2\_HierarchyChangeAuth
- TPM2\_NV\_ChangeAuth

As indicated in Table 25, roles that imply authentication are associated with these services meaning that authentication are protected against unauthorized modification and substitution.

TPM authorization mechanism (HMAC or policy digest comparison) does not provide any information about authentication data or policy sequence. Authentication indicates pass (command executed) or fail (command not executed) and does not provide feedback that could weaken the strength of authentication.





# 3 ACCESS CONTROL POLICY

### 3.1 <u>TPM1.2</u>

This chapter gives details about the services, keys and CSPs that the TPM manages in TPM1.2 mode.

#### 3.1.1 List of Keys and CSPs

#### Table 20: Keys and CSPs list

Keys/CSPs		Description	Zeroization
Index	Name		
1	Endorsement key (EK) – private part	2048-bits permanent RSA key unique per TPM stored in the form of two prime numbers.	
		EK primes are generated externally by a HSM and inserted during TPM production phase.	No zeroization
		EK is used to:	(NIST waiver)
		<ul> <li>Decrypt encOwnerAuth and encSrkAuth in TPM_TakeOwnership command</li> </ul>	
		Decrypt blob in TPM_ActivateIdentity	
2	Storage root key (SRK) – private part	2048-bits non-volatile RSA key. Root key of the key storage hierarchy.	
	& authorization value	Key is generated and stored on TPM on TPM_TakeOwnership command according to the input parameters.	
		SRK is used to:	
		<ul> <li>Wrap and unwrap keys stored in the protected storage hierarchy</li> </ul>	TPM_OwnerClear TPM_ForceClear
		Authorization data (non-volatile data) are 160-bits secret data used for SRK authorization. It is passed encrypted (RSA OAEP SHA1 algorithm with key = public part of EK) to TPM_TakeOwnership command. It is used as key for TPM KDF SP800-135 in session shared secret (CSP #8) generation for TPM_MakeIdentity and might be used for commands with U role in Table 25: Command support table that uses SRK as parent key.	
3	User RSA keys – private part & authorization value	2048-bits RSA keys generated with TPM_CreateWrapKey, TPM_MakeIdentity and TPM_CMK_CreateKey commands (output encrypted from TPM with parent key indicated in the command). Keys loaded on the TPM via TPM_ActivateIdentity, TPM_LoadKey or TPM_LoadKey2.	TPM_OwnerClear TPM ForceClear
		Depending on key attributes (keyUsage field in TPM_KEY structure), key can be used as:	TPM_FlushSpecific TPM_EvictKey
		<ul> <li>Signing key (TPM_KEY_SIGNING)</li> </ul>	TPM_Init (for
		<ul> <li>Storage key (TPM_KEY_STORAGE)</li> </ul>	volatile keys only)
		<ul> <li>Identity key (TPM_KEY_IDENTITY)</li> </ul>	
		<ul> <li>Binding key (TPM_KEY_BIND)</li> </ul>	
		<ul> <li>Signing and binding key (TPM_KEY_LEGACY)</li> </ul>	
		<ul> <li>Migration key (TPM_KEY_MIGRATE)</li> </ul>	



Keys/CSPs		Description	Zeroization	
Index	Name			
		Key might be volatile or non-volatile (keyFlags parameter in TPM_KEY structure).		
	Authorization data (non-volatile data) are 160-bits secret data used for user RSA key authorization. It is passed encrypted (RSA OAEP SHA1 algorithm with key = public part of parent key) to key creation commands (TPM_CreateWrapKey, TPM_MakeIdentity and TPM_CMK_CreateKey). It is used as key for TPM KDF SP800- 135 in session shared secret (CSP #8) generation for commands with U role in Table 25: Command support table that might use user RSA key as parent key.			
4	Field upgrade verification key	2048-bits permanent RSA key unique per TPM product line. Only public part of the key is stored in the TPM (modulus, exponent).	No (public key only)	
5	contextKey / delegateKey	128-bits non-volatile AES key used to perform context saves/restores (TPM_SaveContext, TPM_LoadContext) and delegation blobs encryption/decryption (TPM_Delegate_CreateKeyDelegation, TPM_Delegate_CreateOwnerDelegation, TPM_Delegate_LoadOwnerDelegation).	TPM_OwnerClear TPM_ForceClear	
		Key is generated by HDRBG on TPM_TakeOwnership command.		
6	HDRBG input seed	48-bytes value output from a NDRNG.	Transient value	
8	Session shared secret	160-bit volatile shared secret generated on TPM_OSAP or TPM_DSAP commands execution by derivation (TPM KDF SP800-135) using entity authorization data as key. Session shared secret is used as:		
		<ul> <li>AES CTR key (first 128-bits) in ADIP protocol to encrypt/decrypt authorization data (list of commands is indicated in Table 22: Encrypted methods for secret and private keys input).</li> </ul>	TPM_FlushSpecific TPM_OwnerClear TPM_ForceClear	
		<ul> <li>HMAC SHA-1 key in HMAC computation in authorization protocols (concerned commands are indicated with CO or U role in Table 25: Command support table).</li> </ul>		
9	NV index – authorization value	160-bits (non-volatile data) used as secret authorization data for a specific NV index. Value is passed encrypted (AES CTR 128 with key = OSAP shared secret) to the TPM_NV_DefineSpace command.	TPM_OwnerClear TPM_ForceClear	
		It is used as key for TPM KDF SP800-135 in session shared secret (CSP #8) generation for TPM_NV_WriteValueAuth and TPM_NV_ReadValueAuth commands.		
10	HDRBG state	222-bytes (volatile data) representing the HDRBG internal state (V and C secret values). HDRBG is seeded after each reset with NDRNG output. Internal state is updated after each HDRBG generate command execution or reseed.	TPM_OwnerClear TPM_ForceClear TPM_SetMode TPM_Init	



Keys/CSPs		Description	Zeroization	
Index	Name			
		HDRBG is used in random number generation for cryptographic material.		
11	tpmProof	<ul> <li>160-bits secret random number (non-volatile data) generated by HDRBG on TPM_TakeOwnership command execution. It is used as:</li> <li>HMAC SHA-1 key in integrity computation of blobs generated or read in the following commands: TPM_CertifyKey2, TPM_Delegate_CreateKeyDelegation, TPM_Delegate_CreateOwnerDelegation, TPM_Delegate_UpdateVerification, TPM_Delegate_UpdateVerification, TPM_CreateMigrationBlob, TPM_AuthorizeMigrationKey, TPM_CMKApproveMA, TPM_CMK_CreateKey, TPM_CMK_CreateTicket, TPM_CMK_CreateBlob, TPM_CMK_ConvertMigration, TPM_SaveContext, TPM_LoadContext, TPM_Seal</li> </ul>	TPM_OwnerClear TPM_ForceClear	
12	Owner – authorization value	160-bits secret authorization data (non-volatile data) for owner authorization. It is passed encrypted (RSA OAEP SHA1 algorithm with key = public part of EK) to TPM_TakeOwnership command. It can be changed on TPM_ChangeAuthOwner command processing. It is used as key for TPM KDF SP800-135 in session shared secret (CSP #8) generation for all commands listed in Table 25: Command support table and requesting CO role to be authorized.	TPM_OwnerClear TPM_ForceClear	
13	Monotonic counters – authorization value	160-bits secret authorization data (non-volatile data) for a specific monotonic counter (up to 4 monotonic counters can be created). Value is passed encrypted (AES CTR 128 with key = OSAP shared secret) to the TPM_CreateCounter command. It is used as key for TPM KDF SP800-135 in session shared secret (CSP #8) generation for TPM_IncrementCounter and TPM_ReleaseCounter commands.	TPM_ReleaseCount er TPM_ReleaseCount erOwner TPM_OwnerClear TPM_ForceClear	
14	Pre-computed RSA keys – private part	2048-bits RSA keys (exponent = 65537) pre-computed during TPM background processing (between commands handling) and forming a pool of keys used to speed up key creation commands. Keys are non-volatile data.	TPM_OwnerClear TPM_ForceClear TPM_SetMode	
15	Operator – authorization value	160-bits secret authorization data (non-volatile data) entered in plaintext on TPM_SetOperatorAuth. It is used as key for TPM KDF SP800-135 to be able to deactivate the TPM until the next boot of the platform via TPM_SetTempDeactivated command.	TPM_OwnerClear TPM_ForceClear	



#### 3.1.2 <u>Services</u>

Next table lists all services supported by the TPM in FIPS approved mode and indicates for each service, the role that can use this service and the keys/CSPs that can be accessed.

Table 21:	Command	support table
-----------	---------	---------------

Services		Role	Keys and CSP access (R = read, W = write, O = output, Z = zeroize)	Authorized limited approved mode
Admi	n Start up and State			
1	TPM_Init	NA	W: 1, 11 (first power-up only) Z: 3, 10	Х
2	TPM_Startup	NA	-	Х
3	TPM_SaveState	NA	-	Х
Admi	n Testing			
4	TPM_SelfTestFull	NA	-	Х
5	TPM_ContinueSelfTest	NA	-	Х
6	TPM_GetTestResult	NA	-	Х
Admi	n Opt-in			
7	TPM_SetOwnerInstall	PP	-	Х
8	TPM_OwnerSetDisable	со	R: 6, 8, 10 W: 6, 10	
9	TPM_PhysicalEnable	PP	-	Х
10	TPM_PhysicalDisable	PP	-	Х
11	TPM_PhysicalSetDeactivated	PP	-	Х
12	TPM_SetTempDeactivated	U, PP	R: 6, 10, 15 W: 6, 10	
13	TPM_SetOperatorAuth	PP	W: 15	
Admi	n Ownership			
14	TPM_TakeOwnership	СО	R: 1, 6, 8, 10, 12, 14 W: 2, 5, 6, 10, 11, 12	
15	TPM_OwnerClear	СО	R: 8, 10, 12 Z: 2, 3, 5, 8, 9, 10, 11, 12, 13, 14, 15	
16	TPM_ForceClear	PP	Z: 2, 3, 5, 8, 9, 10, 11, 12, 13, 14, 15	Х
17	TPM_DisableOwnerClear	СО	R: 8, 10, 12	
18	TPM_DisableForceClear	NA	•	Х
19	TSC_PhysicalPresence	NA	-	Х
20	TSC_ResetEstablishmentBit	NA	-	Х
Capa	bility			
21	TPM_GetCapability	NA	O: 4 (SHA-256 of public key)	Х



Servi	ces	Role	Keys and CSP access (R = read, W = write, O = output, Z = zeroize)	Authorized limited approved mode
22	TPM_SetCapability	со	R: 6, 8, 10, 12 W: 6, 10	
23	TPM_GetCapabilityOwner	CO	R: 6, 8, 10, 12	
Adm	inistrative Functions & Manage	ment		
29	TPM_ResetLockValue	СО	R: 3, 6, 8, 10, 12 W: 6, 10	
Stora	age		·	
30	TPM_Seal	U	R: 3, 6, 8, 10, 11 W: 6, 10	
31	TPM_Unseal	U	R: 3, 6, 8, 10, 11 W: 6, 10	
32	TPM_UnBind	U	R: 3, 6, 8, 10 W: 6, 10	
33	TPM_CreateWrapKey	U	R: 3, 6, 8, 10, 14 W: 6, 10 O: 3 (private part is encrypted)	
34	TPM_LoadKey2	U	R: 6, 8, 10, 11 W: 3, 6, 10	
35	TPM_GetPubKey	U	R: 3, 6, 8, 10 W: 6, 10	
Migra	ation			
37	TPM_CreateMigrationBlob	U	R: 3, 6, 8, 10, 11 W: 6, 10	
38	TPM_ConvertMigrationBlob	U	R: 3, 6, 8, 10 W: 6, 10	
39	TPM_AuthorizeMigrationKey	СО	R: 3, 6, 8, 10, 11, 12 W: 6, 10	
40	TPM_MigrateKey	U	R: 3, 6, 8, 10 W: 6, 10	
41	TPM_CMK_SetRestrictions	СО	R: 3, 6, 8, 10, 12 W: 6, 10	
42	TPM_CMK_ApproveMA	СО	R: 6, 8, 10, 11, 12 W: 6, 10	
43	TPM_CMK_CreateKey	U	R: 2, 3, 6, 8, 10, 11, 14 W: 3, 6, 10 O: 3 (private part is encrypted)	
44	TPM_CMK_CreateTicket	СО	R: 2, 3, 6, 8, 10, 12 W: 6, 10	
45	TPM_CMK_CreateBlob	U	R: 3, 6, 8, 10, 11 W: 6, 10	



Servi	Services		Keys and CSP access (R = read, W = write, O = output, Z = zeroize)	Authorized limited approved mode
46	TPM_CMK_ConvertMigration	U	R: 3, 6, 8, 10, 12 W: 6, 10	
Cryp	tographic Functions			•
52	TPM_SHA1Start	NA	-	Х
53	TPM_SHA1Update	NA	-	Х
54	TPM_SHA1Complete	NA	-	Х
55	TPM_SHA1CompleteExtend	NA	-	Х
56	TPM_Sign	U	R: 3, 6, 8, 10 W: 6, 10	
57	TPM_GetRandom	NA	R: 6, 10 W: 6, 10	
58	TPM_StirRandom	NA	R: 6, 10 W: 6, 10	
Endo	orsement Key Handling			
64	TPM_ReadPubek	NA	-	Х
65	TPM_OwnerReadInternalPub	СО	R: 1, 2, 6, 8, 10, 12 W: 6, 10	
Ident	tity Creation and Activation			•
66	TPM_MakeIdentity	СО	R: 2, 6, 8, 10, 11, 12, 14 W: 6, 10 O: 3 (identity key, private part is encrypted)	
67	TPM_ActivateIdentity	СО	R: 1, 6, 8, 10, 12 W: 6, 10	
Integ	rity Collection and reporting			
68	TPM_Extend	NA	-	Х
69	TPM_PCRRead	NA	-	Х
71	TPM_PCR_Reset	NA	-	Х
Char	nging Auth Data			
73	TPM_ChangeAuth	U	R: 6, 8, 10 W: 3, 6, 9, 10	
74	TPM_ChangeAuthOwner	СО	R: 6, 8, 10, 12 W: 2, 6, 10, 12	
Auth	orization sessions			
75	TPM_OIAP	NA	R: 6, 10 W: 6, 8, 10	
76	TPM_OSAP	NA	R: 2, 3, 6, 9, 10, 12, 13 W: 6, 8, 10	



Services		Role	Keys and CSP access (R = read, W = write, O = output, Z = zeroize)	Authorized limited approved mode
77	TPM_DSAP	NA	R: 3, 6, 10, 11 W: 6, 8, 10	
78	TPM_SetOwnerPointer	NA	-	Х
Deleg	pation		•	
79	TPM_Delegate_Manage	со	R: 6, 8, 10, 12 W: 6, 8, 10	
80	TPM_Delegate_CreateKeyDel egation	U	R: 3, 5, 6, 8, 10, 11, 12 W: 6, 10	
81	TPM_Delegate_CreateOwner Delegation	СО	R: 5, 6, 8, 10, 11, 12 W: 6, 10	
82	TPM_Delegate_LoadOwnerDe legation	СО	R: 5, 6, 8, 10, 11, 12 W: 6, 10	
83	TPM_Delegate_ReadTable	NA	-	Х
84	TPM_Delegate_UpdateVerifica tion	СО	R: 6, 8, 10, 11, 12 W: 6, 10	
85	TPM_Delegate_VerifyDelegati on	NA	R: 5, 6, 11	
Non-	Volatile Storage			
86	TPM_NV_DefineSpace	СО	R: 6, 8, 10, 12 W: 6, 9, 10 Z: 9 (if index previously defined and size = 0)	
87	TPM_NV_WriteValue	со	R: 6, 8, 10, 12 W: 6, 10	
88	TPM_NV_WriteValueAuth	U	R: 6, 8, 9, 10 W: 6, 10	
89	TPM_NV_ReadValue	СО	R: 6, 8, 10, 12 W: 6, 10	
90	TPM_NV_ReadValueAuth	U	R: 6, 8, 9, 10 W: 6, 10	
Sessi	ion Management			
91	TPM_KeyControlOwner	со	R: 6, 8, 10, 12 W: 3, 10	
92	TPM_SaveContext	NA	R: 3, 5, 9, 11 Z: 8	
93	TPM_LoadContext	NA	R: 3, 5, 9, 11	
Evicti	ion			
94	TPM_FlushSpecific	NA	Z: 3, 8	Х
Timin	ng Ticks			



Servi	ces	Role	Keys and CSP access (R = read, W = write, O = output, Z = zeroize)	Authorized limited approved mode
95	TPM_GetTicks	NA	-	Х
Trans	sport Sessions			
97	TPM_EstablishTransport	U	R: 3, 6, 8, 10 W: 6, 10	
98	TPM_ExecuteTransport	U	R: 6, 8, 10 W: 6, 10	
Mond	otonic Counter		·	
100	TPM_CreateCounter	СО	R: 6, 8, 10, 12 W: 6, 10, 13	
101	TPM_IncrementCounter	U	R: 6, 8, 10, 13 W: 6, 10	
102	TPM_ReadCounter	NA	-	Х
103	TPM_ReleaseCounter	U	R: 6, 8, 10, 13 W: 6, 10 Z: 8, 13	
104	TPM_ReleaseCounterOwner	СО	R: 6, 8, 10, 12 W: 6, 10 Z: 8, 13	
Signa	al Commands			
124	TPM_HASH_START	NA	-	Х
125	TPM_HASH_DATA	NA	-	Х
126	TPM_HASH_END	NA	-	Х
Prop	rietary commands			
127	TPM_FieldUpgradeStart	CO, PP	R: 4, 6, 8, 10, 12 W: 6, 10	
128	TPM_FieldUpgradeData	NA	-	
129	TPM_SHA256Start	NA	-	Х
130	TPM_SHA256Update	NA	-	Х
131	TPM_SHA256Complete	NA	-	Х
133	TPM_SetMode	со	R: 6, 8, 10, 12 W: 6, 10 Z: 3, 14	
134	TPM_SetCommandSet	PP	-	Х
Depr	ecated commands			
134	TPM_EvictKey	NA	Z: 3	Х
135	TPM_Terminate_Handle	NA	-	Х
136	TPM_DirWriteAuth	со	R: 6, 8, 10, 11, 12 W: 6, 9, 10	



Servi	Services		Keys and CSP access (R = read, W = write, O = output, Z = zeroize)	Authorized limited approved mode	
137	TPM_DirRead	NA	R: 9	Х	
138	TPM_ChangeAuthAsymStart	U	R: 3, 6, 8, 10 W: 6, 10		
139	TPM_ChangeAuthAsymFinish	U	R: 6, 8, 10 W: 3, 6, 10		
140	TPM_Reset	NA	Z: 8	Х	
141	TPM_OwnerReadPubek	СО	R: 1, 6, 8, 10, 12 W: 6, 10		
142	TPM_DisablePubekRead	со	R: 6, 8, 10, 12 W: 6, 10		
143	TPM_LoadKey	U	R: 3, 6, 8, 10, 11 W: 6, 10		
Non I	Non FIPS service				
144	Field upgrade de-obfuscation <sup>1</sup>	NA	-		





<sup>&</sup>lt;sup>1</sup> This service is not callable from TPM interface but is only used internally by TPM\_FieldUpgradeData command. It consists of de-obfuscating data received by the TPM\_FieldUpgradeData command with a non-FIPS approved algorithm.

#### 3.1.3 <u>Authorization</u>

Some of the services listed above manipulate CSPs without requiring the operator to assume an authorized role:

• Services using DRNG (read, state update without manipulation):

TPM\_GetRandom, TPM\_StirRandom

Services used for authentication mechanism:

TPM\_OIAP, TPM\_OSAP,

TPM\_DSAP,

Services using only public part of objects:

TPM2\_ GetCapability: SHA-256 of public key output.

Specific services that do not affect security of the module:

 $\label{eq:temp} \mathsf{TPM\_Delegate\_VerifyDelegation:} use of \ \mathsf{CSPs} \ \mathsf{to} \ \mathsf{check} \ \mathsf{blob} \ \mathsf{integrity}.$ 

TPM\_SaveContext: use of CSPs to protect blob stored outside of TPM.

TPM\_LoadContext: use of CSPs to check blob integrity.

TPM\_FlushSpecific: flush of data (key, authorization or transport session) stored inside the TPM.

TPM\_FieldUpgradeData: this command can only be executed if TPM\_FieldUpgradeStart previously executed (authorization requested).

TPM\_EvictKey: flush of data (key, authorization or transport session) stored inside the TPM.

# 3.1.4 Key management

#### 3.1.4.1 Key entry and output

Next table indicates the approved method used to encrypt all secret and private keys (indicated by S for secret value and P for private key in type column), entered into or output from the cryptographic module.

Service	Parameter name	Туре	Input or output	Encryption algorithm
TPM_LoadKey	inKey (private part)	Р	Input	RSA-OAEP SHA1
TPM_LoadKey2	inKey (private part)	Р	Input	RSA-OAEP SHA1
TPM_TakeOwnership	encOwnerAuth	S	Input	RSA-OAEP SHA1
	encSrkAuth	S	Input	RSA-OAEP SHA1
TPM_Seal	encAuth	S	Input	AES CTR 128
TPM_CreateWrapKey	dataUsageAuth	S	Input	AES CTR 128
	dataMigrationAuth	S	Input	AES CTR 128
	wrappedKey	Р	Output	RSA-OAEP SHA1
TPM_CMK_CreateKey	dataUsageAuth	S	Input	AES CTR 128
	wrappedKey (private part)	Р	Output	RSA-OAEP SHA1
TPM_EstablishTransport	secret	S	Input	RSA-OAEP SHA1
TPM_MakeIdentity	identityAuth	S	Input	AES CTR 128
TPM_Delegate_CreateKeyDelegation	delAuth	S	Input	AES CTR 128



TPM_Delegate_CreateOwnerDelegation	delAuth	S	Input	AES CTR 128
TPM_NV_DefineSpace	encAuth	S	Input	AES CTR 128
TPM_CreateCounter	encAuth	S	Input	AES CTR 128
TPM_SaveContext	contextBlob	Р	Output	AES CTR 128
TPM_LoadContext	contextBlob	Р	Input	AES CTR 128
TPM_CreateMigrationBlob	outData	Р	Output	RSA-OAEP SHA1
TPM_ConvertMigrationBlob	inData	Р	Input	RSA-OAEP SHA1
TPM_MigrateKey	inData	Р	Input	RSA-OAEP SHA1
	outData	Р	Output	RSA-OAEP SHA1
TPM_CMK_ConvertMigration	outData	Р	Output	RSA-OAEP SHA1
TPM_ChangeAuth	encData	S	Input	AES CTR 128

#### 3.1.4.2 Key transport

As indicated in the above table, the TPM supports two different algorithms for key transport. Relative security strength of each cryptographic algorithm supported by the module is indicated in the table below:

#### **Table 23: Cryptographic Functions**

Algorithm	Comparable number of bits of security		
RSA-2048	112		
AES-128 <sup>1</sup>	128		

RSA-2048 and AES-128 are used to transport RSA-2048 keys (security strength of the transport method is then greater or equal than the security strength of the keys transported).

AES-128 in CTR mode is also used in ADIP protocol to encrypt 160-bits authorization data.

RSA is used with OAEP SHA-1 padding scheme method to encrypt (wrap) and decrypt (unwrap) secrets and private keys, as indicated in Table 22: Encrypted methods for secret and private keys input, with a parent key already loaded into the TPM.

AES is used in CTR mode to encrypt/decrypt with shared secret from OSAP session as key for all commands listed in Table 22: Encrypted methods for secret and private keys input except for TPM\_SaveContext and TPM\_LoadContext that uses contextKey.





<sup>&</sup>lt;sup>1</sup> AES is used in conjunction with HMAC-SHA-1 approved authentication method (scheme is compliant with **[SP800-38F]**)

# 3.2 <u>TPM2.0</u>

This chapter gives details about the services, keys and CSPs that the TPM manages in TPM2.0 mode.

# 3.2.1 List of Keys and CSPs

#### Table 24: Keys and CSPs list

Keys/CSPs		Description	Zeroized				
Index	Name						
Hierarchies							
1	nullSeed	32 bytes primary seed values resp. for NULL, platform, endorsement and storage hierarchies.	TPM reset				
2	ppSeed	NullSeed is a random value generated by HDRBG at each TPM power-up.	TPM2_Chang ePPS				
3	epSeed	PpSeed / epSeed / spSeed are random values generated by HDRBG at first TPM power-up.	TPM2_Chang				
		They are used as keys for:	eEPS				
4	spSeed	• KDFa to derive seedValue during object creation (cf. [TPM2.0 Part1 r1.16] §27.6.4)					
		<ul> <li>KDFa to generate a symmetric encryption key used in TPM2B_PRIVATE structure en/decryption.</li> </ul>					
		KDFa to generate HMAC key used in TPM2B_PRIVATE integrity protection generation or verification	TPM2_Clear				
		They are used as seeds for:					
		<ul> <li>DRBG to generate random as input to prime numbers (RSA) and private key generation (ECC)</li> </ul>					
5	nullProof	32 bytes secret values resp. for NULL, platform, endorsement and storage hierarchies.	TPM reset				
6	phProof	NullProof is a random value generated by HDRBG at each TPM power-up.	TPM2_Chang ePPS				
7	ehProof	PhProof / ehProof / shProof are random values generated by HDRBG at first TPM power-up.	TPM2_Clear				
		They are used as keys for:	_				
8 shProof	shProof	<ul> <li>KDFa to generate context encryption key and IV (cf. [TPM2.0 Part1 r1.16] §30.3.1)</li> </ul>					
		<ul> <li>HMAC to compute context blob integrity (cf. [TPM2.0 Part1 r1.16] §30.3.2)</li> </ul>					
		HMAC to compute/verify tickets					
		They are used as part of key for:	TPM2_Clear				
		KDFa to generate CSP 30					
		shProof is used also as key for:					
		<ul> <li>KDFa to generate obfuscation value used in attestation commands (cf. [TPM2.0 Part1 r1.16] §36.7)</li> </ul>					
9	platformAuth	32 bytes authorization data (authValue) used in authorization	TPM2_Startup				
10	endorsementA uth	session based resp. on platform, endorsement, and storage or lockout hierarchy authorization.	TPM2_Clear / TPM2_Chang				
		PlatformAuth is set to 0 at each TPM2_Startup (CLEAR).	eEPS				



11	ownerAuth	EndorsementAuth / ownerAuth / lockoutAuth are set to 0 at first TPM power-up.	TPM2_Clear
12	lockoutAuth	Primary auth values can be changed with command TPM2_HierarchyChangeAuth.	
		They are used as keys for:	
		HMAC authorization in case of unsalted and unbound session	
		<ul> <li>KDFa to generate session key used in HMAC authorization in case of bound session</li> </ul>	
		They are used as part of keys for:	TPM2_Clear
		HMAC authorization in case of salted or bound session     (key is concatenation of sessionKey and authValue)	
		<ul> <li>KDFa to generate session key used in HMAC authorization in case of salted and bound session (key is concatenation of authValue and salt)</li> </ul>	
		They are used as reference values for comparison in case of password authorization session.	
13	platformPolicy	32 bytes authorization data (authPolicy) used in authorization session based resp. on platform, endorsement, storage or lockout hierarchy policy.	TPM2_Chang ePPS
14	endorsementP olicy	platformPolicy is set to 0 at each TPM2_Startup (CLEAR).	TPM2_Clear / TPM2_Chang
	Olicy	endorsementPolicy / ownerPolicy / lockoutPolicy are set to 0	eEPS
15	ownerPolicy	at first TPM power-up.	TPM2_Clear
		Primary policies can be changed with command TPM2_SetPrimaryPolicy.	TPIVI2_Clear
16	lockoutPolicy	They are used as reference values for a comparison in case of policy session.	TPM2_Clear
		Objects	
17	authValue	0 to 32 bytes authorization data defined during object creation (TPM2_Create/TPM2_CreatePrimary) used to authorize commands based on this object.	TPM2_Clear (owner & endorsement)
		Value can be changed with command TPM2_ObjectChangeAuth.	TPM2_Chang ePPS
		It is used as:	(platform)
		HMAC and/or KDFa keys or part of keys in authorization session based on HMAC or password (usage is the same than for CSPs 9/10/11/12)	TPM2_Chang eEPS (endorsement)
18	authPolicy	0 to 32 bytes authorization data defined during object creation (TPM2_Create/TPM2_CreatePrimary) used to authorize commands based on this object.	TPM2_Clear (owner & endorsement)
		It is used as reference value for a comparison in case of policy session	TPM2_Chang ePPS (platform)
			TPM2_Chang eEPS
			(endorsement)



19	seed	<ul> <li>32 random bytes generated by HDRBG if object parent is not a hierarchy (if hierarchy, primary seed is used, cf. CSPs 1/2/3/4).</li> <li>It is used as key for:</li> <li>KDFa to generate seedValue and sensitive during object creation (cf. [TPM2.0 Part1 r1.16] §27.6.4)</li> </ul>	Transient value only available during object creation
20	seedValue	<ul> <li>32 bytes generated from seed (CSP 19) or one of the primary seeds (CSP 1/2/3/4) through use of KDFa. Set to 0 for asymmetric keys that are not used as storage key.</li> <li>It is used (when not set to 0) as:</li> <li>Data in SHA computation to generate object's unique value (HMAC and symmetric key creation)</li> <li>Key in KDFa to generate a symmetric encryption key used in TPM2B_PRIVATE structure en/decryption.</li> <li>Key in KDFa to generate HMAC key used in TPM2B_PRIVATE integrity protection generation or verification</li> </ul>	TPM2_Clear (owner & endorsement) TPM2_Chang ePPS (platform) TPM2_Chang eEPS (endorsement)
21	symKey	<ul> <li>16 bytes generated from derivation of seedValue through KDFa usage.</li> <li>It is used as key for:</li> <li>Symmetric en/decryption of TPM2B_PRIVATE structure</li> </ul>	Transient value only available during command processing
22	hmacKey	<ul> <li>32 bytes generated from derivation of seedValue through KDFa usage.</li> <li>It is used as key for:</li> <li>HMAC used in TPM2B_PRIVATE integrity protection generation or verification</li> </ul>	Transient value only available during command processing
23	sensitive	<ul> <li>Object sensitive part that might be passed as encrypted parameter to TPM2_Create command or generated with KDFa from seed or primary seed (if sensitiveDataOrigin attribute is set) in case object is a symmetric key or a HMAC key. For RSA or ECC key, sensitive corresponds to the private key.</li> <li>Depending on object's nature, sensitive is used as key for: <ul> <li>en/decryption (RSA, AES, TDES)</li> <li>signature generation (RSA, ECDSA, HMAC)</li> <li>secret value exchange (ECDH)</li> </ul> </li> <li>Available key lengths correspond to the ones listed in Table 8: Approved algorithms (Key nature and length are selected by user thanks to the interface of the keys creation commands).</li> </ul>	TPM2_Clear (owner & endorsement) TPM2_Chang ePPS (platform) TPM2_Chang eEPS (endorsement)
		NV Indexes	
24	authValue	0 to 32 bytes authorization data defined during NV index creation (TPM2_DefineSpace) used to authorize commands based on this object. Value can be changed with command	TPM2_NV_Un defineSpace / TPM2_NV_Un
		TPM2_NV_ChangeAuth. It is used as:	defineSpaceS pecial



1			<b>1</b>				
		<ul> <li>HMAC and/or KDFa keys or part of keys in authorization session based on HMAC or password.</li> </ul>					
		<ul> <li>Secret value extended into policyDigest on TPM2_PolicySecret command</li> </ul>					
25	authPolicy	0 to 32 bytes authorization data defined during object creation (TPM2_DefineSpace) used to authorize commands based on this object.	TPM2_NV_Un defineSpace				
		It is used as reference value for a comparison in case of policy session	TPM2_NV_Un defineSpaceS pecial				
		Sessions					
26	salt	Value passed encrypted (with a loaded decrypt key) to	Transient				
		TPM2_StartAuthSession.	value only available				
			during TPM2_StartAu				
		<ul> <li>Part of KDFa key to generate the sessionKey (cf. [TPM2.0 Part1 r1.16] §19.6)</li> </ul>	thSession processing				
27	sessionKey	Key generated by KDFa (cf. [TPM2.0 Part1 r1.16] §19.6) and whose value depends on salt and bind parameters of TPM2_StartAuthSession command (size depends on symmetric algorithm used).					
		It is used as:	TPM2_FlushC				
		<ul> <li>HMAC key used to generate and verify command authorization</li> </ul>	ontext				
		<ul> <li>Part of KDFa key used to generate encryption key and IV of encryption-based session</li> </ul>					
	encryption key and IV of	Symmetric key and IV generated by KDFa (cf. [TPM2.0 Part1 r1.16] §21.3) from sessionKey and object's authValue.					
	encryption- based session	It is used as key and IV for:	TPM2_FlushC				
		<ul> <li>Symmetric en/decryption of first parameter of command/response if parameter structure is of type TPM2B_</li> </ul>	ontext				
		Context					
29	contextKey	16 bytes randomly generated by HDRBG at each TPM reset.					
		It is used as:	TPM reset				
		<ul> <li>1<sup>st</sup> part of key used in KDFa to generate a symmetric encryption key and IV used in context blob en/decryption.</li> </ul>					
30	symKey, IV	2*16 bytes derived from the concatenation of contextKey and one of the proof (CSP 5, 6, 7, 8). It is used as key and IV for:	Transient value only				
		Symmetric en/decryption of context blob	available during TPM2_Contex tSave /				
			TPM2_Contex tLoad processing				
		Duplication	Proceeding				
	Duplication						





31	inner symKey	Symmetric key passed as input to duplication commands or generated by HDRBG (size depends on symmetric algorithm used).				
		It is used as:				
		Symmetric en/decryption key to protect TPM2B_PRIVATE     output structure				
32	seed	32 bytes value randomly generated by HDRBG if new parent is a RSA key or via KDFe if new parent is an ECC key.				
		It is used as key for :	Transient			
		<ul> <li>KDFa to generate a symmetric en/decryption key for outer protection</li> </ul>	value only available during			
		<ul> <li>KDFa to generate a HMAC key for outer integrity protection</li> </ul>	command processing			
33	outer symKey	Symmetric key generated via KDFa from seed. It is used as key for:				
		<ul> <li>Symmetric en/decryption key for outer protection of TPM2B_PRIVATE output structure</li> </ul>				
34	outer hmacKey	HMAC key generated via KDFa from seed. It is used as key for:				
		<ul> <li>HMAC integrity key for outer protection of TPM2B_PRIVATE output structure</li> </ul>				
Credential						
35	seed	32 bytes value randomly generated by HDRBG if new parent is a RSA key or via KDFe if new parent is an ECC key.				
		It is used as key for :				
		<ul> <li>KDFa to generate a symmetric en/decryption key for outer protection</li> </ul>	Tronsiont			
		<ul> <li>KDFa to generate a HMAC key for outer integrity protection</li> </ul>	Transient value only available			
36	symKey	Symmetric key generated via KDFa from seed. It is used as key for:	during command processing			
		<ul> <li>Symmetric en/decryption key for outer protection of credentialBlob</li> </ul>	processing			
37	hmacKey	HMAC key generated via KDFa from seed. It is used as key for:				
		HMAC integrity key for outer protection of credentialBlob				
		DRBG				
38	DRBG state	Internal state (V and C secret values) of the HDRBG (based on SHA256) stored in RAM.	TPM2_Clear			
ECC						
39	commitNonce	32 bytes value randomly generated by HDRBG at each TPM2_Startup (CLEAR).	Transient value only			
		It is used as key for :	available during			
		<ul> <li>KDFa to generate an ECC ephemeral private key used in TPM2_EC_Ephemeral command / TPM2_ZGen_2Phase</li> </ul>	command processing			



48	DRBG input seed	48-bytes value output from a NDRNG.	Transient value			
40	DRBG input seed					
47	Transient DRBG state	Internal state (V and C secret values) of a HDRBG instance (based on SHA256) stored in RAM. HDRBG is instantiated from primary seeds and used only in TPM2_CreatePrimary to generate prime numbers for primary RSA keys.	Transient DRBG state cleared at the end of random numbers generation			
Transient DRBG						
44	Field upgrade verification key	2048 bits permanent RSA key unique per TPM product line. Only public part of the key is stored in the TPM (modulus, exponent).	No (public key)			
Field upgrade keys						
		Generated by FIPS140-2 compliant HSM.	0210			
43	Endorsement key - ECC private key	ECC 256 bits private key used to construct EK if parameters in TPM2_CreatePrimary command match the default EK ECC template.	TPM2_Chang eEPS			
		Generated by FIPS140-2 compliant HSM.	0210			
42	Endorsement key - RSA primes	2 primes of 1024 bits used to construct EK if parameters in TPM2_CreatePrimary command match the default EK RSA template.	TPM2_Chang eEPS			
		Static keys				
		<ul> <li>TPM2_ECDH_KeyGen command (ECDH scheme) to generate zPoint (output point)</li> </ul>				
41	ephemeral key	ECC private key (size depends on curve selected) generated with HDRBG. It is used as ephemeral private key in:				
		TPM2_ZGen_2Phase (ECDH scheme) to generate outZ2     (output point)				
		<ul> <li>TPM2_Ephemeral command (scalar multiplication) to generate the associated ephemeral public key</li> </ul>				
40	ephemeral key – derived from commitNonce	ECC private key (size depends on curve selected) generated with KDFa from commitNonce. It is used as ephemeral private key in:				

### 3.2.2 <u>Services</u>

Next table lists all services supported by the TPM and indicates for each service, the role that can use this service and the keys/CSPs that can be accessed.

### Table 25: Command support table

Services	Role	Keys and CSP access W = write, O = output, Z = zeroize C = used as key in cryptographic operation R = read (and not used as C)	Authorized in limited approved mode
Start-up			



Serv	ices	Role	Keys and CSP access W = write, O = output, Z = zeroize C = used as key in cryptographic operation R = read (and not used as C)	Authorized in limited approved mode
1	_TPM_Init	NA	W (first boot only) : 2, 3, 4, 6, 7, 8, 10, 11, 12, 14, 15, 16 W : 29, 38, 48	X
2	TPM2_Startup	NA	W : 1, 5, 9, 13, 39	Х
3	TPM2_Shutdown	NA	-	Х
Test	ing		I	
4	TPM2_SelfTest	NA	-	Х
5	TPM2_IncrementalSelfTest	NA	-	Х
6	TPM2_GetTestResult	NA	-	Х
Sess	ion commands		I	1
7	TPM2_StartAuthSession	NA	W : 26, 27, 38, 48 C : 9, 10, 11, 12, 17, 24, 26, 28, 38, 48	
8	TPM2_PolicyRestart	NA	-	
Obje	cts commands			
9	TPM2_Create	U	R : 18 W : 19, 20, 21, 22, 23, 28, 38, 48 C : 17, 19, 20, 21, 22, 27, 28, 38, 48 O : 20, 23	
10	TPM2_Load	U	R : 18 W : 17, 18, 20, 21, 22, 23, 28, 38, 48 C : 17, 19, 20, 21, 22, 27, 28, 38, 48	
11	TPM2_LoadExternal	NA	W : 17, 18, 20, 21, 22, 23, 28, 38, 48 C : 17, 19, 20, 21, 22, 27, 28, 38, 48	Х
12	TPM2_ReadPublic	NA	R : 23 W : 28 C : 28	Х
13	TPM2_ActivateCredential	A, U	R : 18, 23, 35 W : 28, 36, 37, 38, 48 C : 27, 28, 35, 36, 37, 38, 48	
14	TPM2_MakeCredential	NA	R : 23 W : 28, 35, 36, 37 C : 28, 36, 37 O : 35	
15	TPM2_Unseal	U	R : 18, 23 W : 28, 38, 48 C : 27, 28, 38, 48 O : 23	
16	TPM2_ObjectChangeAuth	A	R : 18 W : 17, 28, 38, 48 C : 27, 28, 38, 48	



			Keys and CSP access	Authorized in limited
Servi	ices	Role	W = write, O = output, Z = zeroize C = used as key in cryptographic	approved
			operation	mode
			R = read (and not used as C)	
Dupl	ication commands			
17	TPM2_Duplicate	D	R : 18	
			W : 28, 31, 32, 33, 34, 38, 48	
			C : 27, 28, 31, 32, 33, 34, 38, 48	
4.0		<u> </u>	O : 23, 31, 32	
18	TPM2_Rewrap	U	R : 18, 32 W : 28, 31, 32, 33, 34, 38, 48	
			C : 27, 28, 31, 32, 33, 34, 38, 48	
			O : 23, 31, 32	
19	TPM2_Import	U	R : 18, 32	
			W : 28, 31, 33, 34, 38, 48	
			C : 27, 28, 31, 32, 33, 34, 38, 48	
			O : 23	
Asyn	nmetric primitives	I		
20	TPM2_RSA_Encrypt	NA	C: 28	
21	TPM2_RSA_Decrypt	U	R : 18	
			W : 28, 38, 48	
			C : 23, 27, 28, 38, 48	
22	TPM2_ECDH_KeyGen	NA	W : 28, 41	
			C : 28, 41	
23	TPM2_ECDH_ZGen	U	R:18	
			W : 28, 38, 48 C : 23, 27, 28, 38, 48	
24	TPM2 ECC Parameters	NA	0.23,27,20,30,40	X
	TPM2_ECC_Parameters	U	-	^
25	TPM2_ZGen_2Phase		R : 18 W : 28, 38, 48	
			C : 23, 27, 28, 38, 40, 48	
Svm	metric primitives		, , -, -, -, -	
26	TPM2_EncryptDecrypt	U	R : 18	
			W : 28, 38, 48	
			C : 23, 27, 28, 38, 48	
27	TPM2_Hash	NA	W: 28 C: 28	
28	TPM2_HMAC	U	R : 18	
			W : 28, 38, 48	
			C : 23, 27, 28, 38, 48	
Rand	lom number generator			
29	TPM2_GetRandom	NA	C : 28, 38, 48	Х
30	TPM2_StirRandom	NA	W : 28, 38, 48	Х
			C: 28	



ServicesRoleW = write, O = output, Z = zeroize C = used as key in cryptographic operation R = read (and not used as C)in limited approved mode31TPM2_HMAC_StartU R : 18 W: 17, 28, 38, 48 C : 23, 27, 28, 38, 48R : 18 W: 17, 28, 38, 48 C : 23, 27, 28, 38, 48X32TPM2_HashSequenceStartNA C : 28W: 17, 28 C : 28, 32, 48X33TPM2_SequenceUpdateU W R : 18 W : 28, 38, 48 C : 23, 27, 28, 38, 48X34TPM2_SequenceCompleteU W R : 18 W : 28, 38, 48 C : 23, 27, 28, 38, 48				Keys and CSP access	Authorized
Note       C = Used as key in cryptographic operation $R = read (and not used as C)       mode         Hash/HMAC/Event sequences       V       R : 18W : 17, 28, 38, 48C : 23, 27, 28, 38, 48C : 23, 27, 28, 38, 48       mode         31       TPM2_HashSequenceStart       V       R : 18W : 17, 28, 38, 48C : 23, 27, 28, 38, 48       X         32       TPM2_SequenceUpdate       U       R : 18W : 28, 38, 48C : 23, 27, 28, 38, 48       X         34       TPM2_SequenceComplete       U       R : 18W : 28, 38, 48C : 23, 27, 28, 38, 48      $				W = write, O = output, Z = zeroize	in limited
Image: Note of the image: N	Servi	ces	Role		
Hash/HMAC/Event sequences         31       TPM2_HMAC_Start       U       R : 18 W : 17, 28, 38, 48 C : 23, 27, 28, 38, 48         32       TPM2_HashSequenceStart       NA       W: 17, 28 C : 28       X         33       TPM2_SequenceUpdate       U       R : 18 W : 28, 38, 48 C : 23, 27, 28, 38, 48       X         34       TPM2_SequenceComplete       U       R : 18 W : 28, 38, 48 C : 23, 27, 28, 38, 48       X         35       TPM2_EventSequenceComplete       U       R : 18 W : 28, 38, 48 C : 23, 27, 28, 38, 48       X         36       TPM2_Certify       A, U       R : 18 W : 28, 38, 48 C : 8, 23, 27, 28, 38, 48       X         37       TPM2_CertifyCreation       U       R : 18 W : 28, 38, 48 C : 8, 23, 27, 28, 38, 48       X         38       TPM2_Quote       U       R : 18 W : 28, 38, 48 C : 8, 23, 27, 28, 38, 48       X         39       TPM2_GetSessionAuditDigest       CO       R : 18 W : 28, 38, 48 C : 8, 23, 27, 28, 38, 48       X				-	
31       TPM2_HMAC_Start       U       R : 18       W: 17, 28, 38, 48         32       TPM2_HashSequenceStart       NA       W: 17, 28, 38, 48       X         33       TPM2_HashSequenceUpdate       U       R : 18       X         33       TPM2_SequenceUpdate       U       R : 18       X         34       TPM2_SequenceComplete       U       R : 18       X         35       TPM2_EventSequenceComplete       U       R : 18       X       23, 27, 28, 38, 48         35       TPM2_EventSequenceComplete       U       R : 18       X: 28, 38, 48       2: 23, 27, 28, 38, 48         36       TPM2_Certify       A, U       R : 18       X: 28, 38, 48       2: 23, 27, 28, 38, 48         37       TPM2_CertifyCreation       U       R : 18       X: 28, 38, 48       2: 8, 23, 27, 28, 38, 48         38       TPM2_Quote       U       R : 18       X: 28, 38, 48       2: 8, 23, 27, 28, 38, 48         39       TPM2_GetSessionAuditDigest       CO       R : 18       X: 28, 38, 48       2: 8, 23, 27, 28, 38, 48       2: 8, 23, 27, 28, 38, 48       2: 8, 23, 27, 28, 38, 48       2: 8, 23, 27, 28, 38, 48       2: 8, 23, 27, 28, 38, 48       2: 8, 23, 27, 28, 38, 48       2: 8, 23, 27, 28, 38, 48       2: 8, 23, 27, 28, 38, 48       2: 8, 23, 27, 2	lleeb			IN - Tead (and not used as C)	
Image: Sequence Start       W: 17, 28, 38, 48         32       TPM2_HashSequenceStart       NA         33       TPM2_SequenceUpdate       U         34       TPM2_SequenceComplete       U         W: 28, 38, 48       C: 23, 27, 28, 38, 48         35       TPM2_SequenceComplete       U         W: 28, 38, 48       C: 23, 27, 28, 38, 48         36       TPM2_EventSequenceComplete       U         W: 28, 38, 48       C: 23, 27, 28, 38, 48         35       TPM2_EventSequenceComplete       U         W: 28, 38, 48       C: 23, 27, 28, 38, 48         C: 23, 27, 28, 38, 48       C: 23, 27, 28, 38, 48         36       TPM2_EventSequenceComplete       U         W: 28, 38, 48       C: 23, 27, 28, 38, 48         S6       TPM2_Certify       A, U         W: 28, 38, 48       C: 8, 23, 27, 28, 38, 48         G: 8, 23, 27, 28, 38, 48       C: 8, 23, 27, 28, 38, 48         S7       TPM2_CertifyCreation       U       R: 18         W: 28, 38, 48       C: 8, 23, 27, 28, 38, 48       C: 8, 23, 27, 28, 38, 48         S8       TPM2_Quote       U       R: 18         W: 28, 38, 48       C: 8, 23, 27, 28, 38, 48       C: 8, 23, 27, 28, 38, 48         G: 8, 23, 27, 28		-	·	2.42	
Image: symbol 1         Image: symbol 2         Image: sym	31	TPM2_HMAC_Start	U		
32       TPM2_HashSequenceStart       NA       W: 17, 28       X         33       TPM2_SequenceUpdate       U       R : 18       Y         34       TPM2_SequenceComplete       U       R : 18       Y         35       TPM2_EventSequenceComplete       U       R : 18       Y       Y         35       TPM2_EventSequenceComplete       U       R : 18       Y       Y       Y         36       TPM2_Certify       A, U       R : 18       Y					
Image: SequenceUpdate         U         R : 18 W : 28, 38, 48 C : 23, 27, 28, 38, 48           34         TPM2_SequenceComplete         U         R : 18 W : 28, 38, 48 C : 23, 27, 28, 38, 48           35         TPM2_EventSequenceComplete         U         R : 18 W : 28, 38, 48 C : 23, 27, 28, 38, 48           35         TPM2_EventSequenceComplete         U         R : 18 W : 28, 38, 48 C : 23, 27, 28, 38, 48           36         TPM2_Certify         A, U         R : 18 W : 28, 38, 48 C : 8, 23, 27, 28, 38, 48           37         TPM2_CertifyCreation         U         R : 18 W : 28, 38, 48 C : 8, 23, 27, 28, 38, 48           38         TPM2_Quote         U         R : 18 W : 28, 38, 48 C : 8, 23, 27, 28, 38, 48           39         TPM2_GetSessionAuditDigest         CO         R : 18 W : 28, 38, 48 C : 8, 23, 27, 28, 38, 48	22				
33       TPM2_SequenceUpdate       U       R : 18         34       TPM2_SequenceComplete       U       R : 18         35       TPM2_EventSequenceComplete       U       R : 18         35       TPM2_EventSequenceComplete       U       R : 18         W : 28, 38, 48       C : 23, 27, 28, 38, 48       C : 23, 27, 28, 38, 48         35       TPM2_EventSequenceComplete       U       R : 18         W : 28, 38, 48       C : 23, 27, 28, 38, 48       C : 23, 27, 28, 38, 48         36       TPM2_Certify       A, U       R : 18         W : 28, 38, 48       C : 8, 23, 27, 28, 38, 48       C : 8, 23, 27, 28, 38, 48         37       TPM2_CertifyCreation       U       R : 18         38       TPM2_Quote       U       R : 18         39       TPM2_GetSessionAuditDigest       CO       R : 18         W : 28, 38, 48       C : 8, 23, 27, 28, 38, 48       C : 8, 23, 27, 28, 38, 48	32		NA		^
Markan and Ma	33	TPM2 Sequencel Indate	U		
1       C: 23, 27, 28, 38, 48         34       TPM2_SequenceComplete       U       R: 18         35       TPM2_EventSequenceComplete       U       R: 18         36       TPM2_Certify       V       R: 18         36       TPM2_Certify       A, U       R: 18         37       TPM2_CertifyCreation       U       R: 18         37       TPM2_CertifyCreation       U       R: 18         38       TPM2_Quote       U       R: 18         39       TPM2_GetSessionAuditDigest       Co       R: 18         39       TPM2_GetSessionAuditDigest       Co       R: 18         W: 28, 38, 48       C: 8, 23, 27, 28, 38, 48       C: 8, 23, 27, 28, 38, 48	00		•		
Market and the second secon					
1       C: 23, 27, 28, 38, 48         35       TPM2_EventSequenceComplete       U       R : 18 W : 28, 38, 48 C : 23, 27, 28, 38, 48         Attestion commands       A, U       R : 18 W : 28, 38, 48 C : 23, 27, 28, 38, 48         36       TPM2_Certify       A, U       R : 18 W : 28, 38, 48 C : 8, 23, 27, 28, 38, 48         37       TPM2_CertifyCreation       U       R : 18 W : 28, 38, 48 C : 8, 23, 27, 28, 38, 48         38       TPM2_Quote       U       R : 18 W : 28, 38, 48 C : 8, 23, 27, 28, 38, 48         39       TPM2_GetSessionAuditDigest       CO       R : 18 W : 28, 38, 48 C : 8, 23, 27, 28, 38, 48	34	TPM2_SequenceComplete	U	R : 18	
35       TPM2_EventSequenceComplete       U       R : 18 W : 28, 38, 48 C : 23, 27, 28, 38, 48         Attestation commands       R : 18 W : 28, 38, 48       R : 18 W : 28, 38, 48         36       TPM2_Certify       A, U       R : 18 W : 28, 38, 48       Image: Command set				W : 28, 38, 48	
M: 28, 38, 48       W: 28, 38, 48         C: 23, 27, 28, 38, 48       C: 23, 27, 28, 38, 48         Attestion commands       A, U       R: 18         36       TPM2_Certify       A, U       R: 18         37       TPM2_CertifyCreation       U       R: 18         38       TPM2_Quote       U       R: 18         39       TPM2_GetSessionAuditDigest       CO       R: 18         W: 28, 38, 48       C: 8, 23, 27, 28, 38, 48       C: 8, 23, 27, 28, 38, 48				C : 23, 27, 28, 38, 48	
Attestation commands         A, U         R : 18           36         TPM2_Certify         A, U         R : 18           37         TPM2_CertifyCreation         U         R : 18           38         TPM2_Quote         U         R : 18           39         TPM2_GetSessionAuditDigest         Commands         Commands	35	TPM2_EventSequenceComplete	U	R : 18	
Attestation commands         36       TPM2_Certify       A, U       R : 18         37       TPM2_CertifyCreation       U       R : 18         38       TPM2_Quote       U       R : 18         38       TPM2_Quote       U       R : 18         39       TPM2_GetSessionAuditDigest       Comparison       R : 18         39       TPM2_GetSessionAuditDigest       Comparison       R : 18				W : 28, 38, 48	
36       TPM2_Certify       A, U       R : 18         37       TPM2_CertifyCreation       U       R : 18         38       TPM2_Quote       U       R : 18         38       TPM2_Quote       U       R : 18         39       TPM2_GetSessionAuditDigest       Compare       R : 18         39       TPM2_GetSessionAuditDigest       Compare       R : 18         39       Compare       Compare       Compare         39       Compare       Compare       R : 18         39       Compare       Compare       Compare				C : 23, 27, 28, 38, 48	
W: 28, 38, 48         C: 8, 23, 27, 28, 38, 48         TPM2_CertifyCreation         U       R: 18         W: 28, 38, 48         C: 8, 23, 27, 28, 38, 48         TPM2_Cuote         U       R: 18         W: 28, 38, 48         C: 8, 23, 27, 28, 38, 48         Sa       TPM2_Quote         U       R: 18         W: 28, 38, 48         C: 8, 23, 27, 28, 38, 48         Sa       TPM2_Quote         V       R: 18         W: 28, 38, 48         C: 8, 23, 27, 28, 38, 48         C: 8, 23, 27, 28, 38, 48         C: 8, 23, 27, 28, 38, 48	Attestation commands				
37       TPM2_CertifyCreation       U       R : 18         38       TPM2_Quote       U       R : 18         38       TPM2_Quote       U       R : 18         39       TPM2_GetSessionAuditDigest       CO       R : 18         V: 28, 38, 48       C : 8, 23, 27, 28, 38, 48       C : 8, 23, 27, 28, 38, 48	36	TPM2_Certify	A, U	R : 18	
37       TPM2_CertifyCreation       U       R : 18       W : 28, 38, 48       C : 8, 23, 27, 28, 38, 48         38       TPM2_Quote       U       R : 18       W : 28, 38, 48       C : 8, 23, 27, 28, 38, 48         39       TPM2_GetSessionAuditDigest       CO       R : 18       W : 28, 38, 48       C : 8, 23, 27, 28, 38, 48         39       TPM2_GetSessionAuditDigest       CO       R : 18       W : 28, 38, 48       C : 8, 23, 27, 28, 38, 48					
W: 28, 38, 48         C: 8, 23, 27, 28, 38, 48         TPM2_Quote       U         R: 18         W: 28, 38, 48         C: 8, 23, 27, 28, 38, 48         Solution         TPM2_GetSessionAuditDigest         C:         R: 18         W: 28, 38, 48         C: 8, 23, 27, 28, 38, 48         C: 8, 23, 27, 28, 38, 48				C : 8, 23, 27, 28, 38, 48	
38       TPM2_Quote       U       R : 18         39       TPM2_GetSessionAuditDigest       Comparison       R : 18         39       TPM2_GetSessionAuditDigest       Comparison       R : 18         39       Comparison       R : 18       No comparison         39       Comparison       R : 28, 38, 48       Comparison         39       Comparison       R : 28, 38, 48       Comparison         39       Comparison       Comparison       R : 28, 38, 48         Comparison       Comparison       Comparison       Comparison         39       Comparison       Comparison       Comparison       Comparison         39       Comparison       Comparison       Comparison       Comparison	37	TPM2_CertifyCreation	U		
38       TPM2_Quote       U       R : 18       W : 28, 38, 48       C : 8, 23, 27, 28, 38, 48         39       TPM2_GetSessionAuditDigest       CO       R : 18       W : 28, 38, 48       C : 8, 23, 27, 28, 38, 48					
W: 28, 38, 48         W: 28, 38, 48         C: 8, 23, 27, 28, 38, 48         TPM2_GetSessionAuditDigest         Kong         W: 28, 38, 48         C: 8, 23, 27, 28, 38, 48         C: 8, 23, 27, 28, 38, 48         C: 8, 23, 27, 28, 38, 48					
39       TPM2_GetSessionAuditDigest       Co       R : 18         W: 28, 38, 48       C: 8, 23, 27, 28, 38, 48       C: 8, 23, 27, 28, 38, 48	38	TPM2_Quote	U		
39       TPM2_GetSessionAuditDigest       CO       R : 18         W : 28, 38, 48       C : 8, 23, 27, 28, 38, 48					
W : 28, 38, 48 C : 8, 23, 27, 28, 38, 48	00				
C : 8, 23, 27, 28, 38, 48	39	IPM2_GetSessionAuditDigest	00		
	40	TPM2 GetCommandAuditDigest	00		
W : 28, 38, 48	40				
C : 8, 23, 27, 28, 38, 48					
41 TPM2_GetTime CO R : 18	41	TPM2_GetTime	со		
W : 28, 38, 48				W : 28, 38, 48	
C : 8, 23, 27, 28, 38, 48				C : 8, 23, 27, 28, 38, 48	
Ephemeral EC keys					
43         TPM2_EC_Ephemeral         NA         W : 28, 40	43	TPM2_EC_Ephemeral	NA	W : 28, 40	
C : 28, 39				C : 28, 39	
Signing and signature verification	Signi	ing and signature verification			





Servio	ces	Role	Keys and CSP access W = write, O = output, Z = zeroize C = used as key in cryptographic operation	Authorized in limited approved mode
			R = read (and not used as C)	
44	TPM2_VerifySignature	NA	R : 23 W : 28 C : 5, 6, 7, 8, 28	
45	TPM2_Sign	U	R : 18 W : 28, 38, 48 C : 5, 6, 7, 8, 23, 27, 28, 38, 48	
Comm	nand audit			
46	TPM2_SetCommandCodeAudit Status	со	R : 13, 18 C : 9, 11, 15, 27	
Integr	ity collection (PCR)			
47	TPM2_PCR_Extend	U	R : 18 C : 27	
48	TPM2_PCR_Event	U	R : 18 W : 28, 38, 48 C : 27, 28, 38	
49	TPM2_PCR_Read	NA	-	Х
50	TPM2_PCR_Allocate	со	R : 13, 18 C : 9, 27	
53	TPM2_PCR_Reset	NA	-	
54	_TPM_Hash_Start	NA	-	Х
55	_TPM_Hash_Data	NA	-	Х
56	_TPM_Hash_End	NA	-	Х
Enhai	nced authorization commands		-	
57	TPM2_PolicySigned	NA	C: 28	
58	TPM2_PolicySecret	U	R : 18 W : 28, 38, 48 C : 9, 10, 11, 12, 17, 24, 27, 28, 38, 48	
59	TPM2_PolicyTicket	NA	W : 28 C: 28	
60	TPM2_PolicyOR	NA	-	
61	TPM2_PolicyPCR	NA	W : 28 C: 28	
62	TPM2_PolicyLocality	NA	-	
63	TPM2_PolicyNV	U	R : 18 W : 28 C : 27, 28	
64	TPM2_PolicyCounterTimer	NA	W : 28 C: 28	
65	TPM2_PolicyCommandCode	NA	-	
66	TPM2_PolicyPhysicalPresence	NA	-	



Servi	ces	Role	Keys and CSP access W = write, O = output, Z = zeroize C = used as key in cryptographic operation R = read (and not used as C)	Authorized in limited approved mode
67	TPM2_PolicyCpHash	NA	W : 28 C: 28	
68	TPM2_PolicyNameHash	NA	W : 28 C: 28	
69	TPM2_PolicyDuplicationSelect	NA	W : 28 C: 28	
70	TPM2_PolicyAuthorize	NA	W : 28 C: 28	
71	TPM2_PolicyAuthValue	NA	-	
72	TPM2_PolicyPassword	NA	-	
73	TPM2_PolicyGetDigest	NA	W : 28 C: 28	
74	TPM2_PolicyNvWritten	NA	-	
Hiera	archy commands			
75	TPM2_CreatePrimary	СО	R : 13, 14, 15, 16, 18, 42, 43 W : 20, 21, 22, 23, 28, 38, 47, 48 C : 1, 2, 3, 4, 17, 19, 20, 21, 22, 27, 28, 38, 42, 43, 48 Z : 47	
76	TPM2_HierarchyControl	СО	C : 9, 10, 11, 27	
77	TPM2_SetPrimaryPolicy	со	W : 13, 14, 15, 16, 28 C : 9, 10, 11, 12, 27, 28	
78	TPM2_ChangePPS	СО	Z : 2, 6, 13,14, 17, 18, 20, 23, 43	
79	TPM2_ChangeEPS	СО	Z : 3, 7, 10, 14, 17, 18, 20, 23, 42	
80	TPM2_Clear	со	R : 13, 16 W : 38, 48 Z : 4, 7, 8, 9, 10, 11, 12, 14, 15, 16, 17, 18, 20, 23, 24, 25, 38, 48 C : 38	
81	TPM2_ClearControl	СО	R : 13, 16 W : 38, 48 C : 9, 12, 38, 48	
82	TPM2_HierarchyChangeAuth	СО	R : 13, 16 W : 9, 10, 11, 12, 28, 38, 48 C : 9, 10, 11, 12, 28, 38, 48	
Non-	Volatile Storage			
83	TPM2_DictionaryAttackLockRes et	СО	R : 16 W : 38, 48 C : 12, 38, 48	
84	TPM2_DictionaryAttackParamet ers	СО	R : 16 W : 38, 48 C : 12, 38, 48	
Field	Upgrade	-	·	





Servio	ces	Role	Keys and CSP access W = write, O = output, Z = zeroize C = used as key in cryptographic operation R = read (and not used as C)	Authorized in limited approved mode
86	TPM2_FieldUpgradeStart	СО	W : 28 C : 9, 13, 28, 44	
87	TPM2_FieldUpgradeData	NA	-	
Conte	ext Management			•
88	TPM2_ContextSave	NA	W : 30 C : 29, 30	
89	TPM2_ContextLoad	NA	W : 30 C : 29, 30	
90	TPM2_FlushContext	NA	Z : 17, 18, 20, 23, 27, 28	Х
91	TPM2_EvictControl	СО	R : 13, 15 C : 9, 11	
Clock	and Timers			1
92	TPM2_ReadClock	NA	-	Х
93	TPM2_ClockSet	СО	R : 13, 15 C : 9, 11	
94	TPM2_ClockRateAdjust	СО	R : 13, 15 C : 9, 11	
Capal	bility Commands			
95	TPM2_GetCapability	NA	-	Х
96	TPM2_TestParms	NA	-	X
Non-v	volatile storage		-	
97	TPM2_NV_DefineSpace	СО	R : 13, 15, 18 W : 24, 25, 28, 38, 48 C : 9, 11, 27, 28, 38, 48	
98	TPM2_NV_UndefineSpace	СО	W : 38, 48 C : 27, 38, 48 Z : 24, 25	
99	TPM2_NV_UndefineSpaceSpeci al	CO, A	W : 38, 48 C : 27, 38, 48 Z : 24, 25	
100	TPM2_NV_ReadPublic	NA	C: 28	X
101	TPM2_NV_Write	U	W : 28, 38, 48 R : 25 C : 27, 28, 38, 48	
102	TPM2_NV_Increment	U	W : 38, 48 R : 25 C : 27, 38, 48	



Services		Role	Keys and CSP access W = write, O = output, Z = zeroize C = used as key in cryptographic operation R = read (and not used as C)	Authorized in limited approved mode
103	TPM2_NV_Extend	U	W : 28, 38, 48 R : 25 C : 27, 28, 38, 48	
104	TPM2_NV_SetBits	U	W : 38, 48 R : 25 C : 27, 38, 48	
105	TPM2_NV_WriteLock	U	W : 38, 48 R : 25 C : 27, 38, 48	
106	TPM2_NV_GlobalWriteLock	СО	W : 38, 48 C : 27, 38, 48	
107	TPM2_NV_Read	U	W : 28, 38, 48 R : 25 C : 27, 28, 38, 48	
108	TPM2_NV_ReadLock	U	W : 38, 48 R : 25 C : 27, 38, 48	
109	TPM2_NV_ChangeAuth	A	W : 24, 28, 38, 48 C : 27, 28, 38, 48	
110	TPM2_NV_Certify	U	W : 28, 38, 48 R : 25 C : 27, 28, 38, 48	
Propr	ietary commands	•		
111	TPM2_SetMode	СО	W : 28, 38, 48 C : 27, 28, 38, 48	
112	TPM2_SetCommandSet	СО	W : 28, 38, 48 C : 27, 28, 38, 48	
113	TPM2_RestoreEK	СО	Z : 3, 7, 10, 14, 17, 18, 20 R : 42, 43 W : 23, 28, 38, 48 C : 27, 28, 38, 48	
114	TPM2_SetCommandSetLock	СО	W : 28, 38, 48 C : 27, 28, 38, 48	
Misc	commands			
115	TPM2_PP_Commands	СО	-	
Non F	FIPS services			





Services		Role	Keys and CSP access W = write, O = output, Z = zeroize C = used as key in cryptographic operation R = read (and not used as C)	Authorized in limited approved mode
116	Field upgrade de-obfuscation <sup>1</sup>	NA	-	

#### 3.2.3 <u>Authorization</u>

Some of the services listed above manipulate CSPs without requiring the operator to assume an authorized role:

• Services restricted to use of SHS:

TPM2\_Hash, TPM2\_HashSequenceStart

Services using DRNG (read, state update without manipulation):

TPM2\_GetRandom, TPM2\_StirRandom

Services used for authentication mechanism:

TPM2_StartAuthSession,	TPM2_PolicySigned,	TPM2_PolicyTicket,
TPM2_PolicyPCR,	TPM2_PolicyCounterTimer	TPM2_PolicyLocality,
TPM2_PolicyCpHash,	TPM2_PolicyNameHash,	TPM2_PolicyAuthorize,
TPM2_PolicyAuthorize,	TPM2_PolicyDuplicationSelect,	TPM2_PolicyGetDigest

Services using (read, cryptographic operation) only public part of objects:

TPM2\_ReadPublic, TPM2\_RSA\_Encrypt, TPM2\_NV\_ReadPublic

• Specific services that do not affect security of the module:

TPM2\_LoadExternal: loaded object not considered as protected object (specific attribute).

TPM2\_MakeCredential: convenience function that do not use TPM secrets.

TPM2\_ECDH\_KeyGen: ephemeral ECC key generation

TPM2\_EC\_Ephemeral: ephemeral ECC key generation

TPM2\_FieldUpgradeData: transport command for field upgrade. Can be used only if TPM2\_FieldUpgradeStart command has been successfully executed (authorized command)

TPM2\_ContextSave: save objects under an encrypted and integrity protected format

TPM2\_ContextLoad: load encrypted and integrity protected objects into TPM

TPM2\_FlushContext: flush loaded object/session from TPM volatile memory





<sup>&</sup>lt;sup>1</sup> This service is not callable from TPM interface but is only used internally by TPM2\_FieldUpgradeData command. It consists of de-obfuscating data received by the TPM2\_FieldUpgradeData command with a non-FIPS approved algorithm.

#### 3.2.4 Key management

### 3.2.4.1 Key entry and output

Next table indicates the approved method used to encrypt all secret, private keys and data (indicated by S for secret value, P for private key and D for user defined data in type column), entered into or output from the cryptographic module.

Service	Parameter name	Туре	Input or output	Encryption algorithm
TPM2_ActivateCredential	credentialBlob	S	Input	AES CFB
	secret	S	Input	RSA OAEP or ECDH
TPM2_ContextSave	context	D	Output	AES CFB
TPM2_ContextLoad	context	D	Input	AES CFB
TPM2_Create	inSensitive	P/S	Input	AES CFB (*)
	outPrivate	P/S	Output	AES CFB
TPM2_CreatePrimary	inSensitive	P/S	Input	AES CFB (*)
TPM2_Duplicate	encryptionKey (if present)	S	Input	AES CFB (*)
	encryptionKeyOut	S	Output	AES CFB (*)
	duplicate	S	Output	AES CFB
	outSymSeed	S	Output	RSA OAEP or ECDH
TPM2_EventSequenceComplete	buffer	D	Input	AES CFB (*)
TPM2_GetRandom	randomBytes	D	Output	AES CFB (**)
TPM2_Hash	data	D	Input	AES CFB (*)
TPM2_HashSequenceStart	auth	S	Input	AES CFB (*)
TPM2_HierarchyChangeAuth	newAuth	S	Input	AES CFB (*)
TPM2_HMAC	buffer	D	Input	AES CFB (*)
TPM2_HMACStart	auth	S	Input	AES CFB (*)
TPM2_Import	encryptionKey (if present)	S	Input	AES CFB (*)
	duplicate	S	Input	AES CFB
	inSymSeed	S	Input	RSA OAEP or ECDH
	outPrivate	S	Output	AES CFB
TPM2_Load	inPrivate	P/S	Input	AES CFB
TPM2_LoadExternal	inPrivate	P/S	Input	AES CFB (*)
TPM2_MakeCredential	credentialBlob	S	Output	AES CFB
	secret	S	Output	RSA OAEP or ECDH
TPM2_NV_ChangeAuth	newAuth	S	Input	AES CFB (*)
TPM2_NV_DefineSpace	auth	S	Input	AES CFB (*)
TPM2_NV_Extend	data	D	Input	AES CFB (*)

Table 26: Encrypted methods for secret and private keys input



TPM2_NV_Read	data	D	Output	AES CFB (**)
TPM2_NV_Write	data	D	Input	AES CFB (*)
TPM2_ObjectChangeAuth	newAuth	S	Input	AES CFB (*)
	outPrivate	S	Output	AES CFB
TPM2_PCR_Event	eventData	D	Input	AES CFB (*)
TPM2_Rewrap	inDuplicate	S	Input	AES CFB
	inSymSeed	S	Input	RSA OAEP or ECDH
	outDuplicate	S	Output	AES CFB
	outSymSeed	S	Output	RSA OAEP or ECDH
TPM2_RSA_Decrypt	message	D	Output	AES CFB (**)
TPM2_RSA_Encrypt	message	D	Input	AES CFB (*)
TPM2_SequenceComplete	buffer	D	Input	AES CFB (*)
TPM2_SequenceUpdate	buffer	D	Input	AES CFB (*)
TPM2_SetPrimaryPolicy	authPolicy	S	Input	AES CFB (*)
TPM2_StirRandom	inData	D	Input	AES CFB (*)
TPM2_Unseal	outData	D	Output	AES CFB (**)
TPM2_EncryptDecrypt	outData	D	Output	AES CFB (**)

(\*): Parameter decryption is ensured by use of a decryption session (attribute DECRYPT set)

(\*\*): Parameter encryption is ensured by use of an encryption session (attribute ENCRYPT set). This is mandatory for TPM\_Unseal if output data might be used next used as a CSP.

### 3.2.4.2 Key transport

Relative security strength has been calculated for each cryptographic algorithm supported by the module and used for key transport.

#### **Table 27: Cryptographic Functions**

Algorithm	Comparable number of bits of security
RSA OAEP (2048 bits)	112
ECDH (P-224 curve)	112
ECDH (P-256 curve)	128
AES CFB (128 bits) <sup>1</sup>	128
AES CFB (256 bits) <sup>2</sup>	256

<sup>&</sup>lt;sup>1</sup> AES is used in conjunction with HMAC approved authentication method (**[SP800-38F]** compliant) <sup>2</sup> AES is used in conjunction with HMAC approved authentication method (**[SP800-38F]** compliant)

#### 4 SELF-TESTS

# 4.1 <u>TPM1.2</u>

Self-tests run by the cryptographic module are split in three categories:

- Power-up self-tests
- Full self-tests
- Conditional self-tests

The power-on self-tests do not require operator intervention in order to run. Power-on self-tests execution completes all tests listed in Table 11: TPM1.2 limited approved mode. Completion of power-on self-tests allows the TPM to be in a limited approved mode allowing to process only a subset of TPM commands (see §1.7.1.1).

To switch from limited approved mode to full approved mode, operator shall execute TPM\_SelfTestFull command. This command requests the module to switch mode by executing all self-tests listed in Table 33: Asymmetric cryptography self-tests list (power-up self-tests plus the remaining self-tests, that mainly concern asymmetric cryptography).

The security module outputs an "error" Return Code via the status interface when the error state is entered due to a failed self-test. While in error state, security module does not perform any cryptographic functions and all data output via the data output interface are inhibited.

If power-on self-tests have passed successfully, no status is indicated but commands that require self-tests to be completed can be successfully executed.

### 4.1.1 <u>Power-up tests list</u>

#### Table 28: Cryptographic algorithm KATs

Algorithm tested	Test description
SHA1	SHA1 computation on known data (16 bytes) and comparison of output to the expected digest (20 bytes)
SHA256	SHA256 computation on known data (16 bytes) and comparison of output to the expected digest (32 bytes)
NDRNG	TPM performs AIS31 statistical test verification on NDRNG output. If test fails, status is set to FAIL and error is returned.

#### Table 29: TPM integrity tests

Algorithm tested	Test description
FW integrity	FW integrity is verified by computing an EDC (CRC-16 ISO 13239) and comparing it to reference values. FW integrity is verified during boot sequence before execution of one of the code block (CML, AFL and TPM) and during full self-tests execution. If failure is detected during boot sequence, TPM enters an infinite reset loop that can be exit only by power-off/power-on sequence. In failure is detected during self-tests, status is set to FAIL and error is returned.
HW integrity	HW integrity is guaranteed via check of HW sensors. If failure is detected during boot sequence, status is set to FAIL and error is returned.

#### 4.1.2 Full self-tests list

Next table list of the tests performed in addition to the tests from Table 29: TPM integrity tests and Table 30: Cryptographic algorithm KATs on a TPM\_SelfTestFull command execution.



# Table 30: Cryptographic algorithm KATs

Algorithm tested	Test description
HMAC SHA1	HMAC-SHA1 computation on known data (16 bytes) / known key (16 bytes, same value as data) and comparison of output to the expected MAC (20 bytes)
KDF SP800-108	KDF (based on SHA1) computation on known data (16 bytes) / known label ("TEST") and comparison of output to the expected value (32 bytes).
Hash DRBG	Instantiate, Generate and Reseed API are tested in a single test sequence in accordance with §11.3 of <b>[SP800-90A]</b> . Output of HDRBG (55 bytes) is compared to a reference value.
AES	AES CFB encryption is done on known data (32 bytes) / known key (16 bytes) and known IV (16 bytes, same value as key). The 32 bytes output data are compared to the expected reference data. If comparison succeeds, AES CFB decryption is done on encrypted data with same key & same IV as encryption. 32 bytes output are compared to the initial plaintext data.
RSA	A known key is loaded (2048 bits length). Signature RSASSA-PKCS1-v1_5 is generated on known data (20 bytes). Output of signature is compared to a reference signature. If comparison is success, signature verification is performed. Failure state is entered if one of the step (generation or verification) fails.

# 4.1.3 <u>Conditional tests list</u>

### Table 31: TPM conditional tests

Algorithm tested	Test description
Hash-DRBG	Each 32 bytes of generated data are compared to the previous generated data. If data are equal, status is set to FAIL and error is returned.
NDRNG	TPM performs AIS31 statistical test verification on NDRNG output. If test fails, status is set to FAIL and error is returned.
	Continuous self-tests are performed on the output of NDRNG (HW check).
FW load	During field upgrade procedure, several checks are performed before authorizing the FW to be upgraded:
	<ul> <li>Verification of signature (RSASSA-PSS) on the first data blob to ensure authentication of the FW</li> </ul>
	<ul> <li>Verification of digest (SHA256) on each subsequent blob to guarantee integrity of the full FW.</li> </ul>
RSA key generation	A new RSA key is generated or retrieved from pre-computed keys (done in BKG). Depending on the key purpose (signing or encrypting) indicated in TPM_KEY_USAGE structure, en/decryption or signing/verification is done on known data (16 bytes).

### 4.1.4 Verification

Successful completion of self-tests can be verified through use of TPM\_GetTestResult command. If the first 4 bytes of response are equal to 0, self-tests completed successfully.

# 4.2 <u>TPM2.0</u>

Self-tests run by the cryptographic module are split in three categories:

- Power-up self-tests
- Full self-tests



• Conditional self-tests

The power-on self-tests do not require operator intervention in order to run. Power-on self-tests execution completes all tests except KATs on asymmetric algorithms (RSA, ECDSA, ECDH). Completion of power-on self-tests allows the TPM to be in a limited approved mode allowing to process commands that do not use asymmetric cryptography (see 1.7.2.1).

To switch from limited approved mode to full approved mode, operator shall execute TPM2\_SelfTest(full = YES) command that will execute again the list of power-up self-tests plus the asymmetric cryptography self-tests listed in Table 33: Asymmetric cryptography self-tests list).

The security module outputs an "error" Return Code via the status interface when the error state is entered due to a failed self-test. While in error state, security module does not perform any cryptographic functions and all data output via the data output interface are inhibited.

If power-on self-tests have passed successfully, no status is indicated but commands that require self-tests to be completed can be successfully executed.

### 4.2.1 <u>Power-up tests list</u>

#### Table 32: Power-up self-tests list

Algorithm tested	Test description
SHA1	SHA1 computation on known data (16 bytes) and comparison of output to the expected digest (20 bytes)
SHA256	SHA256 computation on known data (16 bytes) and comparison of output to the expected digest (32 bytes)
HMAC SHA256	HMAC-SHA256 computation on known data (16 bytes) / known key (16 bytes, same value as data) and comparison of output to the expected MAC (32 bytes). Self-test allows validating the secure SHA algorithm also used in standalone (out of HMAC context).
KDF SP800- 108	KDFa (based on SHA1) computation on known data (16 bytes) / known label ("TEST") and comparison of output to the expected value (32 bytes).
Hash- DRBG	Instantiate, Generate and Reseed API are tested in a single test sequence in accordance with §11.3 of <b>[SP800-90A]</b> . Output of HDRBG (55 bytes) is compared to a reference value.
AES	AES CFB encryption is done on known data (32 bytes) / known key (16 bytes) and known IV (16 bytes, same value as key). The 32 bytes output data are compared to the expected reference data. If comparison succeeds, AES CFB decryption is done on encrypted data with same key & same IV as encryption. 32 bytes output are compared to the initial plaintext data.
Triple-DES	Triple-DES CFB encryption is done on known data (32 bytes) / known key (24 bytes) and known IV (8 bytes). The 32 bytes output data are compared to the expected reference data. If comparison succeeds, Triple-DES CFB decryption is done on encrypted data with same key & same IV as encryption. 32 bytes output are compared to the initial plaintext data.
FW integrity	FW integrity is verified by computing an EDC (CRC-16 ISO 13239) and comparing it to reference values. FW integrity is verified during boot sequence before execution of one of the code block (CML, AFL and TPM) and during full self-tests execution. If failure is detected during boot sequence, TPM enters an infinite reset loop that can be exit only by power-off/power-on sequence. In failure is detected during self-tests, status is set to FAIL and error is returned.
HW integrity	HW integrity is guaranteed via check of HW sensors. If failure is detected during boot sequence, status is set to FAIL and error is returned.



#### 4.2.2 Full self-tests list

Next table list of the tests performed in addition to the tests from Table 31: TPM conditional tests and Table 32: Power-up self-tests list on a TPM2\_SelfTest(full=YES) command execution.

Algorithm tested	Test description
RSA	A known key is loaded (2048 bits length). Signature RSASSA-PKCS1-v1_5 is generated on known data (20 bytes). Output of signature is compared to a reference signature. Signature verification is performed on the generated signature.
ECDH	Primitive "Z" Computation KAT is implemented: a known private key d (32 bytes length) is used with a known point P of NIST P-256 curve to compute P = dQ. Q is compare to known reference point.
ECDSA	A known private key (256 bits) is used to generate ECDSA signature based on NIST P- 256 curve. Output of signature is compared to a reference signature. Signature verification is performed on the generated signature.

### 4.2.3 <u>Conditional tests list</u>

#### Table 34: TPM conditional tests

Algorithm tested	Test description	
FW integrity	FW integrity is verified by computing an EDC (CRC-16 ISO 13239) and comparing it to reference values.	
Hash-DRBG	Each 32 bytes of generated data are compared to the previous generated data. If data are equal, status is set to FAIL and error is returned.	
NDRNG	HW performs continuous tests on TRNG output. If test fails, bit TRNG_ERR is raised on SEC_STAT register and TPM enters failure mode.	
FW load	During field upgrade procedure, several checks are performed before authorizing the FW to be upgraded:	
	<ul> <li>Verification of signature (RSASSA-PSS) on the first data blob to ensure authentication of the FW</li> </ul>	
	<ul> <li>Verification of digest (SHA256) on each subsequent blob to guarantee integrity of the full FW.</li> </ul>	
RSA key generation	A new RSA key is generated or retrieved from pre-computed keys (done in BKG). Depending on the key purpose (signing or encrypting) indicated in sign attribute of the key, en/decryption or signing/verification is done on known data (16 bytes).	
ECC key generation	On each ECC key generation, an ECDSA signature is generated and verified on curve NIST P-256.	
TDES key generation	TDES key generation process consists in generating a pseudo-random value from KDFa and checking that this value passes the following conditional tests to be considered and next used as a functional TDES key. Conditional tests are:	
	<ol> <li>Check that the 3 TDES cryptographic keys are different: Key1 != Key2, Key2</li> <li>!= Key3, Key1 != Key3 (Keying option 1 from §3.2 of [SP800-67])</li> </ol>	
	2. Key is not one of the weak key listed in §3.4.2 of <b>[SP800-67]</b>	
	In case of failure, new pseudo-random values are generated until a valid TDES key is found.	



#### 4.2.4 Verification

Successful completion of self-tests can be verified through use of TPM2\_GetTestResult command. The first 4 bytes of response indicate self-tests status. If they are equal to 0, self-tests completed successfully. If not, the subsequent 4 bytes indicate the list of algorithms not fully self-tested.



#### 5 PHYSICAL SECURITY POLICY

The security module meets Physical Security protection requirements for FIPS level 3.

CSPs are physically protected from unexpected disclosure and modification. Security module is tamper evident, encapsulated in a hard opaque package to prevent direct observation of internal security components. Regular visual inspection must be conducted by user to check that HW integrity of the chip has not been damaged.

Physical security protection mechanisms that assure that CSPs remain protected from unauthorized disclosure, usage, modification or deletion, are described in "Mitigations of other attacks" section.

Nominal operating conditions for the security module are:

- Voltage: 1.8V or 3.3V (±10%).
- Frequency: System clock is created by an internal oscillator.

Hardness testing was only performed at ambient temperature. No assurance is provided for Level 3 hardness conformance at any other temperature.



#### 6 OPERATIONAL ENVIRONMENT

Module operational environment is "limited modifiable" because TPM FW can only be modified through field upgrade service (use of TPM\_FieldUpgradeStart and TPM\_FieldUpgradeData commands when TPM is executing in TPM1.2 mode and TPM2\_FieldUpgradeStart and TPM2\_FieldUpgradeData commands when TPM is executing in TPM2.0 mode). The Non-upgradable code blocks are non-modifiable.

FIPS 140-2 level 1 operational environment requirements of **[FIPS 140-2]** section 4.6.1 are then not applicable to the security module.

New firmware versions within the scope of this validation must be validated through the FIPS 140-2 CMVP. Any other firmware loaded into this module is out of the scope of this validation and require a separate FIPS 140-2 validation.



#### 7 MITIGATIONS OF OTHER ATTACKS

The security module meets Physical Security protection requirements for FIPS level 3.

#### 7.1 Internal Tamper Detection

The security module contains an active metal shield that covers the internal TPM circuitry and memory components. Cutting, removing or modifying the shield layer will cause the TPM to Reset and enter a SHUTDOWN mode.

#### 7.2 Environmental protection

The security module contains circuitry that will detect environmental conditions outside the range described in the product datasheet. Power supply voltage is continuously monitored. If conditions exist outside the range determined by the TPM tamper detection circuitry, the chip will reset and will enter a FAILURE mode. The chip will remain Reset and in FAIL mode as long as the environmental condition causing the tamper event persists.



REFERENCES

8

Reference	Document
[ST33TPHF2ESPI DS]	ST33TPHF2ESPI Datasheet, STMicroelectronics, December 2015
[ST33TPHF2EI2C DS]	ST33TPHF2EI2C Datasheet, STMicroelectronics, May 2017
[TPM1.2 Part1 r1.16]	TPM Main, Part 1, Design principles, Version 1.2 Level 2, rev 116, TCG
[TPM1.2 Part2 r1.16]	TPM Main, Part 2, TPM Structures, Version 1.2 Level 2, revision 116, TCG
[TPM1.2 Part3 r1.16]	TPM Main, Part 3, Commands, Version 1.2 Level 2, revision 116, TCG
[TIS 1.30]	TCG PC Client Specific TPM Interface Specification (TIS) – Version 1.3
[TPM2.0 Part1 r1.16]	TPM2.0 Main, Part 1, Architecture, rev 1.16, TCG
[TPM2.0 Part2 r1.16]	TPM2.0 Main, Part 2, Structures, rev 1.16, TCG
[TPM2.0 Part3 r1.16]	TPM2.0 Main, Part 3, Commands, rev 1.16, TCG
[TPM2.0 Part4 r1.16]	TPM2.0 Main, Part 4, Supporting routines, rev 1.16, TCG
[PTP 0.43]	TCG PC Client Platform TPM Profile (PTP) Specification, rev. 00.43 with errata
[FIPS 140-2]	FIPS PUB 140-2, Security Requirements for Cryptographic Modules / National Institute of Standards and Technology (NIST), CHANGE NOTICES (12-03-2002)
[FIPS DTR]	National Institute of Standards and Technology and Communications Security, Derived Test Requirements(DTR) for FIPS PUB 140-2, Security Requirements for Cryptographic Modules
[FIPS IG]	National Institute of Standards and Technology and Communications Security, Implementation Guidance for FIPS PUB 140-2 and the Cryptographic Module Validation Program
[FIPS 180-4]	National Institute of Standards and Technology, Secure Hash Standard, Federal Information Processing Standards Publication 180-4, March 2012
[FIPS 186-4]	National Institute of Standards and Technology, <i>Digital Signature Standard (DSS)</i> , Federal Information Processing Standards Publication 186-4, July 2013
[FIPS 197]	National Institute of Standards and Technology, <i>Advanced Encryption Standard (AES)</i> , Federal Information Processing Standards Publication 197, November 2001
[SP800-135]	National Institute of Standards and Technology, <i>Existing Application-Specific Key Derivation Function Validation System</i> , September 2015.
[SP800-108]	National Institute of Standards and Technology, <i>Recommendation for Key Derivation Using Pseudorandom Functions</i> , October 2009.



Reference	Document
[SP800-131Ar2]	National Institute of Standards and Technology, <i>Transitions:</i> <i>Recommendation for Transitioning the Use of Cryptographic Algorithms</i> <i>and Key Lengths</i> , March 2019.
[FIPS 198-1]	National Institute of Standards and Technology, <i>The Keyed-Hash</i> <i>Message Authentication Code</i> , NIST Computer Security Division Page 3 07/26/2011, <i>(HMAC)</i> , Federal Information Processing Standards Publication 198-1, July, 2008
[SP800-90A]	National Institute of Standards and Technology, <i>Recommendation for Random Number Generation Using Deterministic Random Bit Generators</i> , January 2012.
[SP800-38F]	National Institute of Standards and Technology, <i>Recommendation for Block Cipher Modes of Operation: Methods for Key Wrapping,</i> December 2012.
[SP800-56A] Rev 3	National Institute of Standards and Technology, <i>Recommendation for Pair-Wise Key Establishment Schemes Using Discrete Logarithm Cryptography,</i> March 2007April 2018.
[SP800-56B]	National Institute of Standards and Technology, <i>Recommendation for Pair-Wise Key-Establishment Using Integer Factorization Cryptography,</i> August 2009
[SP800-56C] Rev 1	National Institute of Standards and Technology, <i>Recommendation for Key-Derivation Methods in Key-Establishment Schemes</i> , April 2018
[SP800-67]	National Institute of Standards and Technology, <i>Recommendation for the Triple Data Encryption Algorithm (TDEA) Block Cipher, January 2012.</i>





Term	Definition
AES	Advanced Encryption Standard
со	Crypto Officer
DES	Data Encryption Standard
DSAP	Delegate Specific Authorization Protocol
EK	Endorsement Key
FIPS	Federal Information Processing Standard
FUM	Field Upgrade Mode
GPIO	General Purpose I/O
HMAC	Keyed-Hashing for Message Authentication
NIST	National Institute of Standards and Technology
NV	Non-volatile (memory)
OIAP	Object-Independent Authorization Protocol
OSAP	Object Specific Authorization Protocol
PCR	Platform Configuration Register
RSA	Rivest Shamir Adelman
RTM	Root of Trust for Measurement
RTR	Root of Trust for Reporting
SHA	Secure Hash Algorithm
SPI	Serial Peripheral Interface
SRK	Storage Root Key
TCG	Trusted Computed Group
ТРМ	Trusted Platform Module
TSS	TPM Software Stack



# IMPORTANT NOTICE – PLEASE READ CAREFULLY

STMicroelectronics NV and its subsidiaries ("ST") reserve the right to make changes, corrections, enhancements, modifications, and improvements to ST products and/or to this document at any time without notice. Purchasers should obtain the latest relevant information on ST products before placing orders. ST products are sold pursuant to ST's terms and conditions of sale in place at the time of order acknowledgement.

Purchasers are solely responsible for the choice, selection, and use of ST products and ST assumes no liability for application assistance or the design of Purchasers' products.

No license, express or implied, to any intellectual property right is granted by ST herein.

Resale of ST products with provisions different from the information set forth herein shall void any warranty granted by ST for such product.

ST and the ST logo are trademarks of ST. All other product or service names are the property of their respective owners.

Information in this document supersedes and replaces information previously supplied in any prior versions of this document.

© 2020 STMicroelectronics - All rights reserved www.st.com

