

## **STMICROELECTRONICS**

# Trusted Platform Module ST33TPHF20SPI & ST33TPHF20I2C

ST33HTPH2E28AAF0 / ST33HTPH2E32AAF0 / ST33HTPH2E28AAF1 / ST33HTPH2E32AAF1 / ST33HTPH2032AAF3 / ST33HTPH2E32AHB3 / ST33HTPH2E28AHB3 / ST33HTPH2E32AHB4 / ST33HTPH2E28AHB4 / ST33HTPH2E32AHB4 / ST33HTPH2E28AHB7 / ST33HTPH2E32AHB8 / ST33HTPH2E32AHB8 / ST33HTPH2028AHB9 / ST33HTPH2E32AHB9 / ST33HTPH2E32AHD6 / ST33HTPH2E28AHD6 / ST33HTPH2E32AHD6 / ST33HTPH2032AHD7

## FIPS 140-2 Security Policy Level 2

Firmware revision: 49.14 / 4A.14 / 49.15 / 4A.15

**HW version:** ST33HTPH revision A

Date: 2020/05/19 Document Version: 02-09

NON-PROPRIETARY DOCUMENT



## **Table of Contents**

1	1 MODULE DESCRIPTION	3
	1.1 Definition	3
	1.2 MODULE IDENTIFICATION	3
	1.2.1 AHB3 / AHB4	3
		4
	1.2.3 AHB9	5
	1.2.4 AAF0 / AAF1	6
	1.2.5 AAF3	7
	1.2.6 AHD6	8
		8
	1.3 PINOUT DESCRIPTION	
		10
		12
	1.4 BLOCK DIAGRAMS	
		14
	1.5 SECURITY LEVELS	
	1.6 CRYPTOGRAPHIC FUNCTIONS	
	1.7 MODES OF OPERATION	
		20
		20
	1.8 PORTS AND INTERFACES	21
2	2 IDENTIFICATION AND AUTHENTICATION POLICY	23
	2.1 Roles	
	2.2 AUTHENTICATION	
		23
	•	
3	3 ACCESS CONTROL POLICY	25
	3.1 LIST OF KEYS AND CSPS	25
	3.2 Services	
		30
	3.2.2 Authorization	
	3.3 KEY MANAGEMENT	38
	3.3.1 Key entry and output	
	3.3.2 Key transport	39
4	4 SELF-TESTS	40
4	4 SELF-1E313	40
	4.1 POWER-UP TESTS LIST	40
	4.2 ASYMMETRIC CRYPTOGRAPHY SELF-TESTS LIST	41
	4.3 CONDITIONAL TESTS LIST	41
	4.4 VERIFICATION	42
5	5 PHYSICAL SECURITY POLICY	43
6	6 OPERATIONAL ENVIRONMENT	44
7	7 MITIGATIONS OF OTHER ATTACKS	45
	7.1 INTERNAL TAMPER DETECTION	45
	7.2 ENVIRONMENTAL PROTECTION	
8		
9		
IN/	IMPORTANT NOTICE _ DI EASE DEAD CAREEIII I V	40

#### 1 MODULE DESCRIPTION

#### 1.1 <u>Definition</u>

The ST33TPHF20SPI / ST33TPHF20I2C Trusted Platform Module are fully integrated security modules designed to be integrated into personal computers and other embedded systems. The security module is used primarily for cryptographic key generation, key storage and key management as well as generation and secure storage for digital certificates.

The TPM is a single chip cryptographic HW module as defined in **[FIPS 140-2]**. The single silicon chip is encapsulated in a hard, opaque, production grade integrated circuit (IC) package.

The cryptographic boundary is defined as the perimeter of the IC package. The security module supports SPI and I<sup>2</sup>C interfaces compliant with the Trusted Computing Group (TCG) specification for PC Client [PTP 0.43]. The HW and FW cryptographic boundaries are indicated in §1.4 of the current document.

The security module implements version 2.0 of the Trusted Computing Group (TCG) specification for Trusted Platform Modules (TPM).

#### 1.2 <u>Module identification</u>

The hardware and firmware versions covered by the FIPS evaluation are identified as follow:

- Hardware version: ST33HTPH revision A
- Firmware version: 49.14 (SPI) / 4A.14 (SPI) / 49.15 (I<sup>2</sup>C) / 4A.15 (I<sup>2</sup>C)

FW version can be retrieved via response to the command TPM2\_GetCapability with property set to TPM PT FIRMWARE VERSION 1.

The cryptographic services are provided by the cryptographic library "NesLib 5.1 for ST33".

The product is manufactured in two packages:

- TSSOP28
  - TSSOP 28-pin
  - 4.4 x 9.7 mm
- VQFN32
  - Very thin pitch Quad pack no-lead 32-pin
  - 5 x 5 mm

The security module is available in the following configurations:

#### 1.2.1 AHB3 / AHB4

These configurations of the security module implement both version 1.2 and version 2.0 of the Trusted Computing Group (TCG) specification for Trusted Platform Modules (TPM). Versions are exclusive and security module manufactured will operate in a default mode (TPM1.2 or TPM2.0) depending on the configuration.

The current FIPS 140-2 level2 security policy applies to these security module configurations when the module <u>is irreversibly locked</u> in TPM2.0 mode (cf. §1.7.3 for mode lock recommendations). As a consequence the <u>TPM FW version 1.2 is excluded</u> from the security requirements of FIPS 140-2.



Table 1: Security module configurations

	Module configuration			
Product name / HW version	ST33TPHF2ESPI/ ST33HTPH revision A			
Package	TSSOP28 VQFN32 TSSOP28 VQFN32			
Part number	ST33HTPH2E28 ST33HTPH2E32 AHB3 AHB3		ST33HTPH2E28 AHB4	ST33HTPH2E32 AHB4
Default mode	TPM1.2		TPN	И2.0
Marking	P68HAHB3		P68H	AHB4
FW version	49.04 / 49.14 <sup>1</sup>			

P68HAHB3 corresponds to the module configured by default in TPM1.2 execution mode. This module is listed as it can be configured in TPM2.0 execution mode as described in §1.7. P68HAHB4 corresponds to the module configured by default in TPM2.0 execution mode.

Figure 1: Picture of the Cryptographic Module (TSSOP28) – Marking P68HAHB3 & P68HAHB4



Figure 2: Picture of the Cryptographic Module (VQFN32) – Marking P68HAHB3 & P68HAHB4



#### 1.2.2 AHB7 / AHB8

These configurations of the security module implement both version 1.2 and version 2.0 of the Trusted Computing Group (TCG) specification for Trusted Platform Modules (TPM). Versions are exclusive and security module manufactured will operate in a default mode (TPM1.2 or TPM2.0) depending on the configuration.

The current FIPS 140-2 level2 security policy applies to these security module configurations when the module <u>is irreversibly locked</u> in TPM2.0 mode (cf. §1.7.3 for mode lock recommendations). As a consequence the <u>TPM FW version 1.2 is excluded</u> from the security requirements of FIPS 140-2.

Table 2: Security module configurations

	Module configuration			
Product name / HW version	ST33TPHF2EI2C/ ST33HTPH revision A			
Package	TSSOP28	VQFN32	TSSOP28	VQFN32

<sup>&</sup>lt;sup>1</sup> The default FW version of this configuration is 49.04 (not part of this validation). To operate with FW version 49.14, module FW must be first field upgraded from 49.04 to 49.14.

life.augmented

Part number	ST33HTPH2E28 AHB7	ST33HTPH2E32 AHB7	ST33HTPH2E28 AHB8	ST33HTPH2E32 AHB8
Default mode	TPM1.2		TPN	<u>I</u> И2.0
Marking	P68HAHB7		P68H	AHB8
FW version	49.05 / 49.15 <sup>1</sup>			

P68HAHB7 corresponds to the module configured by default in TPM1.2 execution mode. This module is listed as it can be configured in TPM2.0 execution mode as described in §1.7. P68HAHB8 corresponds to the module configured by default in TPM2.0 execution mode.

Figure 3: Picture of the Cryptographic Module (TSSOP28) – Marking P68HAHB7 & P68HAHB8



Figure 4: Picture of the Cryptographic Module (VQFN32) – Marking P68HAHB7 & P68HAHB8



#### 1.2.3 AHB9

This configuration of the security module implement only the version 2.0 of the Trusted Computing Group (TCG) specification for Trusted Platform Modules (TPM). The current FIPS 140-2 level2 security policy always applies (no mode lock requested) to this security module configuration.

Table 3: Security module configuration

	Module configuration		
Product name / HW version	ST33TPHF20I2C/ ST33HTPH revision A		
Package	TSSOP28 VQFN32		
Part number	ST33HTPH2028AHB9	ST33HTPH2032AHB9	
Marking	P68HAHB9		
FW version	4A.05 / 4A.15 <sup>2</sup>		

Figure 5: Picture of the Cryptographic Module (TSSOP28) – Marking P68HAHB9

<sup>&</sup>lt;sup>2</sup> The default FW version of this configuration is 4A.05 (not part of this validation). To operate with FW version 4A.15, module FW must be first field upgraded from 4A.05 to 4A.15.



<sup>&</sup>lt;sup>1</sup> The default FW version of this configuration is 49.05 (not part of this validation). To operate with FW version 49.15, module FW must be first field upgraded from 49.05 to 49.15.



Figure 6: Picture of the Cryptographic Module (VQFN32) - Marking P68HAHB9



#### 1.2.4 <u>AAFO / AAF1</u>

These configurations of the security module implement both version 1.2 and version 2.0 of the Trusted Computing Group (TCG) specification for Trusted Platform Modules (TPM). Versions are exclusive and security module manufactured will operate in a default mode (TPM1.2 or TPM2.0) depending on the configuration.

The current FIPS 140-2 level2 security policy applies to these security module configurations when the module <u>is irreversibly locked</u> in TPM2.0 mode (cf. §1.7.3 for mode lock recommendations). As a consequence the <u>TPM FW version 1.2 is excluded</u> from the security requirements of FIPS 140-2.

Table 4: Security module configurations

	Module configuration			
Product name / HW version	ST33TPHF2ESPI/ ST33HTPH revision A			
Package	TSSOP28 VQFN32 TSSOP28 VQFN3			
Part number	ST33HTPH2E28 ST33HTPH2E32 AAF0 AAF0		ST33HTPH2E28 AAF1	ST33HTPH2E32 AAF1
Default mode	TPM1.2		TPN	M2.0
Marking	P68HAAF0 P68HAAF1		IAAF1	
FW version	49.00 / 49.14 <sup>1</sup>			

Figure 7: Picture of the Cryptographic Module (TSSOP28) – Marking P68HAAF0 & P68HAAF1




Figure 8: Picture of the Cryptographic Module (VQFN32) – Marking P68HAAF0 & P68HAAF1

life.augmented

<sup>&</sup>lt;sup>1</sup> The default FW version of this configuration is 49.00 (not part of this validation). To operate with FW version 49.14, module FW must be first field upgraded from 49.00 to 49.14.



P68HAAF0 corresponds to the module configured by default in TPM1.2 execution mode. This module is listed as it can be configured in TPM2.0 execution mode as described in §1.7. P68HAAF1 corresponds to the module configured by default in TPM2.0 execution mode.

#### 1.2.5 <u>AAF3</u>

This configuration of the security module implement only the version 2.0 of the Trusted Computing Group (TCG) specification for Trusted Platform Modules (TPM). The current FIPS 140-2 level2 security policy always applies (no mode lock requested) to this security module configuration.

Table 5: Security module configuration

	Module configuration		
Product name / HW version	ST33TPHF20SPI/ ST33HTPH revision A		
Package	TSSOP28 VQFN32		
Part number	ST33HTPH2028AAF3	ST33HTPH2032AAF3	
Marking	P68HAAF3		
FW version	4A.00 / 4A.14 <sup>1</sup>		

Figure 9: Picture of the Cryptographic Module (TSSOP28) - Marking P68HAAF3



Figure 10: Picture of the Cryptographic Module (VQFN32) – Marking P68HAAF3



<sup>&</sup>lt;sup>1</sup> The default FW version of this configuration is 4A.00 (not part of this validation). To operate with FW version 4A.14, module FW must be first field upgraded from 4A.00 to 4A.14



#### 1.2.6 <u>A</u>HD6

These configurations of the security module implement both version 1.2 and version 2.0 of the Trusted Computing Group (TCG) specification for Trusted Platform Modules (TPM). Versions are exclusive and security module manufactured will operate in a default mode (TPM1.2 or TPM2.0) depending on the configuration.

The current FIPS 140-2 level2 security policy applies to these security module configurations when the module <u>is irreversibly locked</u> in TPM2.0 mode (cf. §1.7.3 for mode lock recommendations). As a consequence the <u>TPM FW version 1.2 is excluded</u> from the security requirements of FIPS 140-2.

Table 6: Security module configuration

	Module configuration		
Product name / HW version	ST33TPHF2ESPI/ ST33HTPH revision A		
Package	TSSOP28 VQFN32		
Part number	ST33HTPH2E28AHD6	ST33HTPH2E32AHD6	
Default mode	TPM2.0		
Marking	PEAHD6		
FW version	49.14		

Figure 11: Picture of the Cryptographic Module (TSSOP28) - Marking PEAHD6



Figure 12: Picture of the Cryptographic Module (VQFN32) – Marking PEAHD6



#### 1.2.7 AHD7

This configuration of the security module implement only the version 2.0 of the Trusted Computing Group (TCG) specification for Trusted Platform Modules (TPM). The current FIPS 140-2 level2 security policy always applies (no mode lock requested) to this security module configuration.



**Table 7: Security module configuration** 

	Module configuration		
Product name / HW version	ST33TPHF20SPI/ ST33HTPH revision A		
Package	TSSOP28 VQFN32		
Part number	ST33HTPH2028AHD7	ST33HTPH2032AHD7	
Marking	P0AHD7		
FW version	4A.14		

Figure 13: Picture of the Cryptographic Module (TSSOP28) – Marking P0AHD7



Figure 14: Picture of the Cryptographic Module (VQFN32) – Marking P0AHD7



## 1.3 <u>Pinout description</u>

The pin layouts for the ST33TPHF20SPI are shown in Figure 15 and in Figure 16: VQFN32 Pinout Diagram. The pin layouts for the ST33TPHF20I2C are shown in Figure 17: TSSOP28 Pinout Diagram and Figure 18: VQFN32 Pinout Diagram.

#### 1.3.1 <u>SPI configuration</u>

Figure 15: TSSOP28 Pinout Diagram

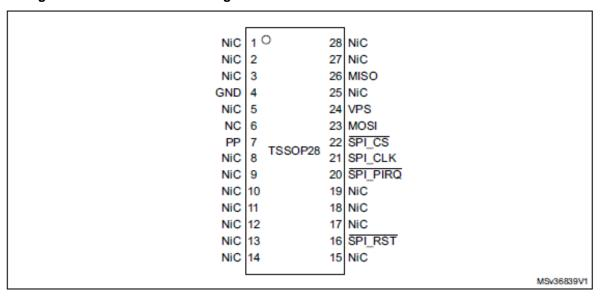
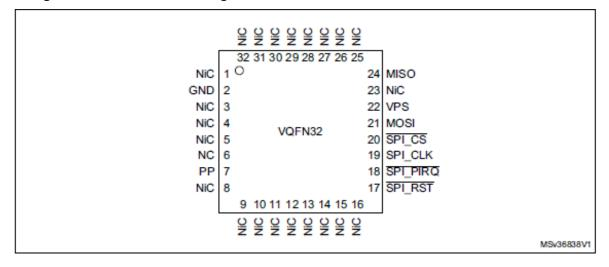


Figure 16: VQFN32 Pinout Diagram



Next table gives a description of the products pins.

Table 8: ST33TPHF20 Pin definition (SPI configuration)

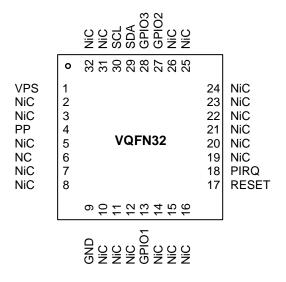
Signal	nal Type Description	
Power		<b>Power supply</b> . This pin must be connected to 1.8V or 3.3V DC
VPS Input power ra		power rail supplied by the motherboard.
GND	Input	GND has to be connected to the main motherboard ground.
SPI_RST	Input	SPI Reset used to re-initialize the device
MISO	Output	SPI Master Input, Slave Output (output from slave)
MOSI	Input	SPI Master Output, Slave Input (output from master)
SPI_CLK	Input	SPI serial clock (output from master)
ODL CC		SPI slave select (active low; output from master)
SPI_PIRQ	Output	SPI IRQ used by TPM to generate an interrupt
		Physical presence, active high, internal pull-down. Used to
PP Input indicate Physical Presence to th		indicate Physical Presence to the TPM.
Not internally connected: not connected to the die		Not internally connected: not connected to the die. May be left
NiC - unconnected but no impact on TPM if co		unconnected but no impact on TPM if connected.
Not Connected: connected to the die but not usa		Not Connected: connected to the die but not usable. May be left
NC - unconnected. Internal pull-down.		unconnected. Internal pull-down.



Figure 17: TSSOP28 Pinout Diagram

SDA	1 0	28	GPIO3
SCL	2	27	GPIO2
NiC	3	26	NiC
NiC	4	25	NiC
NiC	5	24	NiC
NC	6 TOCODOO	23	NiC
PP	$\frac{3}{7}$ TSSOP28	22	NiC
NiC	8	21	NiC
NiC	9	20	PIRQ
VPS	10	19	NiC
GND	11	18	NiC
NiC	12	17	NiC
NiC	13	16	RESET
NiC	14	15	GPIO1

Figure 18: VQFN32 Pinout Diagram



Next table gives a description of the products pins.

Table 9: ST33TPHF20 Pin definition (I<sup>2</sup>C configuration)

Signal	Type	Description	
		<b>Power supply</b> . This pin must be connected to 1.8V or 3.3V	
VPS	Input	DC power rail supplied by the motherboard.	
GND	Input	GND has to be connected to the main motherboard ground.	
RESET	Input	Reset used to re-initialize the device	
SCL	Input	I <sup>2</sup> C serial clock (Open drain with no weak pull-up resistor)	
SDA	Input/Output	I <sup>2</sup> C serial data (Open drain with no weak pull-up resistor)	
PIRQ	Output	IRQ used by TPM to generate an interrupt	
GPIO1	Input/Output	GPIO default to low (not used, reserved for future use)	
GPIO2	Input/Output	GPIO default to low (not used, reserved for future use)	
GPIO3	Input/Output	GPIO default to low (not used, reserved for future use)	
		Physical presence, active high, internal pull-down. Used to	
PP	Input	indicate Physical Presence to the TPM.	
Not internally connected: not connected to the die. May be		Not internally connected: not connected to the die. May be	
NiC	NiC - left unconnected but no impact on TPM if connected.		
		Not Connected: connected to the die but not usable. May be	
NC	-	left unconnected. Internal pull-down.	



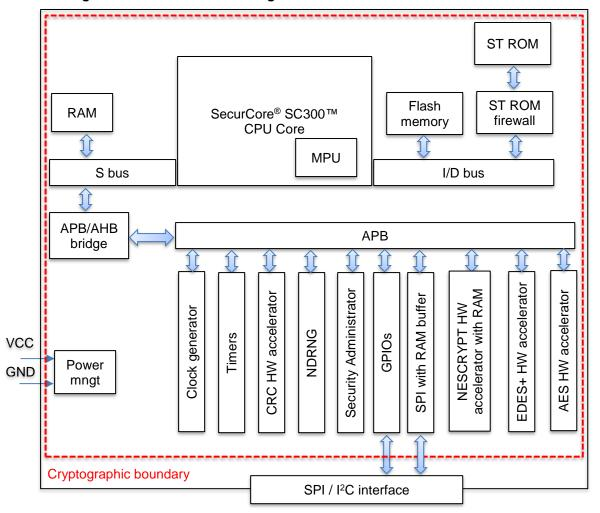
### 1.4 Block diagrams

#### 1.4.1 HW block diagram

A block diagram of the hardware ST33HTPH (with its associated cryptographic boundary) is provided in Figure 19. TPM is composed of:

- A SecurCore<sup>®</sup> SC300<sup>™</sup> CPU core including a MPU (Memory Protection Unit)
- Memories (RAMs, Flash and ROM)
- HW accelerators for CRC (16 and 32-bits) and cryptographic operations (symmetric with EDES+ and AES and asymmetric with NESCRYPT)
- A clock generator and three 16-bit timers
- NDRNG (non-deterministic random bit generator)
- SPI master/slave block
- A security administration block dedicated to chip security configuration and alarms detection
- FW and data stored in the memory areas

Figure 19: ST33HTPH block diagram



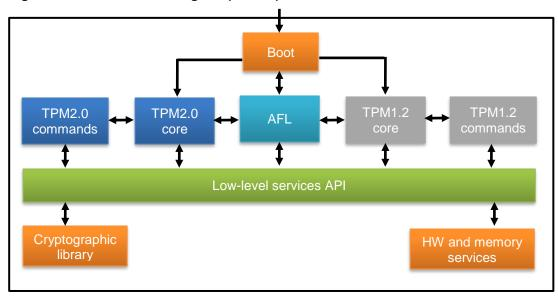


#### 1.4.2 FW block diagrams

Block diagrams of the TPM FW are provided at Figure 20: TPM FW block diagram (TPM2E) and Figure 21: TPM FW block diagram.

#### 1.4.2.1 AAF0/AAF1/AHB3/AHB4/AHB7/AHB8/AHD6

Figure 20: TPM FW block diagram (TPM2E)

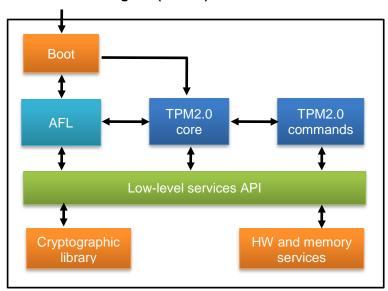


#### TPM FW is composed of:

- Non-upgradable code blocks located in ROM & flash memories (depicted in orange)
  - Boot code
  - Cryptographic library
  - HW and memory low-level services
- Upgradable code blocks via secure field upgrade mechanism (blue and green boxes)
  - Application flash loader (AFL) in charge of TPM field upgrade
  - TPM1.2 core (irreversibly deactivated as indicated in §1.7.1)
  - TPM1.2 commands code (irreversibly deactivated as indicated in §1.7.1)
  - TPM2.0 core
  - TPM2.0 commands code
  - Low-level services API (incl. cryptographic services, memory management, ...)

#### 1.4.2.2 AAF3/AHB9/AHD7

Figure 21: TPM FW block diagram (TPM20)



#### TPM FW is composed of:

- Non-upgradable code blocks located in ROM & flash memories (depicted in orange)
  - Boot code
  - Cryptographic library
  - HW and memory low-level services
- Upgradable code blocks via secure field upgrade mechanism (blue and green boxes)
  - Application flash loader (AFL) in charge of TPM field upgrade
  - TPM2.0 core
  - TPM2.0 commands code
  - Low-level services API



### 1.5 <u>Security levels</u>

The cryptographic module meets the overall requirements applicable to Level 2 security of FIPS 140-2.

**Table 10: Module Security Level Specification** 

Security Requirements Section	Level
Cryptographic Module Specification	2
Cryptographic Module Ports and Interfaces	2
Roles, Services and Authentication	2
Finite State Model	2
Physical Security	3
Operational Environment	N/A
Cryptographic Key Management	2
EMI/EMC	2
Self-Tests	2
Design Assurance	2
Mitigation of Other Attacks	2
Overall	2

#### 1.6 **Cryptographic functions**

The security module supports the following cryptographic algorithms (both approved and nonapproved). Algorithm certificate numbers for each approved algorithm are listed below. All algorithms, keys size or curve lengths listed below are part of services offered by the module.

**Table 11: Approved algorithms** 

CAVP Cert	Algorithm	Standard	Mode / Method	Key lengths, curves or	Use
				moduli	
2342 & 2340	RSA	FIPS 186-4	SHA-256, RSASSA-PKCS-v1.5	2048	Digital signature generation
		FIPS 186-4	SHA-1 <sup>1</sup> , SHA-256, RSASSA-PKCS-v1.5, RSASSA-PSS	1024 <sup>2</sup> , 2048	Digital signature verification
		FIPS 186-4	Appendix C3.1	2048	Key generation
1045 & 1041	CVL RSADP	SP800-56B	RSA decryption primitive	2048	Key transport
C1094 & C1096 &	ECDSA	FIPS 186-4	SHA-256	P-224, P-256	Digital signature generation
C1098 & C1100		FIPS 186-4	SHA-1, SHA-256	P-224, P-256	Digital signature verification
		FIPS 186-4	-	P-224, P-256	Key verification
	ECDSA	FIPS 186-4	Appendix B.4.2	P-224, P-256	Key generation
C1094 & C1096 & C1098 & C1100	HMAC (single call)	FIPS 198-1	SHA-1, SHA-256	160, 256	Message authentication
C1095 & C1097 & C1099 & C1101	HMAC (sequence)	FIPS 198-1	SHA-1, SHA-256	160, 256	Message authentication
C1094 & C1096 & C1098 & C1100	KBKDF	SP 800-108	CTR		Key derivation
1361	DRBG	SP 800-90A	HASH_based		Deterministic random bit generation
4338 & 4336	AES	FIPS 197, SP 800-38A	ECB, CFB128, OFB, CBC, CTR	128, 192, 256	Data encryption/decryption
2345 & 2343	Triple-DES	SP 800-67, SP 800-38A	TECB, TCBC, TCFB64, TOFB, CTR	192	Data encryption/decryption
NA	KTS (AES cert #4338 + HMAC cert #C1094)	SP 800-38F	CFB	128, 256	Key transport
	KTS (AES cert #4338 + HMAC cert #C1096)				

<sup>&</sup>lt;sup>1</sup> Legacy use only



NON-PROPRIETARY DOCUMENT

	KTS (AES cert #4336 + HMAC cert #C1098)				
	KTS (AES cert #4336 + HMAC cert #C1100)				
3539	SHS	FIPS 180-4	SHA-1, SHA-256		Message digest
Vendor affirmation	CKG	SP800-133 (per IG D.12)	Direct generation, Generation		Key generation <sup>1</sup>
	KTS RSA	SP800-56B	KTS-OAEP-basic	2048	Key transport
	KAS SSC	SP 800-56A Rev3	ECC	P-224, P-256	Key agreement scheme – shared secret computation
	KDA	SP800-56C Rev 1			Key derivation

#### Table 12: Allowed algorithms

Algorithm	Caveat	Use
NDRNG	NA	Seed or reseed DRBG 800-90A (with a minimum of 345 bits of entropy). Generate random numbers not dedicated to be used as cryptographic material.

#### Table 13: Non-approved algorithms

Algorithm	Use
RSA (key length = 1024 bits)	Key and digital signature generation
SHA-1	Digital signature generation
ECSchnorr	Digital signature generation and verification
ECDAA	Digital signature generation

#### 1.7 <u>Modes of Operation</u>

This security policy only applies to the security module when TPM operator follows the recommendations from:

- §1.7.1 to set and irreversibility lock the security module in the TPM2.0 mode and exclude the non-compliant mode TPM1.2 that is outside the scope of the evaluation
- §1.7.2 to execute all self-tests required in a FIPS 140-2 approved mode of operation
- §1.7.3 to use the security module in a FIPS 140-2 approved mode of operation

## 1.7.1 <u>Security module configuration</u>

#### 1.7.1.1 AAF0/AHB3/AHB7

These security module configurations implement both TPM1.2 and TPM2.0 specifications and are set to operate by default in TPM1.2 mode. To set and irreversibility lock the security module in the TPM2.0 mode, TPM operator shall:

<sup>&</sup>lt;sup>1</sup> Symmetric keys and seeds used for generating the asymmetric keys are either generated by using KBKDF or DRBG methods. Methods are detailed per CSPs in Table 19: Keys and CSPs list.



- Execute the TPM\_SetMode proprietary command with the following parameters:
  - o mode = 0x01 (TPMLib SET to switch to TPM2.0)
  - o modeLock = 0x01 (TPMLibLock SET to lock the selected mode)
- Reset the TPM

#### 1.7.1.2 AAF1 / AHB4 / AHB8 / AHD6

These security module configurations implement both TPM1.2 and TPM2.0 specifications and are set to operate by default in TPM2.0 mode. To irreversibility lock the security module in the TPM2.0 mode, TPM operator shall:

- Execute the TPM2 SetMode proprietary command with the following parameters:
  - o mode = 0x01 (TPMLib SET to maintain the module in TPM2.0 mode)
  - modeLock = 0x01 (TPMLibLock SET to lock the selected mode)
- Reset the TPM

#### 1.7.1.3 AAF3/AHB9/AHD7

No action requested for these security modules configurations.

#### 1.7.2 Approved modes of operation

TPM supports 2 sequential approved modes of operation.

#### 1.7.2.1 Approved mode 1

This mode is the default mode when TPM starts. This mode is limited to a subset of TPM services.

Table 14: Approved mode 1

Properties	Description
Definition	Transient mode of operation when TPM is power-up and before TPM2_SelfTest(full=YES) execution
Configuration	No configuration required
Services available	List of available services is indicated in last column of Table 20: Command support table.
Algorithms used	SHA / HMAC / AES / DRBG / KDF / TDES
CSPs used	List of CSPs that might be accessed in this mode is indicated in Table 20: Command support table.
Self-tests	SHS / HMAC / AES / DRBG / KDF / TDES / HW integrity / FW integrity / NDRNG

#### 1.7.2.2 Approved mode 2

This mode is the full FIPS approved mode of operation.

Table 15: Approved mode 2

Properties	Description
Definition	Full approved mode of operation
Configuration	TPM2_SelfTest(full=YES) execution
Services available	All services



Algorithms used	All supported algorithms (cf. §1.6)
CSPs used	All CSPs
Self-tests	SHS / HMAC / AES / DRBG / KDF / TDES / RSA / ECDH / ECDSA / HW integrity / FW integrity / NDRNG

#### 1.7.3 FIPS mode recommendations

To use the TPM in a FIPS approved mode of operation (valid for mode1 and mode2), the TPM operator **shall**:

- Use an encryption session for the commands that inputs/outputs CSPs (List is indicated at §3.3.1). For commands without authorization, encryptedSalt used in TPM\_StartAuthSession on encryption session creation must be different from the empty buffer.
- Use an approved symmetric algorithm (AES) for encryption sessions
- Use authorization session based on HMAC or policy (no password allowed, cf. §2.2.1).
- Duplicate only objects with encryptedDuplication attribute set.
- Not use FIPS 140-2 non-approved algorithms:
  - SHA-1 for RSA digital signature generation
  - o EC Schnorr for ECC digital signature generation
  - ECDAA for ECC digital signature generation

For the following services:

- TPM2\_Sign, TPM2\_Certify, TPM2\_CertifyCreation, TPM2\_Quote, TPM2\_GetSessionAuditDigest, TPM2\_GetCommandAuditDigest, TPM2\_GetTime, TPM2\_NV\_Certify, TPM2\_Commit
- Not use TPM2\_LoadExternal service to load TDES keys into the TPM.
- Limit number of encryptions with a same TDES key to a maximum of 2<sup>16</sup> encryptions.
- Use a policy including TPM2\_PolicyAuthValue as a minimum in the policy sequence in case authorization is ensured by policy (authorization by policy must be at least as secure as authorization by HMAC).
- Use TPM2\_HierarchyChangeAuth after first TPM init or after each TPM2\_Clear to set the authorization value for the endorsement, platform, owner and lockout hierarchies.
- Use TPM2 CreatePrimary command only for RSA and ECC key with default template.

If operator does not strictly follow the FIPS approved mode recommendations (ex: use of XOR instead of AES in encryption session), TPM is considered as being in a FIPS non-approved mode of operation.

To use the TPM in a FIPS approved mode if it was previously used in a FIPS non-approved mode, the operator shall:

 Zeroize all data listed in Table 19: Keys and CSPs list that could potentially be reused as CSPs in FIPS approved mode

To use the TPM in a FIPS non-approved mode if it was previously used in a FIPS approved mode, the operator shall:

 Zeroize all CSPs listed in Table 19: Keys and CSPs list that could potentially be used by FIPS non-approved algorithms in FIPS approved mode

#### 1.7.4 Limited and error modes

TPM may reach specific states depending on sequence of operation that occurred.



#### 1.7.4.1 Shutdown mode

The shutdown mode is an infinite HW reset loop that may be exit only by a power-off/poweron sequence. This state is entered when TPM detects that a FW integrity check failed during the TPM boot sequence.

#### 1.7.4.2 Failure mode

Failure mode is a state of TPM that restricts the commands that can be executed to TPM2\_GetCapability / TPM2\_GetTestResult. TPM answers to all other commands with a specific error code: TPM\_RC\_FAILURE (0x101). This state is entered when one (except FW integrity test) of the self-tests fails.

#### 1.7.4.3 Reduced mode

The reduced mode is a specific state of the field upgrade mode (refer to §6) that can be reached if the on-going field upgrade procedure failed due to an error detected in the field upgrade commands received. In reduced mode, only a subset of commands might be executed: TPM2\_FieldUpgradeStart / TPM2\_FieldUpgradeData / TPM2\_GetCapability / TPM2 GetTestResult / TPM2 SelfTest. TPM answers to all other commands with the error TPM\_RC\_COMMAND\_CODE (0x143). Reduced mode can be exited in case of the reception of a successful TPM2 FieldUpgradeStart command that reloads the previous installed firmware.

#### 1.8 Ports and interfaces

The physical port of the security module is the SPI bus or I<sup>2</sup>C Bus. The logical interfaces and their mapping to physical ports of the module are described below:

Table 16: Ports and interfaces

Logical interface	Description	Physical port
Control Input Interface	Control Input commands issued to the security module	SPI: SPI_CS / SPI_CLK / MOSI / SPI_RST / PP I <sup>2</sup> C: SCL / SDA / RESET / PP
Status Output Interface	Status data output by the chip	SPI: SPI_CS / SPI_CLK / MISO / SPI_PIRQ  I <sup>2</sup> C: SCL / SDA / PIRQ
Data Input Interface	Data provided to the chip as part of the data processing commands	SPI: SPI_CS / SPI_CLK / MOSI  I <sup>2</sup> C: SCL / SDA
Data Output Interface	Data output by the chip as part of the data processing command	SPI: SPI_CS / SPI_CLK / MISO  I <sup>2</sup> C: SCL / SDA
Power interface	Power interface of the chip	VPS / GND

Here are some details concerning the ports and interfaces of TPM:

- 1. The module does not include a maintenance interface.
- Control and data inputs are multiplexed over the same physical interface. Control and data are distinguished by properly parsing input TPM command parameters according to input structures description, indicated for each command in [TPM2.0 Part3 r1.16]1.
- Status and data output are multiplexed over the same physical interface. Status and data are distinguished by properly setting output TPM response parameters according to output structures description, indicated for each command in [TPM2.0 Part3 r1.16].



- 4. The logical state machine and the command structure parsing of the module prevent from using input data externally from the "data input path" and prevent from outputting data externally from the "data output path".
- 5. While performing key generation or key zeroization (no manual key entry on TPM), the output data path is logically disconnected while the output status path remains connected to report any possible failure during command processing. Generally, the output data path is only connected when TPM outputs response containing data.
- 6. Plaintext data can be output through usage of:
  - TPM2\_Unseal, TPM2\_RSA\_Decrypt, TPM2\_EncryptDecrypt

To prevent inadvertent release of the plaintext data, command performs:

- · Check of command input structure
- · Check of command authorization
- Decryption of the input blob with private part of specified key

However an encryption session might be used with these commands to avoid releasing plaintext data.

7. The logical state machine and command structure of the module guarantees the inhibition of all data output via the data output interface whenever an error state exists and while doing self-tests.



#### 2 IDENTIFICATION AND AUTHENTICATION POLICY

This chapter gives details about the roles managed by TPM.

#### 2.1 Roles

Services proposed by TPM are accessible under different roles. Next table defines the different roles supported by the TPM.

Table 17: Roles

Role	Description	Type of authentication	Authentication data
Crypto officer (CO)	Role that requires knowledge of the authValue or authPolicy associated to one of the hierarchy (incl. lockout).	Role based	256-bit secret data (authValue and/or authPolicy)
User (U)	Role that requires knowledge of the authValue or authPolicy associated to one object or NV index.	Role based	160-bit or 256-bit secret data (authValue and/or authPolicy). Authorization depends on userWithAuth object attribute.
Admin (A)	The object Administrator controls the certification of an object (TPM2_Certify and TPM2_ActivateCredential) and controls changing of the authValue of an object (TPM2_ObjectChangeAuth).	Role based	160-bit or 256-bit secret data (authValue and/or authPolicy). Authorization depends on adminWithPolicy object attribute.
DUP (D)	This authorization role is only used for TPM2_Duplicate(). If duplication is allowed, authorization must always be provided by a policy session and the authPolicy equation of the object must contain a command that sets the policy command code to TPM_CC_Duplicate.	Role based	160-bit or 256-bit secret data (authPolicy).

Some commands can also be executed without any authorization role. Those commands are marked as NA in the service list table (Table 20: Command support table).

The security module does NOT provide a Maintenance Role or Maintenance Interface and does NOT support concurrent operators.

Roles are implicitly selected by TPM operator on command execution (cf. Table 20 for correspondence between service and supported role) by proving knowledge of the authorization value or knowledge of the policy sequence (nature of authorization session indicates the type of authorization) that are associated with the object the command is operating on.

An operator might switch from one role to another by executing commands requiring different roles and proving knowledge of the authorization value or policy sequence of objects the role is associated to.

#### 2.2 <u>Authentication</u>

#### 2.2.1 <u>Description</u>

In FIPS approved mode of operation, TPM uses a mechanism for authorization that consists in:

- 1. Opening an authorization session that may be of the following types:
  - a. HMAC
  - b. Policy



- 2. Executing the expected policy commands sequence in case of policy authorization session (defined policy must follow recommendations listed in §1.7.3).
- Do the comparison between reference value and computed value. If both match, command execution is authorized.

More details on HMAC and policy sessions can be found in §19 of [TPM2.0 Part1 r1.16].

#### 2.2.2 Authorization strength

As minimum value of authorization or policy values might be 160-bit random values (based on unbiased distribution of '0' and '1'), the probability for an attacker to guess the authorization data is:

$$\frac{1}{2^{160}} = 6.84 * 10^{-49}$$

This value is then higher than the minimum of 1\*10-6 required by [FIPS140-2].

The number of attempts per minute that an attacker can make is limited by the DAM (Dictionary Attack Mechanism). DAM consists in counting the number of failed authentication. When this counter reaches a pre-defined threshold, a lockout period is started. During this period, no authorized command execution is allowed and a specific error is returned in TPM response until period expires. Next table indicates the threshold values and the lockout durations:

Table 18: DAM lockout durations

Failed authentication counter	>31
Lockout period (in seconds)	7200

This table indicates that an attacker can do a maximum (during the first minute) of 32 trials per minute before DAM being active. As a result the probability per minute that a random attempt will lead to a successful authorization matches FIPS requirements. Value is equal to:

$$32 * \frac{1}{2^{160}} = 2.19 * 10^{-47}$$

This value is then higher than the minimum of 1\*10<sup>-5</sup> required by [FIPS140-2].

NB: commands handling (reception, processing and response sending) is negligible compared to the lockout periods and not taken into account in the above computation.

NB2: DAM parameters might be changed by using TPM2\_DictionnaryAttackParameters command. However to operate in a FIPS approved mode, they shall not be changed in order not to decrease the authorization strength computed above.

#### 2.2.3 Authorization protection

By following recommendations to operate in FIPS mode of operation, authorization data associated to objects, NV indexes or hierarchies are never output from TPM in plaintext form and thus are protected from unauthorized disclosure.

Authorization can be changed via the following services:

- TPM2\_ObjectChangeAuth
- TPM2 HierarchyChangeAuth
- TPM2\_NV\_ChangeAuth

As indicated in Table 20, roles that imply authentication are associated with these services meaning that authentication are protected against unauthorized modification and substitution.

TPM authorization mechanism (HMAC or policy digest comparison) does not provide any information about authentication data or policy sequence. Authentication indicates pass (command executed) or fail (command not executed) and does not provide feedback that could weaken the strength of authentication.



## 3 ACCESS CONTROL POLICY

This chapter gives details about the services, keys and CSPs that the TPM manages.

## 3.1 <u>List of Keys and CSPs</u>

Table 19: Keys and CSPs list

Keys/CSPs		Description	Zeroized			
Index	Name					
	Hierarchies					
1	nullSeed	32 bytes primary seed values resp. for NULL, platform, endorsement and storage hierarchies.	TPM reset			
2	ppSeed	NullSeed is a random value generated by HDRBG at each TPM power-up.  PpSeed / epSeed / spSeed are random values generated by HDRBG at first TPM power-up.	TPM2_Change PPS			
3	epSeed	They are used as keys for:  KDFa to derive seedValue and sensitive during object creation (cf. [TPM2.0 Part1 r1.16] §27.6.4)	TPM2_Change EPS			
4	spSeed	KDFa to generate a symmetric encryption key used in TPM2B_PRIVATE structure en/decryption.      KDFa to generate HMAC key used in TPM2B_PRIVATE integrity protection generation or verification	TPM2_Clear			
		They are used as seeds for:  DRBG to generate random as input to prime numbers (RSA) and private key generation (ECC)	T F WIZ_Clear			
5	nullProof	32 bytes secret values resp. for NULL, platform, endorsement and storage hierarchies.  NullProof is a random value generated by HDRBG at each TPM power-up.	TPM reset			
6	phProof	PhProof / ehProof / shProof are random values generated by HDRBG at first TPM power-up.	TPM2_Change PPS			
7	ehProof	They are used as keys for:  • KDFa to generate context encryption key and IV (cf. [TPM2.0 Part1 r1.16] §30.3.1)	TPM2_Clear			
8	shProof	<ul> <li>HMAC to compute context blob integrity (cf. [TPM2.0 Part1 r1.16] §30.3.2)</li> <li>HMAC to compute/verify tickets</li> <li>shProof is used also as key for:</li> <li>KDFa to generate obfuscation value used in attestation commands (cf. [TPM2.0 Part1 r1.16] §36.7)</li> </ul>	TPM2_Clear			
9	platformAuth	32 bytes authorization data (authValue) used in authorization session based resp. on platform, endorsement, and storage or lockout hierarchy authorization.	TPM2_Startup			
10	endorsementAuth	PlatformAuth is set to 0 at each TPM2_Startup (CLEAR).  EndorsementAuth / ownerAuth / lockoutAuth are set to 0 at first TPM power-up.  Primary auth values can be changed with command  TPM2_HierarchyChangeAuth.	TPM2_Clear / TPM2_Change EPS			
11	ownerAuth	They are used as keys for:	TPM2_Clear			
12	lockoutAuth	<ul> <li>HMAC authorization in case of unsalted and unbound session</li> <li>KDFa to generate session key used in HMAC authorization in case of bound session</li> <li>They are used as part of keys for:</li> <li>HMAC authorization in case of salted or bound session (key is</li> </ul>	TPM2_Clear			
		concatenation of sessionKey and authValue)     KDFa to generate session key used in HMAC authorization in case of salted and bound session (key is concatenation of authValue and salt)				



13   piatformPolicy   32 bytes authorization data (authPolicy) used in authorization session based resp. on platform, endorsement, storage or lockout hierarchy policy.			They are used as reference values for comparison in case of password authorization session.	
endorsementPolicy	13	platformPolicy	resp. on platform, endorsement, storage or lockout hierarchy policy.	
They are used as reference values for a comparison in case of policy session.  TPM2_Clear  Objects  TPM2_Clear  Objects  17	14	endorsementPolicy	endorsementPolicy / ownerPolicy / lockoutPolicy are set to 0 at first TPM power-up.	TPM2_Change
TPM2_Clear	15	ownerPolicy		TPM2_Clear
authValue   0 to 32 bytes authorization data defined during object creation (TPM2_Create/TPM2_Create/TPM2_Create/Timary) used to authorize commands based on this object.   Value can be changed with command TPM2_Object(ChangeAuth.   It is used as:   • HMAC and/or KDFa keys or part of keys in authorization session based on HMAC or password (usage is the same than for CSPs 9/10/11/12)   • Secret value extended into policyDigest on TPM2_PolicySecret command   TPM2_Change EPS (platform)   TPM2_Creater CPM2_Creater DPM2_Creater DPM2_DPM1_11_6[] \$27.6.4]   Transient value only available during object creation (cf. [TPM2_O Part1_11_6] \$27.6.4]   Transient value only available during object DPM2_DPM2_DPM1_11_6[] \$27.6.4]   Transient value only available during object DPM2_DPM2_DPM1_11_6[] \$27.6.4]   Transient value only available during object DPM2_DPM2_DPM1_11_6[] \$27.6.4]   Transient value only available during object DPM2_DPM2_DPM2_DPM2_DPM2_DPM2_DPM2_DPM2_	16	lockoutPolicy		TPM2_Clear
TPM2_Create/TPM2_CreatePrimary) used to authorize commands based on this object.   Value can be changed with command TPM2_ObjectChangeAuth.   TPM2_Change PPS (platform)			Objects	
It is used as:  HMAC and/or KDFa keys or part of keys in authorization session based on HMAC or password (usage is the same than for CSPs 9/10/11/12)  Secret value extended into policyDigest on TPM2_PolicySecret command  18 authPolicy  O to 32 bytes authorization data defined during object creation (TPM2_Create/PfM2_Create/Primary) used to authorize commands based on this object. It is used as reference value for a comparison in case of policy session  TPM2_Clange PPS (platform)  TPM2_Change PPS (platform)  TPM2_Deart Int 11 (platform)  TPM2_Deart Int 11 (platform)  TPM2_Change PPS (platform)  TPM2_Clange PPS (platform)  TPM2_Change PPS (	17	authValue	(TPM2_Create/TPM2_CreatePrimary) used to authorize commands based on this object.	(owner & endorsement)
HMAC or password (usage is the same than for CSPs 9/10/11/12)  • Secret value extended into policyDigest on TPM2_PolicySecret command  18 authPolicy  O to 32 bytes authorization data defined during object creation (TPM2_Create/TPM2_Create/Frmary) used to authorize commands based on this object.  It is used as reference value for a comparison in case of policy session  TPM2_Change EPS (platform)  Transient value only available during object creation (cf. [TPM2_O Part Irl.16] §27.6.4)  20 seedValue  32 bytes generated from seed (CSP 19) or one of the primary seeds (CSP 1/2/3/4) through use of KDFa. Set to 0 for asymmetric keys that are not used as storage key.  It is used (when not set to 0) as:  • Data in SHA computation to generate object's unique value (HMAC and symmetric key creation)  • Key in KDFa to generate a symmetric encryption key used in TPM2_Change EPS (platform)  TPM2_Chang				PPS (platform)
(CYPM2_Create/TPM2_CreatePrimary) used to authorize commands based on this object.  It is used as reference value for a comparison in case of policy session  TPM2_Change EPS (platform)  TPM2_Change EPS (endorsement)  19 seed  32 random bytes generated by HDRBG if object parent is not a hierarchy (if hierarchy, primary seed is used, cf. CSPs 1/2/3/4).  It is used as key for:  KDFa to generate seedValue and sensitive during object creation (cf. [TPM2.0 Part1 r1.16] §27.6.4)  20 seedValue  32 bytes generated from seed (CSP 19) or one of the primary seeds (CSP 1/2/3/4) through use of KDFa. Set to 0 for asymmetric keys that are not used as storage key.  It is used (when not set to 0) as:  Data in SHA computation to generate object's unique value (HMAC and symmetric key creation)  Key in KDFa to generate a symmetric encryption key used in TPM2_Change EPS (platform)  FM2_Change EPS  (endorsement)  TPM2_Change EPS  (fondorsement)  TPM2_Change EPS  (endorsement)  TPM3_Change EPS  (end			HMAC or password (usage is the same than for CSPs 9/10/11/12)	EPS
PPS (platform) TPM2_Change EPS (endorsement)  19 seed 32 random bytes generated by HDRBG if object parent is not a hierarchy (if hierarchy, primary seed is used, cf. CSPs 1/2/3/4).  It is used as key for:  KDFa to generate seedValue and sensitive during object creation (cf. [TPM2.0 Part1 r1.16] §27.6.4)  20 seedValue 32 bytes generated from seed (CSP 19) or one of the primary seeds (CSP 1/2/3/4) through use of KDFa. Set to 0 for asymmetric keys that are not used as storage key.  It is used (when not set to 0) as:  Data in SHA computation to generate object's unique value (HMAC and symmetric key creation)  Key in KDFa to generate a symmetric encryption key used in TPM2_Change PPS (platform)  TPM2_Change EPS (endorsement)  Transient value only available during command  processing  Transient value only available during command  Transient value only available during command  processing  Transient value only available during command  Transient value only available during command  processing	18	authPolicy	(TPM2_Create/TPM2_CreatePrimary) used to authorize commands based on	(owner &
hierarchy, primary seed is used, cf. CSPs 1/2/3/4).  It is used as key for:  KDFa to generate seedValue and sensitive during object creation (cf. [TPM2.0 Part1 r1.16] §27.6.4)  20 seedValue  32 bytes generated from seed (CSP 19) or one of the primary seeds (CSP 1/2/3/4) through use of KDFa. Set to 0 for asymmetric keys that are not used as storage key.  It is used (when not set to 0) as:  Data in SHA computation to generate object's unique value (HMAC and symmetric key creation)  Key in KDFa to generate a symmetric encryption key used in TPM2_Change PPS (platform)  TPM2_Change EPS  (endorsement)  16 bytes generated from derivation of seedValue through KDFa usage.  It is used as key for:  Symmetric en/decryption of TPM2B_PRIVATE structure  22 hmacKey  32 bytes generated from derivation of seedValue through KDFa usage.  It is used as key for:  Transient value only available during command processing			It is used as reference value for a comparison in case of policy session	PPS (platform)  TPM2_Change EPS
1/2/3/4) through use of KDFa. Set to 0 for asymmetric keys that are not used as storage key.  It is used (when not set to 0) as:  Data in SHA computation to generate object's unique value (HMAC and symmetric key creation)  Key in KDFa to generate a symmetric encryption key used in TPM2_Change PPS (platform)  Key in KDFa to generate HMAC key used in TPM2B_PRIVATE integrity protection generation or verification  TPM2_Change PPS (platform)  TPM2_Cha	19	seed	hierarchy, primary seed is used, cf. CSPs 1/2/3/4).  It is used as key for:  KDFa to generate seedValue and sensitive during object creation (cf.	only available during object
symmetric key creation)  Key in KDFa to generate a symmetric encryption key used in TPM2B_PRIVATE structure en/decryption.  Key in KDFa to generate HMAC key used in TPM2B_PRIVATE integrity protection generation or verification  16 bytes generated from derivation of seedValue through KDFa usage.  It is used as key for:  Symmetric en/decryption of TPM2B_PRIVATE structure  Transient value only available during command processing  Transient value only available during command processing  Transient value only available during command processing	20	seedValue	1/2/3/4) through use of KDFa. Set to 0 for asymmetric keys that are not used as storage key.	(owner &
TPM2B_PRIVATE structure en/decryption.  • Key in KDFa to generate HMAC key used in TPM2B_PRIVATE integrity protection generation or verification  21 symKey  16 bytes generated from derivation of seedValue through KDFa usage.  It is used as key for:  • Symmetric en/decryption of TPM2B_PRIVATE structure  22 hmacKey  32 bytes generated from derivation of seedValue through KDFa usage.  It is used as key for:  32 bytes generated from derivation of seedValue through KDFa usage.  It is used as key for:  Transient value only available during command				
Key in KDFa to generate HMAC key used in TPM2B_PRIVATE integrity protection generation or verification    SymKey				EPS
It is used as key for:  Symmetric en/decryption of TPM2B_PRIVATE structure  Processing  22 hmacKey  32 bytes generated from derivation of seedValue through KDFa usage.  It is used as key for:  Transient value only available during command				(endorsement)
22 hmacKey 32 bytes generated from derivation of seedValue through KDFa usage.  It is used as key for:  Transient value only available during command	21	symKey	It is used as key for:	only available during command
It is used as key for:  Only available during command				
	22	hmacKey		only available during command



		HMAC used in TPM2B_PRIVATE integrity protection generation or verification	
23	sensitive	Object sensitive part that might be passed as encrypted parameter to TPM2_Create command or generated with KDFa from seed or primary seed (if sensitiveDataOrigin attribute is set) in case object is a symmetric key or a HMAC key. For RSA or ECC key, sensitive corresponds to the private key.  Depending on object's nature, sensitive is used as key for:  • en/decryption (RSA, AES, TDES)  • signature generation (RSA, ECDSA, HMAC)  • secret value exchange (ECDH)  Available key lengths correspond to the ones listed in Table 11: Approved algorithms (Key nature and length are selected by user thanks to the interface of the keys creation commands).	TPM2_Clear (owner & endorsement) TPM2_Change PPS (platform) TPM2_Change EPS (endorsement)
		NV Indexes	
24	authValue	0 to 32 bytes authorization data defined during NV index creation (TPM2_DefineSpace) used to authorize commands based on this object.  Value can be changed with command TPM2_NV_ChangeAuth.  It is used as:	TPM2_NV_Und efineSpace
		<ul> <li>HMAC and/or KDFa keys or part of keys in authorization session based on HMAC or password.</li> <li>Secret value extended into policyDigest on TPM2_PolicySecret command</li> </ul>	TPM2_NV_Und efineSpaceSpec ial
25	authPolicy	0 to 32 bytes authorization data defined during object creation     (TPM2_DefineSpace) used to authorize commands based on this object.	TPM2_NV_Und efineSpace
		It is used as reference value for a comparison in case of policy session	/ TPM2_NV_Und efineSpaceSpec ial
		Sessions	
26	salt	Value passed encrypted (with a loaded decrypt key) to TPM2_StartAuthSession.  It is used as:  Part of KDFa key to generate the sessionKey (cf. [TPM2.0 Part1 r1.16] §19.6)	Transient value only available during TPM2_StartAut hSession processing
27	sessionKey	Key generated by KDFa (cf. [TPM2.0 Part1 r1.16] §19.6) and whose value depends on salt and bind parameters of TPM2_StartAuthSession command (size depends on symmetric algorithm used).  It is used as:  HMAC key used to generate and verify command authorization  Part of KDFa key used to generate encryption key and IV of encryption-based session	TPM2_FlushCo ntext
28	encryption key and IV of encryption-based session	Symmetric key and IV generated by KDFa (cf. [TPM2.0 Part1 r1.16] §21.3) from sessionKey and object's authValue.  It is used as key and IV for:  Symmetric en/decryption of first parameter of command/response if parameter structure is of type TPM2B_	TPM2_FlushCo ntext
		Context	
29	contextKey	16 bytes randomly generated by HDRBG at each TPM reset.  It is used as:  1st part of key used in KDFa to generate a symmetric encryption key and IV used in context blob en/decryption.	TPM reset



30	symKey, IV	2*16 bytes derived from the concatenation of contextKey and one of the proof (CSP 5, 6, 7, 8). It is used as key and IV for:  • Symmetric en/decryption of context blob	Transient value only available during TPM2_ContextS ave / TPM2_ContextL oad processing
		Duplication	
31	inner symKey	Symmetric key passed as input to duplication commands or generated by HDRBG (size depends on symmetric algorithm used).  It is used as:  Symmetric en/decryption key to protect TPM2B_PRIVATE output structure	
32	seed	32 bytes value randomly generated by HDRBG if new parent is a RSA key or via KDFe if new parent is an ECC key.  It is used as key for:  KDFa to generate a symmetric en/decryption key for outer protection  KDFa to generate a HMAC key for outer integrity protection	Transient value only available during command processing
33	outer symKey	Symmetric key generated via KDFa from seed. It is used as key for:     Symmetric en/decryption key for outer protection of TPM2B_PRIVATE output structure	
34	outer hmacKey	HMAC key generated via KDFa from seed. It is used as key for:     HMAC integrity key for outer protection of TPM2B_PRIVATE output structure	
		Credential	
35	seed	32 bytes value randomly generated by HDRBG if new parent is a RSA key or via KDFe if new parent is an ECC key.  It is used as key for:  KDFa to generate a symmetric en/decryption key for outer protection  KDFa to generate a HMAC key for outer integrity protection	Transient value only available
36	symKey	Symmetric key generated via KDFa from seed. It is used as key for:  Symmetric en/decryption key for outer protection of credentialBlob	during command processing
37	hmacKey	HMAC key generated via KDFa from seed. It is used as key for:  HMAC integrity key for outer protection of credentialBlob	
		DRBG	
38	DRBG state	Internal state (V and C secret values) of the HDRBG (based on SHA256) stored in RAM.	TPM2_Clear
		ECC	
39	commitNonce	32 bytes value randomly generated by HDRBG at each TPM2_Startup (CLEAR).  It is used as key for:  KDFa to generate an ECC ephemeral private key used in TPM2_EC_Ephemeral command / TPM2_ZGen_2Phase	
40	ephemeral key – derived from commitNonce	ECC private key (size depends on curve selected) generated with KDFa from commitNonce. It is used as ephemeral private key in:  TPM2_Ephemeral command (scalar multiplication) to generate the associated ephemeral public key  TPM2_Zgen_2Phase (ECDH scheme) to generate outZ2 (output point)	Transient value only available during command processing
41	ephemeral key	ECC private key (size depends on curve selected) generated with HDRBG. It is used as ephemeral private key in:  TPM2_ECDH_KeyGen command (ECDH scheme) to generate zPoint (output point)	



	Primary keys						
42	Endorsement key - RSA primes	2 primes of 1024 bits used to construct EK if parameters in TPM2_CreatePrimary command match the default EK RSA template.  Generated by FIPS140-2 compliant HSM.	TPM2_Change EPS				
43	Endorsement key - ECC private key	ECC 256 bits private key used to construct EK if parameters in TPM2_CreatePrimary command match the default EK ECC template.  Generated by FIPS140-2 compliant HSM.	TPM2_Change EPS				
		Field upgrade keys					
44	Field upgrade verification key	2048 bits permanent RSA key unique per TPM product line. Only public part of the key is stored in the TPM (modulus, exponent).	No (public key)				
		Transient DRBG					
47	Transient DRBG state	Internal state (V and C secret values) of a HDRBG instance (based on SHA256) stored in RAM. HDRBG is instantiated from primary seeds and used only in TPM2_CreatePrimary to generate prime numbers for primary RSA keys.	Transient DRBG state cleared at the end of random numbers generation				
	DRBG input seed						
48	DRBG input seed	48-bytes value output from a NDRNG.	Transient value				



### 3.2 <u>Services</u>

Next table lists all services supported by the TPM and indicates for each service, the role that can use this service and the keys/CSPs that can be accessed.

## 3.2.1 <u>Services list</u>

**Table 20: Command support table** 

Servi	ces	Role	Keys and CSP access  W = write, O = output, Z = zeroize  C = used as key in cryptographic operation  R = read (and not used as C)	Authorized in limited approved mode
Start	-ир			
1	_TPM_Init	NA	W (first boot only): 2, 3, 4, 6, 7, 8, 10, 11, 12, 14, 15, 16 W: 29, 38, 48	Х
2	TPM2_Startup	NA	W: 1, 5, 9, 13, 39	Х
3	TPM2_Shutdown	NA	-	Х
Testi	ng	l		-L
4	TPM2_SelfTest	NA	-	Х
5	TPM2_IncrementalSelfTest	NA	-	Х
6	TPM2_GetTestResult	NA	-	Х
Sess	ion commands	I		L
7	TPM2_StartAuthSession	NA	W: 26, 27, 38, 48 C: 9, 10, 11, 12, 17, 24, 26, 28, 38, 48	
8	TPM2_PolicyRestart	NA	-	
Obje	cts commands	•		
9	TPM2_Create	U	R: 18 W: 19, 20, 21, 22, 23, 28, 38, 48 C: 17, 19, 20, 21, 22, 27, 28, 38, 48 O: 20, 23	
10	TPM2_Load	U	R: 18 W: 17, 18, 20, 21, 22, 23, 28, 38, 48 C: 17, 19, 20, 21, 22, 27, 28, 38, 48	
11	TPM2_LoadExternal	NA	W: 17, 18, 20, 21, 22, 23, 28, 38, 48 C: 17, 19, 20, 21, 22, 27, 28, 38, 48	Х
12	TPM2_ReadPublic	NA	R: 23 W: 28 C: 28	Х
13	TPM2_ActivateCredential	A, U	R: 18, 23, 35 W: 28, 36, 37, 38, 48 C: 27, 28, 35, 36, 37, 38, 48	
14	TPM2_MakeCredential	NA	R: 23 W: 28, 35, 36, 37 C: 28, 36, 37 O: 35	
15	TPM2_Unseal	U	R: 18, 23 W: 28, 38, 48 C: 27, 28, 38, 48 O: 23	



Servi	ces	Role	Keys and CSP access  W = write, O = output, Z = zeroize  C = used as key in cryptographic operation  R = read (and not used as C)	Authorized in limited approved mode
16	TPM2_ObjectChangeAuth	A	R: 18 W: 17, 28, 38, 48 C: 27, 28, 38, 48	
Dupli	cation commands	1		
17	TPM2_Duplicate	D	R: 18 W: 28, 31, 32, 33, 34, 38, 48 C: 27, 28, 31, 32, 33, 34, 38, 48 O: 23, 31, 32	
18	TPM2_Rewrap	U	R: 18, 32 W: 28, 31, 32, 33, 34, 38, 48 C: 27, 28, 31, 32, 33, 34, 38, 48 O: 23, 31, 32	
19	TPM2_Import	U	R: 18, 32 W: 28, 31, 33, 34, 38, 48 C: 27, 28, 31, 32, 33, 34, 38, 48 O: 23	
Asym	nmetric primitives			
20	TPM2_RSA_Encrypt	NA	C: 28	
21	TPM2_RSA_Decrypt	U	R: 18 W: 28, 38, 48 C: 23, 27, 28, 38, 48	
22	TPM2_ECDH_KeyGen	NA	W : 28, 41 C : 28, 41	
23	TPM2_ECDH_ZGen	U	R: 18 W: 28, 38, 48 C: 23, 27, 28, 38, 48	
24	TPM2_ECC_Parameters	NA	-	Х
25	TPM2_ZGen_2Phase	U	R: 18 W: 28, 38, 48 C: 23, 27, 28, 38, 40, 48	
Symr	netric primitives			
26	TPM2_EncryptDecrypt	U	R: 18 W: 28, 38, 48 C: 23, 27, 28, 38, 48	
27	TPM2_Hash	NA	W: 28 C: 28	
28	TPM2_HMAC	U	R: 18 W: 28, 38, 48 C: 23, 27, 28, 38, 48	
Rand	om number generator			
29	TPM2_GetRandom	NA	C: 28, 38, 48	Х
30	TPM2_StirRandom	NA	W : 28, 38, 48 C: 28	Х
Hash	/HMAC/Event sequences			



Servic	ces	Role	Keys and CSP access  W = write, O = output, Z = zeroize  C = used as key in cryptographic operation  R = read (and not used as C)	Authorized in limited approved mode
31	TPM2_HMAC_Start	U	R: 18 W: 17, 28, 38, 48 C: 23, 27, 28, 38, 48	
32	TPM2_HashSequenceStart	NA	W: 17, 28 C: 28	Х
33	TPM2_SequenceUpdate	U	R: 18 W: 28, 38, 48 C: 23, 27, 28, 38, 48	
34	TPM2_SequenceComplete	U	R: 18 W: 28, 38, 48 C: 23, 27, 28, 38, 48	
35	TPM2_EventSequenceComplete	U	R: 18 W: 28, 38, 48 C: 23, 27, 28, 38, 48	
Attest	tation commands			
36	TPM2_Certify	A, U	R: 18 W: 28, 38, 48 C: 8, 23, 27, 28, 38, 48	
37	TPM2_CertifyCreation	U	R: 18 W: 28, 38, 48 C: 8, 23, 27, 28, 38, 48	
38	TPM2_Quote	U	R: 18 W: 28, 38, 48 C: 8, 23, 27, 28, 38, 48	
39	TPM2_GetSessionAuditDigest	СО	R: 18 W: 28, 38, 48 C: 8, 23, 27, 28, 38, 48	
40	TPM2_GetCommandAuditDigest	СО	R: 18 W: 28, 38, 48 C: 8, 23, 27, 28, 38, 48	
41	TPM2_GetTime	СО	R: 18 W: 28, 38, 48 C: 8, 23, 27, 28, 38, 48	
Epher	meral EC keys			
43	TPM2_EC_Ephemeral	NA	W: 28, 40 C: 28, 39	
Signir	ng and signature verification	•		<b>'</b>
44	TPM2_VerifySignature	NA	R: 23 W: 28 C: 5, 6, 7, 8, 28	
45	TPM2_Sign	U	R: 18 W: 28, 38, 48 C: 5, 6, 7, 8, 23, 27, 28, 38, 48	
Comn	nand audit			



Services		Role	Keys and CSP access  W = write, O = output, Z = zeroize  C = used as key in cryptographic operation  R = read (and not used as C)	Authorized in limited approved mode
46	TPM2_SetCommandCodeAuditStat us	СО	R: 13, 18 C: 9, 11, 15, 27	
Integ	urity collection (PCR)	ı		1
47	TPM2_PCR_Extend	U	R: 18 C: 27	
48	TPM2_PCR_Event	U	R: 18 W: 28, 38, 48 C: 27, 28, 38	
49	TPM2_PCR_Read	NA	-	Х
50	TPM2_PCR_Allocate	СО	R: 13, 18 C: 9, 27	
53	TPM2_PCR_Reset	NA	-	
54	_TPM_Hash_Start	NA	-	Х
55	_TPM_Hash_Data	NA	-	Х
56	_TPM_Hash_End	NA	-	Х
Enha	nnced authorization commands	•		
57	TPM2_PolicySigned	NA	C: 28	
58	TPM2_PolicySecret	U	R: 18 W: 28, 38, 48 C: 9, 10, 11, 12, 17, 24, 27, 28, 38, 48	
59	TPM2_PolicyTicket	NA	W : 28 C: 28	
60	TPM2_PolicyOR	NA	-	
61	TPM2_PolicyPCR	NA	W : 28 C: 28	
62	TPM2_PolicyLocality	NA	-	
63	TPM2_PolicyNV	U	R: 18 W: 28 C: 27, 28	
64	TPM2_PolicyCounterTimer	NA	W : 28 C: 28	
65	TPM2_PolicyCommandCode	NA	-	
66	TPM2_PolicyPhysicalPresence	NA	-	
67	TPM2_PolicyCpHash	NA	W : 28 C: 28	
68	TPM2_PolicyNameHash	NA	W : 28 C: 28	
69	TPM2_PolicyDuplicationSelect	NA	W : 28 C: 28	
70	TPM2_PolicyAuthorize	NA	W : 28 C: 28	
71	TPM2_PolicyAuthValue	NA	-	
72	TPM2_PolicyPassword	NA	-	
73	TPM2_PolicyGetDigest	NA	W : 28 C: 28	
74	TPM2_PolicyNvWritten	NA	-	
Hiera	archy commands			•



Servi	ices	Role	Keys and CSP access  W = write, O = output, Z = zeroize  C = used as key in cryptographic operation  R = read (and not used as C)	Authorized in limited approved mode
75	TPM2_CreatePrimary	СО	R: 13, 14, 15, 16, 18, 42, 43 W: 20, 21, 22, 23, 28, 38, 47, 48 C: 1, 2, 3, 4, 17, 19, 20, 21, 22, 27, 28, 38, 42, 43, 48 Z: 47	
76	TPM2_HierarchyControl	СО	C: 9, 10, 11, 27	
77	TPM2_SetPrimaryPolicy	СО	W: 13, 14, 15, 16, 28 C: 9, 10, 11, 12, 27, 28	
78	TPM2_ChangePPS	СО	Z: 2, 6, 13,14, 17, 18, 20, 23, 43	
79	TPM2_ChangeEPS	СО	Z: 3, 7, 10, 14, 17, 18, 20, 23, 42	
80	TPM2_Clear	СО	R: 13, 16 W: 38, 48 Z: 4, 7, 8, 9, 10, 11, 12, 14, 15, 16, 17, 18, 20, 23, 24, 25, 38, 48 C: 38	
81	TPM2_ClearControl	СО	R: 13, 16 W: 38, 48 C: 9, 12, 38, 48	
82	TPM2_HierarchyChangeAuth	СО	R: 13, 16 W: 9, 10, 11, 12, 28, 38, 48 C: 9, 10, 11, 12, 28, 38, 48	
Non-	Volatile Storage	1	,	
83	TPM2_DictionaryAttackLockReset	СО	R: 16 W: 38, 48 C: 12, 38, 48	
84	TPM2_DictionaryAttackParameters	СО	R: 16 W: 38, 48 C: 12, 38, 48	
Field	Upgrade	,	,	_
86	TPM2_FieldUpgradeStart	СО	W: 28 C: 9, 13, 28, 44	
87	TPM2_FieldUpgradeData	NA	-	
Cont	ext Management	_		
88	TPM2_ContextSave	NA	W: 30 C: 5, 6, 7, 8, 29, 30	
89	TPM2_ContextLoad	NA	W:30 C:5,6,7,8,29,30	
90	TPM2_FlushContext	NA	Z: 17, 18, 20, 23, 27, 28	Х
91	TPM2_EvictControl	СО	R: 13, 15 C: 9, 11	
Cloc	k and Timers			
92	TPM2_ReadClock	NA	-	Х



Servi	ces	Role	Keys and CSP access  W = write, O = output, Z = zeroize  C = used as key in cryptographic operation  R = read (and not used as C)	Authorized in limited approved mode
93	TPM2_ClockSet	СО	R: 13, 15 C: 9, 11	
94	TPM2_ClockRateAdjust	СО	R: 13, 15 C: 9, 11	
Сара	bility Commands		1 '	
95	TPM2_GetCapability	NA	-	Х
96	TPM2_TestParms	NA	-	Х
Non-	volatile storage		,	<b>-</b>
97	TPM2_NV_DefineSpace	СО	R: 13, 15, 18 W: 24, 25, 28, 38, 48 C: 9, 11, 27, 28, 38, 48	
98	TPM2_NV_UndefineSpace	СО	W: 38, 48 C: 27, 38, 48 Z: 24, 25	
99	TPM2_NV_UndefineSpaceSpecial	CO, A	W: 38, 48 C: 27, 38, 48 Z: 24, 25	
100	TPM2_NV_ReadPublic	NA	C: 28	Х
101	TPM2_NV_Write	U	W: 28, 38, 48 R: 25 C: 27, 28, 38, 48	
102	TPM2_NV_Increment	U	W: 38, 48 R: 25 C: 27, 38, 48	
103	TPM2_NV_Extend	U	W: 28, 38, 48 R: 25 C: 27, 28, 38, 48	
104	TPM2_NV_SetBits	U	W: 38, 48 R: 25 C: 27, 38, 48	
105	TPM2_NV_WriteLock	U	W: 38, 48 R: 25 C: 27, 38, 48	
106	TPM2_NV_GlobalWriteLock	СО	W: 38, 48 C: 27, 38, 48	
107	TPM2_NV_Read	U	W: 28, 38, 48 R: 25 C: 27, 28, 38, 48	
108	TPM2_NV_ReadLock	U	W: 38, 48 R: 25 C: 27, 38, 48	
109	TPM2_NV_ChangeAuth	A	W: 24, 28, 38, 48 C: 27, 28, 38, 48	



Servi	Services		W = write, O = output, Z = zeroize C = used as key in cryptographic operation R = read (and not used as C)	in limited approved mode			
110	TPM2_NV_Certify	U	W : 28, 38, 48				
			R: 25 C: 27, 28, 38, 48				
Propi	rietary commands	•		•			
111	TPM2_SetMode	СО	W: 28, 38, 48 C: 27, 28, 38, 48				
112	TPM2_SetCommandSet	СО	W: 28, 38, 48 C: 27, 28, 38, 48				
113	TPM2_RestoreEK	СО	Z: 3, 7, 10, 14, 17, 18, 20 R: 42, 43 W: 23, 28, 38, 48 C: 27, 28, 38, 48				
114	TPM2_SetCommandSetLock	СО	W: 28, 38, 48 C: 27, 28, 38, 48				
Misc	Misc commands						
115	TPM2_PP_Commands	СО	-				
Non I	FIPS services						
116	Field upgrade de-obfuscation <sup>1</sup>	NA	-				

**Kevs and CSP access** 

**Authorized** 

#### 3.2.2 **Authorization**

Some of the services listed above manipulate CSPs without requiring the operator to assume an authorized role:

Services restricted to use of SHS:

TPM2 Hash, TPM2\_HashSequenceStart

Services using DRNG (read, state update without manipulation):

TPM2\_GetRandom, TPM2\_StirRandom

Services used for authentication mechanism:

TPM2 StartAuthSession, TPM2\_PolicySigned, TPM2 PolicyTicket, TPM2 PolicyPCR, TPM2 PolicyCounterTimer TPM2 PolicyLocality, TPM2 PolicyCpHash, TPM2 PolicyNameHash, TPM2 PolicyAuthorize, TPM2 PolicyAuthorize, TPM2 PolicyDuplicationSelect, TPM2 PolicyGetDigest

Services using (read, cryptographic operation) only public part of objects:

TPM2 ReadPublic, TPM2 RSA Encrypt, TPM2 NV ReadPublic

Specific services that do not affect security of the module:

TPM2\_LoadExternal: loaded object not considered as protected object (specific attribute).

TPM2\_MakeCredential: convenience function that do not use TPM secrets.

TPM2\_ECDH\_KeyGen: ephemeral ECC key generation

<sup>&</sup>lt;sup>1</sup> This service is not callable from TPM interface but is only used internally by TPM2\_FieldUpgradeData command. It consists of de-obfuscating data received by the TPM2\_FieldUpgradeData command with a non-FIPS approved algorithm.



NON-PROPRIETARY DOCUMENT

FIPS140-2 SECURITY POLICY

TPM2\_EC\_Ephemeral: ephemeral ECC key generation

TPM2\_FieldUpgradeData: transport command for field upgrade. Can be used only if TPM2\_FieldUpgradeStart command has been successfully executed (authorized command)

TPM2\_ContextSave: save objects under an encrypted and integrity protected format

TPM2\_ContextLoad: load encrypted and integrity protected objects into TPM

TPM2\_FlushContext: flush loaded object/session from TPM volatile memory



## 3.3 Key management

## 3.3.1 Key entry and output

Next table indicates the approved method used to encrypt all secret, private keys and data (indicated by S for secret value, P for private key and D for user defined data in type column), entered into or output from the cryptographic module.

Table 21 : Encrypted methods for secret and private keys input

Service	Parameter name	Туре	Input or output	Encryption algorithm
TPM2_ActivateCredential	credentialBlob	S	Input	AES CFB
	secret	S	Input	RSA OAEP or ECDH
TPM2_ContextSave	context	D	Output	AES CFB
TPM2_ContextLoad	context	D	Input	AES CFB
TPM2_Create	inSensitive	P/S	Input	AES CFB (*)
	outPrivate	P/S	Output	AES CFB
TPM2_CreatePrimary	inSensitive	P/S	Input	AES CFB (*)
TPM2_Duplicate	encryptionKeyIn (if present)	S	Input	AES CFB (*)
	encryptionKeyOut	S	Output	AES CFB (*)
	duplicate	S	Output	AES CFB
	outSymSeed	S	Output	RSA OAEP or ECDH
TPM2_EventSequenceComplete	buffer	D	Input	AES CFB (*)
TPM2_GetRandom	randomBytes	D	Output	AES CFB (**)
TPM2_Hash	data	D	Input	AES CFB (*)
TPM2_HashSequenceStart	auth	S	Input	AES CFB (*)
TPM2_HierarchyChangeAuth	newAuth	S	Input	AES CFB (*)
TPM2_HMAC	buffer	D	Input	AES CFB (*)
TPM2_HMACStart	auth	S	Input	AES CFB (*)
TPM2_Import	encryptionKeyIn (if present)	S	Input	AES CFB (*)
	duplicate	S	Input	AES CFB
	inSymSeed	S	Input	RSA OAEP or ECDH
	outPrivate	S	Output	AES CFB
TPM2_Load	inPrivate	P/S	Input	AES CFB
TPM2_LoadExternal	inPrivate	P/S	Input	AES CFB (*)
TPM2_MakeCredential	credentialBlob	S	Output	AES CFB
	secret	S	Output	RSA OAEP or ECDH
TPM2_NV_ChangeAuth	newAuth	S	Input	AES CFB (*)
TPM2_NV_DefineSpace	auth	S	Input	AES CFB (*)
TPM2_NV_Extend	data	D	Input	AES CFB (*)

TPM2_NV_Read	data	D	Output	AES CFB (**)
TPM2_NV_Write	data	D	Input	AES CFB (*)
TPM2_ObjectChangeAuth	newAuth	S	Input	AES CFB (*)
	outPrivate	S	Output	AES CFB
TPM2_PCR_Event	eventData	D	Input	AES CFB (*)
TPM2_Rewrap	inDuplicate	S	Input	AES CFB
	inSymSeed	S	Input	RSA OAEP or ECDH
	outDuplicate	S	Output	AES CFB
	outSymSeed	S	Output	RSA OAEP or ECDH
TPM2_RSA_Decrypt	message	D	Output	AES CFB (**)
TPM2_RSA_Encrypt	message	D	Input	AES CFB (*)
TPM2_SequenceComplete	buffer	D	Input	AES CFB (*)
TPM2_SequenceUpdate	buffer	D	Input	AES CFB (*)
TPM2_SetPrimaryPolicy	authPolicy	S	Input	AES CFB (*)
TPM2_StirRandom	inData	D	Input	AES CFB (*)
TPM2_Unseal	outData	D	Output	AES CFB (**)
TPM2_EncryptDecrypt	outData	D	Output	AES CFB (**)

<sup>(\*):</sup> Parameter decryption is ensured by use of a decryption session (attribute DECRYPT set)

## 3.3.2 Key transport

Relative security strength has been calculated for each cryptographic algorithm supported by the module and used for key transport. TPM FW prevents use of key in a transport scheme with lower strength than the transported key.

**Table 22: Cryptographic Functions** 

Algorithm	Comparable number of bits of security
RSA OAEP (2048 bits)	112
ECDH (P-224 curve)	112
ECDH (P-256 curve)	128
AES CFB (128 bits) <sup>1</sup>	128
AES CFB (256 bits) <sup>2</sup>	256

<sup>&</sup>lt;sup>2</sup> AES is used in conjunction with HMAC approved authentication method ([SP800-38F] compliant)



<sup>(\*\*):</sup> Parameter encryption is ensured by use of an encryption session (attribute ENCRYPT set). This is mandatory if output data is a CSP.

<sup>&</sup>lt;sup>1</sup> AES is used in conjunction with HMAC approved authentication method (**[SP800-38F]** compliant)

#### 4 SELF-TESTS

Self-tests run by the cryptographic module are split in three categories:

- Power-up self-tests
- Full self-tests
- Conditional self-tests

The power-on self-tests do not require operator intervention in order to run. Power-on self-tests execution completes all tests except KATs on asymmetric algorithms (RSA, ECDSA, ECDH). Completion of power-on self-tests allows the TPM to be in a limited approved mode allowing to process only a subset of TPM commands (see §1.7.2.1).

To switch from limited approved mode to full approved mode, operator shall execute TPM\_SelfTestFull command. This command requests the module to switch mode by executing all self-tests listed in Table 24: Asymmetric cryptography self-tests list (power-up self-tests plus the remaining self-tests, that mainly concern asymmetric cryptography).

The security module outputs an "error" Return Code via the status interface when the error state is entered due to a failed self-test. While in error state, security module does not perform any cryptographic functions and all data output via the data output interface are inhibited.

If power-on self-tests have passed successfully, no status is indicated but commands that require self-tests to be completed can be successfully executed.

#### 4.1 Power-up tests list

Table 23 : Power-up self-tests list

Algorithm tested	Test description
SHA1	SHA1 computation on known data (16 bytes) and comparison of output to the expected digest (20 bytes)
SHA256	SHA256 computation on known data (16 bytes) and comparison of output to the expected digest (32 bytes)
HMAC SHA256	HMAC-SHA256 computation on known data (16 bytes) / known key (16 bytes, same value as data) and comparison of output to the expected MAC (32 bytes). Self-test allows validating the secure SHA algorithm also used in standalone (out of HMAC context).
KDF SP800- 108	KDF (based on SHA1) computation on known data (16 bytes) / known label ("TEST") and comparison of output to the expected value (32 bytes).
Hash- DRBG	Instantiate, Generate and Reseed API are tested in a single test sequence in accordance with §11.3 of [SP800-90A]. Output of HDRBG (55 bytes) is compared to a reference value.
AES	AES CFB encryption is done on known data (32 bytes) / known key (16 bytes) and known IV (16 bytes, same value as key). The 32 bytes output data are compared to the expected reference data. If comparison succeeds, AES CFB decryption is done on encrypted data with same key & same IV as encryption. 32 bytes output are compared to the initial plaintext data.
Triple-DES	Triple-DES CFB encryption is done on known data (32 bytes) / known key (24 bytes) and known IV (8 bytes). The 32 bytes output data are compared to the expected reference data. If comparison succeeds, Triple-DES CFB decryption is done on encrypted data with same key & same IV as encryption. 32 bytes output are compared to the initial plaintext data.

FW integrity	FW integrity is verified by computing an EDC (CRC-16 ISO 13239) and comparing it to reference values. FW integrity is verified during boot sequence before execution of one of the code block (CML, AFL and TPM) and during full self-tests execution. If failure is detected during boot sequence, TPM enters an infinite reset loop that can be exit only by power-off/power-on sequence. In failure is detected during self-tests, status is set to FAIL and error is returned.
HW integrity	HW integrity is guaranteed via check of HW sensors. If failure is detected during boot sequence, status is set to FAIL and error is returned.

# 4.2 <u>Asymmetric cryptography self-tests list</u>

Table 24 : Asymmetric cryptography self-tests list

Algorithm tested	Test description
RSA	A known key is loaded (2048 bits length). Signature RSASSA-PKCS1-v1_5 is generated on known data (20 bytes). Output of signature is compared to a reference signature. Signature verification is performed on the generated signature.
ECDH	Primitive "Z" Computation KAT is implemented: a known private key d (32 bytes length) is used with a known point P of NIST P-256 curve to compute P = dQ. Q is compare to known reference point.
ECDSA	A known private key (256 bits) is used to generate ECDSA signature based on NIST P- 256 curve. Output of signature is compared to a reference signature. Signature verification is performed on the generated signature.

# 4.3 <u>Conditional tests list</u>

Table 25: TPM conditional tests

Algorithm tested	Test description
FW integrity	FW integrity is verified by computing an EDC (CRC-16 ISO 13239) and comparing it to reference values.
Hash-DRBG	Each 32 bytes of generated data are compared to the previous generated data. If data are equal, status is set to FAIL and error is returned.
NDRNG	TPM performs AIS31 statistical test verification on NDRNG output and continuous HW self-tests (AS09.42) on NDRNG 48-bits output sequence. If test fails, TRNG_ERR bit is raised in SEC_STAT register. Status is set to FAIL and error is returned.
FW load	During field upgrade procedure, several checks are performed before authorizing the FW to be upgraded:
	<ul> <li>Verification of signature (RSASSA-PSS) on the first data blob to ensure authentication of the FW</li> </ul>
	<ul> <li>Verification of digest (SHA256) on each subsequent blob to guarantee integrity of the full FW.</li> </ul>
RSA key	A new RSA key is generated or retrieved from pre-computed keys (done in BKG).
generation	Depending on the key purpose (signing or encrypting) indicated in sign attribute of the key, en/decryption or signing/verification is done on known data (16 bytes).
ECC key generation	On each ECC key generation, an ECDSA signature is generated and verified on curve NIST P-256.

# TDES key generation

TDES key generation process consists in generating a pseudo-random value from KDFa and checking that this value passes the following conditional tests to be considered and next used as a functional TDES key. Conditional tests are:

- 1. Check that the 3 TDES cryptographic keys are different: Key<sub>1</sub>!= Key<sub>2</sub>, Key<sub>2</sub>!= Key<sub>3</sub>, Key<sub>1</sub>!= Key<sub>3</sub> (Keying option 1 from §3.2 of [SP800-67])
- 2. Key is not one of the weak key listed in §3.4.2 of [SP800-67]

In case of failure, new pseudo-random values are generated until a valid TDES key is found.

## 4.4 <u>Verification</u>

Successful completion of self-tests can be verified through use of TPM2\_GetTestResult command. The first 4 bytes of response indicate self-tests status. If they are equal to 0, self-tests completed successfully. If not, the subsequent 4 bytes indicate the list of algorithms not fully self-tested.



#### 5 PHYSICAL SECURITY POLICY

The security module meets Physical Security protection requirements for FIPS level 3.

CSPs are physically protected from unexpected disclosure and modification. Security module is tamper evident, encapsulated in a hard opaque package to prevent direct observation of internal security components. Regular visual inspection must be conducted by user to check that HW integrity of the chip has not been damaged.

Physical security protection mechanisms that assure that CSPs remain protected from unauthorized disclosure, usage, modification or deletion, are described in "Mitigations of other attacks" section.

Nominal operating conditions for the security module are:

• **Voltage:** 1.8V or 3.3V (±10%).

Frequency: System clock is created by an internal oscillator.

Hardness testing was only performed at ambient temperature. No assurance is provided for Level 3 hardness conformance at any other temperature.



#### 6 OPERATIONAL ENVIRONMENT

Module operational environment is "limited modifiable" because TPM FW can only be modified through field upgrade service (use of TPM2\_FieldUpgradeStart and TPM2\_FieldUpgradeData commands). The Non-upgradable code blocks are non-modifiable.

FIPS 140-2 level 1 & 2 operational environment requirements of **[FIPS 140-2]** section 4.6.1 are then not applicable to the security module.

New firmware versions within the scope of this validation must be validated through the FIPS 140-2 CMVP. Any other firmware loaded into this module is out of the scope of this validation and require a separate FIPS 140-2 validation.

NON-PROPRIETARY DOCUMENT

#### 7 MITIGATIONS OF OTHER ATTACKS

The security module meets Physical Security protection requirements for FIPS level 3.

#### 7.1 <u>Internal Tamper Detection</u>

The security module contains an active metal shield that covers the internal TPM circuitry and memory components. Cutting, removing or modifying the shield layer will cause the TPM to Reset and enter a SHUTDOWN mode.

#### 7.2 Environmental protection

The security module contains circuitry which will detect environmental conditions outside the range described in the product datasheet. Power supply voltage is continuously monitored. If conditions exist outside the range determined by the TPM tamper detection circuitry, the chip will reset and will enter a FAILURE mode. The chip will remain Reset and in FAIL mode as long as the environmental condition causing the tamper event persists.



# 8 REFERENCES

Reference	Document
[ST33TPHF20SPI DS]	ST33TPHF20SPI Datasheet, STMicroelectronics, May 2017
[ST33TPHF20I2C DS]	ST33TPHF20I2C Datasheet, STMicroelectronics, May 2017
[ST33TPHF2ESPI DS]	ST33TPHF2ESPI Datasheet, STMicroelectronics, April 2017
[ST33TPHF2EI2C DS]	ST33TPHF2EI2C Datasheet, STMicroelectronics, May 2017
[TPM2.0 Part1 r1.16]	TPM2.0 Main, Part 1, Architecture, rev 1.16, TCG
[TPM2.0 Part2 r1.16]	TPM2.0 Main, Part 2, Structures, rev 1.16, TCG
[TPM2.0 Part3 r1.16]	TPM2.0 Main, Part 3, Commands, rev 1.16, TCG
[TPM2.0 Part4 r1.16]	TPM2.0 Main, Part 4, Supporting routines, rev 1.16, TCG
[PTP 0.43]	TCG PC Client Platform TPM Profile (PTP) Specification, rev. 00.43 with errata
[FIPS 140-2]	FIPS PUB 140-2, Security Requirements for Cryptographic Modules / National Institute of Standards and Technology (NIST), CHANGE NOTICES (12-03-2002)
[FIPS DTR]	National Institute of Standards and Technology and Communications Security, <i>Derived Test Requirements(DTR)</i> for FIPS PUB 140-2, Security Requirements for Cryptographic Modules
[FIPS IG]	National Institute of Standards and Technology and Communications Security, <i>Implementation Guidance for FIPS PUB 140-2 and the</i> <i>Cryptographic Module Validation Program</i>
[FIPS 180-4]	National Institute of Standards and Technology, Secure Hash Standard, Federal Information Processing Standards Publication 180-4, March 2012
[FIPS 186-4]	National Institute of Standards and Technology, <i>Digital Signature Standard (DSS)</i> , Federal Information Processing Standards Publication 186-4, July 2013
[FIPS 197]	National Institute of Standards and Technology, <i>Advanced Encryption Standard (AES)</i> , Federal Information Processing Standards Publication 197, November 2001
[SP800-135]	National Institute of Standards and Technology, Existing Application- Specific Key Derivation Function Validation System, September 2015.
[SP800-108]	National Institute of Standards and Technology, Recommendation for Key Derivation Using Pseudorandom Functions, October 2009.
[SP800-131Ar2]	National Institute of Standards and Technology, <i>Transitions:</i> Recommendation for Transitioning the Use of Cryptographic Algorithms and Key Lengths, March 2019.



Reference	Document
[FIPS 198-1]	National Institute of Standards and Technology, <i>The Keyed-Hash Message Authentication Code</i> , NIST Computer Security Division Page 3 07/26/2011, <i>(HMAC)</i> , Federal Information Processing Standards Publication 198-1, July, 2008
[SP800-90A]	National Institute of Standards and Technology, Recommendation for Random Number Generation Using Deterministic Random Bit Generators, January 2012.
[SP800-38F]	National Institute of Standards and Technology, Recommendation for Block Cipher Modes of Operation: Methods for Key Wrapping, December 2012.
[SP800-56A] Rev 3	National Institute of Standards and Technology, Recommendation for Pair-Wise Key Establishment Schemes Using Discrete Logarithm Cryptography, March 2007April 2018.
[SP800-56B]	National Institute of Standards and Technology, Recommendation for Pair-Wise Key-Establishment Using Integer Factorization Cryptography, August 2009
[SP800-56C] Rev 1	National Institute of Standards and Technology, Recommendation for Key-Derivation Methods in Key-Establishment Schemes, April 2018
[SP800-67]	National Institute of Standards and Technology, Recommendation for the Triple Data Encryption Algorithm (TDEA) Block Cipher, January 2012.
[FIPS 140-2 TPM]	TCG FIPS 140-2 Guidance for TPM2.0, v1.0, TCG



# 9 ACRONYMS

Term	Definition
AES	Advanced Encryption Standard
СО	Crypto Officer
DES	Data Encryption Standard
DSAP	Delegate Specific Authorization Protocol
EK	Endorsement Key
FIPS	Federal Information Processing Standard
FUM	Field Upgrade Mode
GPIO	General Purpose I/O
НМАС	Keyed-Hashing for Message Authentication
NIST	National Institute of Standards and Technology
NV	Non-volatile (memory)
OIAP	Object-Independent Authorization Protocol
OSAP	Object Specific Authorization Protocol
PCR	Platform Configuration Register
RSA	Rivest Shamir Adelman
RTM	Root of Trust for Measurement
RTR	Root of Trust for Reporting
SHA	Secure Hash Algorithm
SPI	Serial Peripheral Interface
SRK	Storage Root Key
TCG	Trusted Computed Group
TPM	Trusted Platform Module
TSS	TPM Software Stack

#### IMPORTANT NOTICE - PLEASE READ CAREFULLY

STMicroelectronics NV and its subsidiaries ("ST") reserve the right to make changes, corrections, enhancements, modifications, and improvements to ST products and/or to this document at any time without notice. Purchasers should obtain the latest relevant information on ST products before placing orders. ST products are sold pursuant to ST's terms and conditions of sale in place at the time of order acknowledgement.

Purchasers are solely responsible for the choice, selection, and use of ST products and ST assumes no liability for application assistance or the design of Purchasers' products.

No license, express or implied, to any intellectual property right is granted by ST herein.

Resale of ST products with provisions different from the information set forth herein shall void any warranty granted by ST for such product.

ST and the ST logo are trademarks of ST. All other product or service names are the property of their respective owners.

Information in this document supersedes and replaces information previously supplied in any prior versions of this document.

© 2020 STMicroelectronics - All rights reserved www.st.com

