# NIST IR 8286D ipd

# Using Business Impact Analysis to Inform Risk Prioritization and Response

1

2

4	
5	Initial Public Draft
6	
7	Stephen Quinn
8	Nahla Ivy
9	Matthew Barrett
10	Larry Feldman
11	Daniel Topper
12	Greg Witte
13	R. K. Gardner
14	
15	
16	
17	
18	This publication is available free of charge from:
19	https://doi.org/10.6028/NIST.IR.8286D.ipd
20	
21	
22	



<b>Using Business Impact Analysi</b>	s to
Inform Risk Prioritization and Respo	nse

25	<b>Inform Risk Prioritization</b>	and Response
26		
27		<b>Initial Public Draft</b>
28		
29	Stephen Quinn	Matthew Barrett
30	Computer Security Division	CyberESI Consulting Group, Inc.
31	Information Technology Laboratory	Baltimore, MD
32	N. 11. T	T 711
33	Nahla Ivy	Larry Feldman
34	Enterprise Risk Management Office	Daniel Topper
35	Office of Financial Resource Management	Greg Witte
36		Huntington Ingalls Industries
37		Annapolis Junction, MD
38		D. W. C. 1
39		R. K. Gardner
40		New World Technology Partners
41		Annapolis, MD
42		
43		
44	-	available free of charge from:
45	https://doi.org	g/10.6028/NIST.IR.8286D.ipd
46		
47		
48		June 2022
49		
		MENT OF COM



U.S. Department of Commerce Gina M. Raimondo, Secretary

National Institute of Standards and Technology Laurie E. Locascio, NIST Director and Under Secretary of Commerce for Standards and Technology

57 58 59	National Institute of Standards and Technology Interagency or Internal Report 8286D Initial Public Draft 24 pages (June 2022)
60 61	This publication is available free of charge from: https://doi.org/10.6028/NIST.IR.8286D.ipd
62 63 64 65	Certain commercial entities, equipment, or materials may be identified in this document in order to describe an experimental procedure or concept adequately. Such identification is not intended to imply recommendation or endorsement by NIST, nor is it intended to imply that the entities, materials, or equipment are necessarily the best available for the purpose.
66 67 68 69 70 71	There may be references in this publication to other publications currently under development by NIST in accordance with its assigned statutory responsibilities. The information in this publication, including concepts and methodologies, may be used by federal agencies even before the completion of such companion publications. Thus, until each publication is completed, current requirements, guidelines, and procedures, where they exist, remain operative. For planning and transition purposes, federal agencies may wish to closely follow the development of these new publications by NIST.
72 73 74	Organizations are encouraged to review all draft publications during public comment periods and provide feedback to NIST. Many NIST cybersecurity publications, other than the ones noted above, are available at <a href="https://csrc.nist.gov/publications">https://csrc.nist.gov/publications</a> .
75	Public comment period: June 9, 2022 – July 18, 2022
76	Submit comments on this publication to: nistir8286@nist.gov
77 78 79	National Institute of Standards and Technology Attn: Applied Cybersecurity Division, Information Technology Laboratory 100 Bureau Drive (Mail Stop 2000) Gaithersburg, MD 20899-2000
80	All comments are subject to release under the Freedom of Information Act (FOIA).

81	Reports on Computer Systems Technology	
82 83 84 85 86 87 88	The Information Technology Laboratory (ITL) at the National Institute of Standards and Technology (NIST) promotes the U.S. economy and public welfare by providing technical leadership for the Nation's measurement and standards infrastructure. ITL develops tests, test methods, reference data, proof of concept implementations, and technical analyses to advance the development and productive use of information technology. ITL's responsibilities include the development of management, administrative, technical, and physical standards and guidelines for the cost-effective security and privacy of other than national security-related information in federal information systems.	
90	Abstract	
91 92 93 94 95 96	While business impact analysis (BIA) has historically been used to determine availability requirements for business continuity, the process can be extended to provide broad understanding of the potential impacts to the enterprise mission from any type of loss. The management of enterprise risk requires a comprehensive understanding of the mission-essential functions (i.e., what must go right) and the potential risk scenarios that jeopardize those functions (i.e., what might go wrong).	
97 98 99 100 101 102 103 104	The process described in this publication helps leaders determine which assets enable the achievement of mission objectives and to evaluate the factors that render assets as critical and sensitive. Based on those factors, enterprise leaders provide risk directives (i.e., risk appetite and tolerance) as input to the BIA. System owners then apply the BIA to developing asset categorization, impact values, and requirements for the protection of critical or sensitive assets. The output of the BIA is the foundation for ERM/CSRM process, as described in the NISTIR 8286 series, and enables consistent prioritization, response, and communication regarding information security risk.	
105	Keywords	
106 107	Business Impact Analysis; Cybersecurity Risk Management; Cybersecurity Risk Register; Enterprise Risk Management; Information and Communications Technology.	
108	Audience	
109 110 111 112 113 114 115 116	The primary audience for this publication includes public- and private-sector cybersecurity professionals at all levels who understand cybersecurity but may be unfamiliar with the details of enterprise risk management (ERM). The secondary audience includes both federal and non-Federal Government corporate officers, high-level executives, ERM officers and staff members, and others who understand ERM but may be unfamiliar with the details of cybersecurity. All readers are expected to gain an improved understanding of how cybersecurity risk management (CSRM) and ERM complement and relate to each other as well as the benefits of integrating their use.	

#### **Call for Patent Claims**

This public review includes a call for information on essential patent claims (claims whose use would be required for compliance with the guidance or requirements in this Information Technology Laboratory (ITL) draft publication). Such guidance and/or requirements may be directly stated in this ITL Publication or by reference to another publication. This call also includes disclosure, where known, of the existence of pending U.S. or foreign patent applications relating to this ITL draft publication and of any relevant unexpired U.S. or foreign patents.

ITL may require from the patent holder, or a party authorized to make assurances on its behalf, in written or electronic form, either:

a) assurance in the form of a general disclaimer to the effect that such party does not hold and does not currently intend holding any essential patent claim(s); or

b) assurance that a license to such essential patent claim(s) will be made available to applicants desiring to utilize the license for the purpose of complying with the guidance or requirements in this ITL draft publication either:

- i. under reasonable terms and conditions that are demonstrably free of any unfair discrimination; or
- ii. without compensation and under reasonable terms and conditions that are demonstrably free of any unfair discrimination.

Such assurance shall indicate that the patent holder (or third party authorized to make assurances on its behalf) will include in any documents transferring ownership of patents subject to the assurance, provisions sufficient to ensure that the commitments in the assurance are binding on the transferee, and that the transferee will similarly include appropriate provisions in the event of future transfers with the goal of binding each successor-in-interest.

The assurance shall also indicate that it is intended to be binding on successors-in-interest regardless of whether such provisions are included in the relevant transfer documents.

Such statements should be addressed to: nistir8286@nist.gov

#### **Executive Summary**

- Risk is measured in terms of impact on enterprise mission, so it is vital to understand the various
- information and technology (IT) assets whose functions enable that mission. Each asset has a
- value to the enterprise. For government enterprises, many of those IT assets are key components
- 155 for supporting critical services provided to citizens. For corporations, IT assets have a direct
- influence on enterprise capital and valuation, and IT risks can have a direct impact on the
- balance sheet or budget. For each type of enterprise, it is both vital and challenging to determine
- the conditions that will truly impact a mission. Today's government agencies continue to provide
- critical services, yet they must also adhere to priority directives from senior leaders. In the
- 160 commercial world, mission priority is often driven by long-term goals as well as factors that
- might impact the next quarter's earnings call. Therefore, it is highly important to continually
- analyze and understand the enterprise resources that enable enterprise objectives and that can be
- jeopardized by cybersecurity risks.
- 164 The NIST Interagency or Internal Report (NISTIR) 8286 series has coalesced around the risk
- register as a construct for storing and a process for communicating risk data [NISTIR8286].
- Another critical artifact of risk management that serves as both a construct and a means of
- 167 communication with the risk register is the Business Impact Analysis (BIA) Register. The BIA
- examines the potential impact associated with the loss or degradation of an enterprise's
- technology-related assets based on a qualitative or quantitative assessment of the criticality and
- sensitivity of those assets and stores the results in the BIA Register. An asset criticality or
- 171 resource dependency assessment identifies and prioritizes the information assets that support the
- enterprise's critical missions. Similarly, assessments of asset sensitivity identify and prioritize
- information assets that store, process, or transmit information that must not be modified or
- disclosed to unauthorized parties. In the cybersecurity realm, the use of the BIA has historically
- been limited to calculations of quality-based and time-based objectives for incident handling
- 176 (including continuity of operations and disaster recovery).
- Because the BIA serves as a nexus for understanding risk (which is the measurement of
- uncertainty on the mission), it provides a basis for risk appetite and tolerance values as part of
- the enterprise risk strategy. That guidance supports performance and risk metrics based on the
- 180 relative value of enterprise assets to communicate and monitor CSRM activities, including
- measures determined to be key performance indicators (KPIs) and key risk indicators (KRIs).
- BIA supports asset classification that drives requirements, risk communications, and monitoring.
- Expanding use of the BIA to include confidentiality and integrity considerations supports
- comprehensive risk analysis. The basis of asset valuation on enterprise impact helps to better
- align risk decisions to enterprise risk strategy. CSRM/ERM integration helps to complete the risk
- cycle by informing future iterations of impact analysis based on previous information gained
- through cybersecurity risk register (CSRR) aggregation, as detailed in NISTIR 8286C. As

OMB Circular A-123 defines risk appetite as "the broad-based amount of risk an organization is willing to accept in pursuit of its mission/vision. It is established by the organization's most senior level leadership and serves as the guidepost to set strategy and select objectives." The same document defines *risk tolerance* as "the acceptable level of variance in performance relative to the achievement of objectives."

- organizational and enterprise leaders gain an understanding of aggregate risk exposure and
- composite impact, that information helps adjust risk expectations (including business impact
- 190 guidance to ensure ongoing balance among asset value, resource optimization, and risk
- 191 considerations).
- The BIA process enables system owners to record the benefits provided by an asset by
- 193 considering the contribution to the enterprise, particularly in terms of mission, finance, and
- reputational aspects. Informed about how each asset supports enterprise value, system owners
- can then work with risk managers to determine the implications of uncertainty on those assets.
- 196 It is more critical than ever to have centralized and reliable asset information recorded in the BIA
- 197 Register since enterprises increasingly rely on various types of information and communications
- technology (ICT) resources, which are increasingly targeted by adversaries. The BIA process
- provides information that can be consistently recorded in a centralized registry of important asset
- 200 management information, such as system ownership, contact information for key stakeholders,
- and characteristics of the physical devices (or services). Since asset management is an important
- 202 element of cybersecurity risk management, this information is quite valuable for protecting the
- asset, detecting cyber events, responding quickly to potential issues, and recovering services
- when necessary.
- 205 Public- and private-sector enterprises must maintain a continual understanding of potential
- business impacts, the risk conditions that might lead to those impacts, and the steps being taken
- 207 (as recorded in various risk registers and, ultimately, in the Enterprise Risk Profile). In many
- cases, when a company or agency is asked about risks, they are being asked to describe potential
- 209 impacts. Companies must describe the risk factors that could have a material adverse effect on
- the enterprise's financial position, its ability to operate, or its corporate cash flow. Agencies must
- 211 report to legislative and regulatory stakeholders about adverse impacts that could impair agency
- funding and mission. Use of the BIA methodology to categorize the criticality and sensitivity of
- 213 enterprise assets enables effective risk management and the subsequent integration of reporting
- and monitoring at the enterprise level to ensure that risk and resource utilization are optimized in
- 215 light of the value of those assets.

216			Table of Contents	
217	Ex	ecutiv	e Summary	iv
218	1	Intro	oduction	1
219		1.1	Benefits of Extending the BIA for All Risk Types	1
220		1.2	Foundational Practices for Business Impact Analysis	2
221		1.3	Document Structure	2
222	2	Cata	loging and Categorizing Assets Based on Enterprise Value	4
223		2.1	Identification of Enterprise Business Asset Types	4
224		2.2	The Business Impact Analysis Process	4
225		2.3	Determining Asset Value to Support CSRM Activities	7
226		2.4	Determining Loss Scenarios and Their Consequences	8
227		2.5	Business Impact Analysis in Terms of Criticality and Sensitivity	10
228		2.6	Using a BIA to Record Interdependencies	11
229		2.7	Consistent Business Impact Analysis Through an Enterprise Approach	12
230		2.8	Using a BIA to Support an Enterprise Registry of System Assets	13
231	3	Con	clusion	14
232	References		15	
233 234			List of Appendices	
235	۸۰	nondi	x A— Acronyms	16
236	Αþ	penui	X A— Actonyms	10
237			List of Figures	
231			List of Figures	
238	Fig	jure 1:	Integration of BIA Process with Cybersecurity Risk Management	5
239	Figure 2: Level 3 BIA Activities			6
240	Fig	jure 3:	Impacts of Enterprise Assets for a Business or Agency	8
241	Fig	jure 4:	Elements of Information Risk Identification (from NISTIR 8286A)	9
242				

Introduction

243

275

276

244	Risk is measured in terms of impact on the enterprise mission, so it is vital to understand the
245	various information and communications technology (ICT) assets whose functions enable that
246	mission, as well as any potential uncertainties that jeopardize those assets. Each IT asset has a
247	value to the enterprise. For government enterprises, many of those IT assets are key components
248	for supporting critical services provided to citizens. For corporations, IT assets have a direct
249	influence on enterprise capital and valuation, and IT risks can have a direct impact on the
250	balance sheet or budget. For each type of enterprise, it can be challenging to determine what
251	conditions will truly impact the mission. Today's government agencies continue to provide
252	critical services, yet they must also adhere to priority directives from senior leaders. In the
253	commercial world, mission priority is often driven by long-term goals as well as impacts on the
254	next quarter's earnings call. Therefore, it is highly important to continually analyze and
255	understand the enterprise resources that enable enterprise objectives and that can be jeopardized
256	by cybersecurity risks.
257	The NIST Interagency or Internal Report (NISTIR) 8286 series has coalesced around the risk
258	register as a construct for storing and a process for communicating risk data [NISTIR8286].
259	Another critical artifact of risk management that serves as both a construct and a means of
260	communication with the risk register is the Business Impact Analysis (BIA) Register. The BIA
261	examines the potential impact associated with the loss or degradation of an enterprise's
262	information assets based on a qualitative or quantitative assessment of the criticality and
263	sensitivity of those assets. An asset criticality or resource dependency assessment identifies and
264	prioritizes the information assets that support the enterprise's critical missions. Similarly,
265	assessments of asset sensitivity identify and prioritize information assets that store, process, or
266	transmit information that must not be modified or disclosed to unauthorized parties.
267	Identifying and Estimating Cybersecurity Risk for Enterprise Risk Management, NISTIR 8286A
268	points out that
269	the first prerequisite for risk identification is the determination of enterprise
270	assets that could be affected by risk. Assets are not limited to technology; they
271	include any resource that helps to achieve the mission (e.g., people, facilities,
272	critical data, intellectual property, services).
273	Section 2 of that NISTIR further describes BIA as a helpful process "to consistently evaluate,
274	record, and monitor the criticality and sensitivity of enterprise assets. The BIA categorization

#### Benefits of Extending the BIA for All Risk Types 1.1

can, in turn, inform the establishment of risk tolerance levels."

277 The BIA is broadly recognized as a proven method for business continuity and disaster recovery 278

planning and prioritization. BIA processes and templates enable the discussion and

279 documentation of recovery objectives and service delivery criteria for important business

280 applications. Availability considerations, however, only comprise a portion of the types of

cybersecurity risks facing the enterprise. In fact, many recent attack patterns indicate that an 281

adversary is likely to combine attack types. For example, a criminal might encrypt important 282

- company information (causing availability impact) while also threatening to disclose those same
- sensitive corporate records (causing confidentiality impact) unless a ransom is paid. A
- consideration of the potential harmful impacts of loss on important assets enables risk planning
- and prepares for the completion of cybersecurity risk registers (CSRRs) as described in this
- NISTIR 8286 series.
- 288 Enterprise stakeholders can also use the BIA process to identify enterprise resources that use
- 289 critical information types. In addition to internal reasons for protecting critical and sensitive
- information, enterprises may also need to categorize assets for mandatory external compliance.
- 291 Many regulations and contractual requirements stipulate that certain critical and sensitive
- information must be protected, so the BIA determination helps to understand where those
- 293 mandates apply.

- 294 The BIA provides a solid foundation to identify, monitor, and communicate about potential
- 295 impacts related to the loss of availability, confidentiality and integrity. This supports the process
- that has been described throughout the NISTIR 8286 series, applying an understanding of
- 297 enterprise strategy and risk direction to guide cybersecurity risk management (CSRM) and to
- 298 record and communicate CSRM activities in support of ERM objectives.

#### 1.2 Foundational Practices for Business Impact Analysis

- To gain the enterprise benefits of BIAs for consistent prioritization and risk assessment, there
- must be a consistent application of the processes and forms used. When impact analysis is
- 302 performed in a structured and repeatable manner, the impact assertions and resulting decisions
- are more reliable. To support a consistent analysis of business impact, senior leaders define
- 304 clear criteria for criticality and sensitivity. These criteria should be reviewed periodically and
- adjusted as needed. Guidance should also direct those performing a BIA to consider the worst-
- 306 case scenario when determining potential impacts, such as a disruption to an e-commerce
- website on the busiest day of the sales year.
- 308 As with many elements of risk management, it is usually more important to be consistent than to
- 309 be exactly precise in analytic results. Even if the actual calculation of the business impact of a
- loss might not be exact, that figure can be adjusted through subsequent iterations, and an
- understanding of the relative priority and severity of a loss still enables effective decision-
- 312 making.

313

#### 1.3 Document Structure

- 314 The remainder of this document is organized into the following major sections:
- Section 2 describes specific considerations for the documentation and analysis of business impacts resulting from a full or partial loss of confidentiality, integrity, or availability of a mission-essential resource.

<sup>&</sup>lt;sup>2</sup> Section 2.2 provides details regarding a BIA process that can be consistently applied in an enterprise.

- Section 3 provides a conclusion that summarizes this report and points out relevant
  connections to other NIST publications, including companion documents from the
  NISTIR 8286 series.
- Appendix A contains acronyms used in the document.

325

330

331

332

333 334

335

336

337

338

339

340

341

342

343

#### Cataloging and Categorizing Assets Based on Enterprise Value

All public- and private-sector enterprises use a significant array of assets to accomplish their 323 324

missions. While the term "asset" may immediately call to mind technical equipment, assets cover

a much broader set of resources. An asset may be tangible (e.g., a physical item such as

hardware, firmware, computing platform, network device, or another technology component) or 326

327 intangible (e.g., data, information, software, trademark, copyright, patent, intellectual property,

328 image, or reputation). The value of an asset is driven by stakeholders based on the enterprise's

329 mission. Practitioners should keep in mind that intangible assets (e.g., privacy, reputation, public

confidence, institutional knowledge, and intellectual property) are often impacted by attacks.

#### **Identification of Enterprise Business Asset Types**

To inform risk identification and analysis, the reviewer must begin with the types of information that might be impacted. For ICT assets, those are primarily risks to information-related systems but also include operational technology that supports transactions, sensors, and cyber-physical control signals.<sup>3</sup> Some examples are provided in Table 1.

**Table 1: Examples of Enterprise Business Asset Types** 

Asset Type	Description	Examples
Information-related Items (Tangible)	The physical assets needed to support operations, including financial records, customer data, or supporting systems	Hardware, firmware, computing platform, network device, or another technology component
Information-related Items (Intangible)	General information needed to support operations, including financial records, customer data, or supporting systems	Data, information, software, trademark, patent, intellectual property, image, or reputation
Transactions	Information related to or resulting from a specific business-related interaction	Product sale, agency service, non- profit grant provision
Control Signals	An electronic command intended to control the functions of an automated system or infrastructure	Command to close a cyber-physical valve, electronic message to close an electrical breaker
Sensor Readings	Information produced by dedicated device types to convert physical process variables into control signals to monitor or manage an automated system	Alarms and indicators (e.g., pipeline pressure, system temperature)

#### 2.2 The Business Impact Analysis Process

To consider the possible impacts of loss on an asset, one must first determine the value of the asset to the enterprise. While the direct replacement cost of components of the asset are a factor in that valuation, an asset's value is directly dependent on the extent to which it helps achieve the organization's objectives (or to support other assets' ability to do so). Understanding the enterprise value of an asset requires an understanding of "what needs to go right" to accomplish the mission.

Specifics about the security and reliability of operational technology and other cyber-physical systems are available throughout many NIST publications including the Framework for Cyber-Physical Systems, NIST Special Publication 1500-201, available from <a href="https://doi.org/10.6028/NIST.SP.1500-201">https://doi.org/10.6028/NIST.SP.1500-201</a>.

348

349

350

351

352

353

354

355

356

357

358

Figure 1 illustrates the integration of the business impact analysis process with the cybersecurity risk management (CSRM) processes described throughout the NISTIR 8286 series.

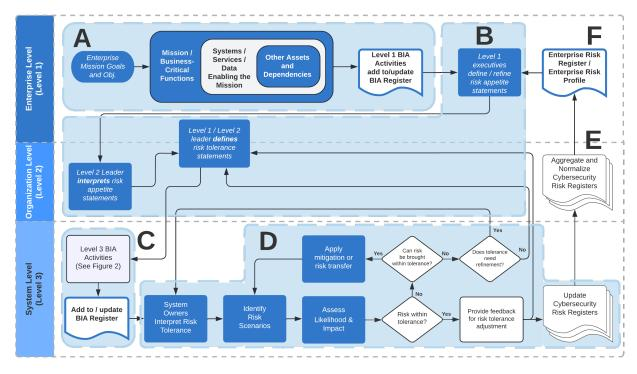


Figure 1: Integration of BIA Process with Cybersecurity Risk Management

BIA activities, described in more detail below, should be performed on the enterprise and system levels (Level 1 and Level 3). The analysis is highly dependent upon the Level 2 as depicted in Step E of figure 1.

- The process in Figure 1 is described below:
  - Step A Based on the enterprise mission, executives identify the systems and services that represent "mission/business-critical functions" that are essential to the successful operation of the enterprise. Based on that list, the executives and senior leaders identify the enterprise-level assets that enable those functions. Those assets inherit the criticality/priority of the functions they support.
  - Step B Leaders establish and communicate the risk appetite associated with those enterprise assets, and organizational managers determine the resulting risk tolerance.

The term 'asset' or 'assets' is used in multiple frameworks and documents. For the purposes of this publication, 'assets' are defined as technologies that may comprise an information system. Examples include laptop computers, desktop computers, servers, sensors, data, mobile phones, tablets, routers, and switches. In instances where the authors mean 'assets' as they appear on a balance sheet, the word 'asset' will be proceeded by words such as 'high-level' or 'balance sheet' or 'Level 1' to differentiate context.

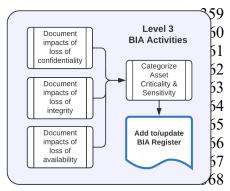


Figure 2: Level 3 BIA Activities

• Step C – As part of the CSRM process, the system owner will determine the extent to which every system or activity enables a mission/business-critical function (as illustrated in Figure 2). The criticality/priority direction from leaders, expressed through risk appetite/risk tolerance statements (Step B), is used to help determine what the impact of losses would be on confidentiality, integrity, or availability. That impact understanding and the basis for those determinations are recorded in the system BIA Register.

- $\bullet~$  Step D The analysis and results provide the input into the CSRM process illustrated in the diagram and described in NISTIRs 8286A, 8286B, and 8286C.
- Step E Residual risks, particularly those that impact critical and sensitive resources, are highlighted in the Level 2 risk registers as those CSRRs are normalized and aggregated. Of important note is that cybersecurity is one component of technology risk that feeds operational risks (OpRisk).
- Step F Enterprise leaders consider the results of ongoing risk activities reported through Level 2 CSRRs as integrated into an Enterprise Cybersecurity Risk Register (E-CSRR) and assess the aggregate impact of the Level 3 and Level 2 risks. This understanding of the composite impact on "mission/business-critical functions" (including OpRisk) is used to prioritize risk response based on enterprise finance, mission, and reputation consequences. <sup>5</sup> Composite understanding also helps to confirm that risks are within the stated risk appetite or to identify necessary adjustments. If adjustments are necessary, an action plan is created that will result in the appropriate increase or decrease of risk appetite to achieve the appropriate impact levels.

The BIA activities described in Figure 1 Steps A and C provide an opportunity to record information about enterprise assets, their value, and their relationship to enterprise risks. This asset management information supports recommendations from many risk management frameworks, including several from NIST, that encourage the use of an asset registry or repository to provide centralized knowledge management about the technology and data used to support the enterprise mission. For example, Cybersecurity Framework outcomes support an "asset inventory," including hardware, software, external connections or services, and network segments. The Privacy Framework category "Inventory and Mapping" (ID.IM-P) includes inventory outcomes for systems, products, services, organizational roles, data actions and their purposes, data elements, and data processing components. Understanding the many types of assets in use by and for the enterprise helps to evaluate the potential consequences of a loss and supports effective risk response and monitoring.

Operational risk is discussed more fully in NISTIR 8286C Section 3.1.

397 Once practitioners have determined the relative importance of various assets to the enterprise 398 mission, they can evaluate the impact of a partial or full loss of confidentiality, integrity, or 399 availability of those assets. As with other CSRM elements, this analysis (Step C) will be iterative 400 in that impact analysis will support risk identification, and the understanding of potential risks 401 informs impact determination (Step D). As system-level and organization-level CSRRs are 402 aggregated and correlated (Step E), enterprise risk managers will use the composite set of 403 information to determine the accuracy of previous risk analyses and assumptions. Specifically, 404 risk management plans and results, as portrayed through the aggregated risk registers, provide 405 details regarding residual risk, including the anticipated enterprise exposure. The integrated 406 understanding of all potential exposure – financial, missional, and reputational – is recorded in 407 the Enterprise Risk Profile (ERP) and helps enterprise leadership make informed risk decisions. 408 That enterprise-level understanding also provides leaders with valuable information to support 409 the next iteration of the CSRM cycle through criteria for asset classification, past performances 410 to inform quantifiable impact analysis, and a refined determination (Step B) of security 411 requirements and risk appetite for various asset classes.

- This cycle enables an equilibrium that helps to balance the value of enterprise assets with an
- optimization of resources for operating and protecting those assets given what is known about
- 414 the risks to those assets. Knowledge of asset value is gained throughout the life cycle through
- aggregated risk information, improving leaders' understanding of the potential impact of losses
- 416 to key assets. The value that is recorded in the BIA may extend well beyond replacement costs (a
- 417 traditional measure of cost). For example, while one can calculate the direct cost of research and
- development underlying a new product offering, the long-term losses of the potential theft of that
- 419 intellectual property could have more far-reaching impacts, including future revenue, share
- 420 prices, enterprise reputation, and competitive advantage.
- 421 It is important to remember that although Figures 1 and 2 show a high-level and serial process
- for managing risk, actual CSRM/ERM integration is very dynamic and is rarely this simple. Risk
- 423 conditions change frequently and drastically, so risk managers throughout the enterprise must
- stay in close communication and must be prepared for out-of-cycle adjustments.

#### 2.3 Determining Asset Value to Support CSRM Activities

- 426 Consistent asset valuation and impact analyses are important elements of enterprise risk strategy.
- 427 Enterprise leaders and their supporting managers review the enterprise mission objectives and
- 428 expected outcomes to develop the risk management strategy for the enterprise. These strategic
- considerations then provide input to consider and calculate the harm that would occur if those
- benefits were reduced or eliminated. The BIA process provides that consistent model for
- determining and documenting the intended value of an asset and the potential harm of a loss to
- that asset. BIA enables the consideration of any types of assets that enable the mission, many of
- 433 which are related to the correct functioning of operational technology and cyber-physical
- systems. It is important to continually evaluate the role of various types of ICT in consideration
- of the harmful effects of any incident that might degrade or disrupt enterprise capabilities or that
- 436 might have deleterious effects on the enterprise's reputation or finances. For example, traditional
- information technology is almost always important, but it can be equally important to ensure that
- a manufacturing system operates properly or that chemicals flow safely throughout an industrial

- plant. Each of the elements that enable both data and control signals should be included in the BIA.
- By recording the benefits provided by an asset in light of its contribution to the enterprise, the potential impacts of a loss to those assets can be determined (see Figure 3), particularly in terms of:
  - Mission Including direct or indirect support to corporate or agency products and services
    - Finance Benefits that will improve the enterprise's earnings (net revenue or return on investment for a government entity) or that will support fiscal capital and free cash flow for a business
    - **Reputation** Attributes that enable stakeholders (e.g., citizens, shareholders, regulators, partners) to view the enterprise in a favorable light and contribute to its well-being

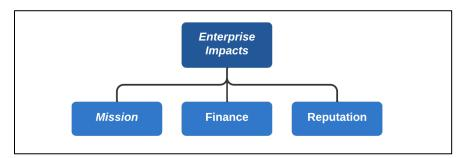


Figure 3: Impacts of Enterprise Assets for a Business or Agency

By documenting the harmful impacts of losses to enterprise assets, the BIA provides important input into the information security risk assessment process.

#### 2.4 Determining Loss Scenarios and Their Consequences

Historically, the BIA provides a consistent method for considering the impacts of disruptions to the delivery of products and services. While disruption (i.e., partial or full loss of availability) is an important impact to consider, the factors described above highlight the need to also consider high-level impacts from losses that occur to confidentiality and integrity. This high-level set of loss scenarios is related to but separate from the detailed risk scenarios that occur as part of the cybersecurity risk management (CSRM) process.

In preparation for the BIA, the system owner will determine sources of loss to the asset being discussed.<sup>6</sup> Threat modeling processes, such as the OCTAVE Allegro method, may help to develop scenarios about the impacts of critical or sensitive data being disclosed, modified, interrupted, or destroyed [OCTAVE]. These loss scenarios consider the enterprise risk strategy,

<sup>&</sup>lt;sup>6</sup> For federal systems, the system owner may be a program manager or business/asset owner and may represent the official responsible for the procurement, development, integration, modification, operation, maintenance, and disposal of a system. Non-federal entities may consider this role to be a business manager with oversight of the development, production, and operation of the information resource.

466 leadership's risk appetite and tolerance, and the mission, finance, and reputation factors 467 described in Section 2.3.

468 ISO 22317 points out that, to support consistency, many enterprises define a scale to aid in the 469

- classification or categorization of assets, as determined through the BIA process [ISO22317]. For
- 470 example, FIPS Publication 199 defines three levels (low, moderate, and high) of potential impact
- 471 on organizations or individuals should there be a breach of security (i.e., a loss of confidentiality,
- 472 integrity, or availability). These levels are determined based upon an assessment of whether a
- 473 loss could be expected to have a limited, serious, or severe adverse effect [FIPS199].
- 474 Loss scenarios should reflect partial as well as complete losses. It is important to analyze
- 475 "graceful degradation" scenarios and conditions under which assets continue to function but do
- 476 so in a diminished or limited capacity. As described above, these "partial" impacts include
- confidentiality and integrity issues as well as availability. The BIA also offers the opportunity to 477
- evaluate the potential impact of the timing of a loss event (e.g., threat event frequency, latency, 478
- 479 and duration), which has a significant influence on the harm that may result.
- 480 Ultimately, these loss scenarios will provide input into the CSRM process, including risk
- 481 scenario identification. NISTIR 8286A describes the need for risk identification as part of a
- 482 broader risk assessment, including for information security risk. It frames risk identification in
- 483 terms of four necessary inputs (parts A through D, as shown in Figure 4) that should be recorded
- 484 in the risk description cell of a CSRR. Combining these elements into a risk scenario helps to
- 485 provide the full context of a potential loss event. The use of this scenario-based approach helps
- 486 ensure comprehensive risk identification by considering many types of physical and logical
- 487 events that might occur.

488 489

492

493

494

495

496

497

498

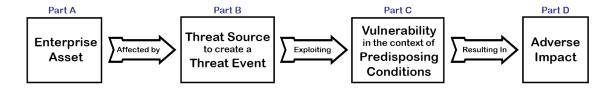


Figure 4: Elements of Information Risk Identification (from NISTIR 8286A)

490 The completion of the risk description column is composed of four activities that are detailed in 491 NISTIR 8286A, Subsections 2.2.1 through 2.2.4. The activities include:

- Part A Identification of the organization's relevant assets and their valuation
- Part B Determination of potential threats that might jeopardize the confidentiality, integrity, and availability of those assets
  - Part C Consideration of vulnerabilities or other predisposing conditions of assets that make a threat event possible
  - Part D High-level evaluation of the potential consequences if the threat source (part B) exploits the weakness (part C) against the organizational asset (part A)

- 499 Information learned while developing the loss scenarios helps to complete Part D of the risk
- scenario development, as depicted in Figure 4 By determining the various adverse impacts that
- might occur whether by intentional attacks, natural events, or inadvertent errors the enterprise
- will be able to support effective assessment, response, communications, and monitoring of
- information security risks. Notably, the goal is not to determine the probability that such a risk
- 504 could occur since that exercise is part of risk analysis. Rather, the analysis of business impact is
- 505 to predetermine what the various effects might be in order to enable risk managers to decide how
- critical and sensitive a particular business system is. Similar considerations apply to cyber-
- 507 physical systems and operational technologies.
- The risk management process relies on this foundation of asset categorization, enabling a tailored
- and cost-effective approach to balancing risk and reward. Business impact drives categorization
- 510 (sometimes called asset classification), which drives risk identification, which will later inform
- risk response, risk monitoring, and communication.
- Risk managers use their understanding of potential impacts to create the risk identification
- scenarios that are recorded in the risk description column of the CSRR and to the record impact
- value in the CSRR impact column. This information is recorded in the risk detail record (RDR),
- including the primary adverse impact, secondary adverse impact, and other relevant fields within
- 516 that template.
- 517 Since business impact is directly based on the effect that uncertainty will have on key enterprise
- functions, the analyst must gain the guidance of senior leadership regarding the determination of
- assets that are critical or sensitive. The relative importance of each enterprise asset (and its
- interdependencies and interconnections) will be a necessary input for considering the impact
- portion of the risk description (Part D in Figure 4) in the CSRR. Through these processes, a BIA
- supports communication and the prioritization of an enterprise approach to protecting and
- monitoring critical and sensitive assets (e.g., high value assets, or HVAs) in light of the
- 524 enterprise's mission.

#### 2.5 Business Impact Analysis in Terms of Criticality and Sensitivity

- Based on the information stored, transmitted, or processed by the asset being analyzed, risk
- 527 managers can determine the criticality and sensitivity of the system. The level of criticality can
- be calculated by examining the detailed harms that would result from the loss of availability of
- that asset. Similarly, the level of sensitivity can be calculated by examining the detailed harms
- that would result from the loss of integrity or confidentiality of that asset. The factors that
- determine severity are directly tied to the enterprise strategy (including the risk management
- 532 strategy).

525

- As with all risk management activities, the impact analysis processes are iterative. Value
- determination will depend on the impact of a loss of the asset, which will be determined by the
- threat and vulnerability scenarios. Actual risk analysis of a scenario can be performed using
- many methodologies, including root cause analysis, event trees, fault trees, bowtie diagrams, and
- failure mode effects analysis (FMEA) or failure modes, effects, and criticality analysis
- 538 (FMECA). NISTIR 8286A details methods for determining the likelihood of a scenario using
- these and other methods, as well as for using simulation (e.g., the Monte-Carlo technique) to

570

540 calculate probability. A key benefit of using such methodologies is the ability to better quantify 541 the criticality and sensitivity of an enterprise asset rather than using vague qualifiers. 542 The BIA does not directly address the identified risks, but the BIA-determined criticality and 543 sensitivity of a system will certainly influence risk management requirements and thereby drive 544 CSRM prioritization and risk remediation. For example, if the risk analysis indicates that failure 545 is probable for aging or obsolescent critical infrastructure, upgrades to or replacement of that 546 infrastructure may become a priority. 547 2.6 Using a BIA to Record Interdependencies 548 A valuable benefit of a BIA is that it provides an opportunity to record interdependencies and 549 their influence on enterprise benefits and risks. For example, a network router will have 550 significant enterprise importance if it enables a vital sales website. One of the most common uses 551 of a BIA is to record critical systems and identify the underlying infrastructure on which those 552 systems depend. 553 The BIA enables a much broader understanding, however. In the cybersecurity realm, use of the 554 BIA has historically been limited to calculations of quality-based and time-based objectives for 555 incident handling (including continuity of operations and disaster recovery). Because the BIA 556 serves as a nexus for understanding risk (which is simply the measurement of uncertainty on the 557 "system" impacted), it can be used to: 558 Determine appropriate risk appetite and tolerance values as part of enterprise risk 559 strategy;<sup>7</sup> 560 Develop performance and risk metrics that can be used to communicate and monitor CSRM activities, including those measures that have been determined to be key 561 performance indicators (KPIs) and key risk indicators (KRIs); 562 563 • Aid in the classification or categorization of systems (and components of systems); 564 Enable the escalation of risk notification, response, and related decisions; Support risk management requirements for the systems considered within the BIA; and 565 566 Enable effective monitoring based on the criticality and sensitivity of the systems 567 recorded.

OMB Circular A-123 defines risk appetite as "the broad-based amount of risk an organization is willing to accept in pursuit of its mission/vision. It is established by the organization's most senior level leadership and serves as the guidepost to set strategy and select objectives." The same document defines *risk tolerance* as "the acceptable level of variance in performance relative to the achievement of objectives."

Expanding the use of the BIA to include confidentiality and integrity considerations helps to

support a comprehensive risk analysis and, thus, improves CSRM effectiveness. The basis of

asset valuation on enterprise impact helps to better align risk decisions with the enterprise risk

571 strategy. As illustrated in Figure 1, CSRM/ERM integration helps to complete the cycle by 572 informing future iterations of impact analysis based on previous information gained through 573 CSRR aggregation. As organizational and enterprise leaders gain an understanding of the 574 aggregate risk exposure and potential composite impact, they can use that information to adjust 575 risk expectations (and possibly adjust business impact guidance to ensure an ongoing balance 576 between asset value, resource optimization, and risk considerations). 577 2.7 **Consistent Business Impact Analysis Through an Enterprise Approach** 578 The use of a consistent BIA template throughout the enterprise helps ensure that assets are 579 similarly categorized by all parties. Because valuation can be subjective, a documented 580 methodology supports prioritization and risk management by all participants. 581 The use of a common methodology also supports enterprise communication and collaboration to 582 better understand what constitutes sensitivity and criticality in each enterprise's unique context. 583 An example of such a methodology is described in the Criticality Analysis Process Model, 584 [NISTIR8179]. This model includes top-down and bottom-up analyses, connecting different 585 levels of the enterprise to support consistent and comprehensive assessments. NISTIR 8179 uses 586 the term "baseline criticality," which Supply Chain Risk Management Practices for Federal 587 Information Systems and Organizations, NIST Special Publication (SP) 800-161, defines as, 588 The identification of system and its components, whether physical or logical, that 589 are considered critical to an organization's mission. The reduced functional 590 capability, incapacity, or destruction of such systems and components would have 591 a significant adverse impact on an organization's operations (including mission, 592 functions, image, or reputation), assets, individuals, other organizations, and the 593 Nation. [SP800-161R1] 594 Similarly, Security and resilience – Business continuity management systems – Guidelines for 595 business impact analysis, ISO/TS 22317:2021, describes methods for documenting and 596 monitoring business system value, although it focuses primarily on availability considerations. 597 Notably, business impact is based on understanding the impact of losses on a critical or sensitive 598 "system." As described in Section 1, losses can range from a minor inconvenience to a partial 599 disruption to a catastrophic disaster, so it is helpful to use risk analysis techniques to simulate 600 and record these ranges. In many cases, an enterprise will continue to use networked systems 601 even during a compromise. Impact and loss should not be seen as binary states but rather factors 602 to use as inputs to the risk register and outputs to risk monitoring. 603 The term "system" could indicate one of many things comprised of some combination of 604 physical infrastructure, including hardware, software, firmware, communications/data flow, and 605 external equipment or services. Notably, many enterprise assets are "systems of systems." 606 Because these particular systems are complex and interconnected, they are noteworthy from a 607 risk perspective.

## 608 2.8 Using a BIA to Support an Enterprise Registry of System Assets

- The BIA also enables a centralized registry of important asset management information. This
- asset register enables review, monitoring, and communications about the characteristics of the
- asset (e.g., system, service, facility). The asset register also enables the documentation of contact
- information for those in various roles information that can be helpful during risk assessment
- and incident handling. Example contact information might include:
- Sponsor or business owner responsible for the asset
- System owner
- System operator or administrator(s)
- Security contacts
- Privacy contacts
- Characteristics of the physical devices (or services)
- Since asset management is an important element of cybersecurity risk management, this
- information is quite valuable for protecting the asset, detecting cyber events, responding quickly
- 622 to potential issues, and recovering services when necessary.
- 623 Cybersecurity incident responders often need readily available information regarding affected
- enterprise systems. The enterprise registry of business systems is a vital source of information
- about the systems and services that might be impacted by a cybersecurity event, the sensitivity
- and criticality of those assets, and important information about how to contact relevant
- stakeholders. As system owners and risk practitioners gain knowledge throughout the
- 628 CSRM/ERM integration cycle, the information in the asset registry must be updated to improve
- risk identification, accurate exposure consideration (based on realistic calculations of harmful
- impacts), and effective risk response. Proper maintenance also enables comparison of the asset
- register information to the CSRR and the enterprise risk register (ERR).

632 Conclusion 633 While business impact analysis has historically been used to determine availability requirements for business continuity, the process can be extended to provide broad understanding of the 634 potential impacts to the enterprise mission from any type of loss. The management of enterprise 635 636 risk requires a comprehensive understanding of the mission-essential functions (i.e., what must go right) and the potential risk scenarios that jeopardize those functions (i.e., what might go 637 638 wrong). 639 Enterprise leaders need a methodology to determine which assets enable the achievement of 640 mission objectives and to evaluate the factors that render assets as critical and sensitive. Based on those factors, enterprise leaders provide risk directives (i.e., risk appetite and tolerance) as 641 642 input to the BIA. System owners then apply the BIA to developing asset categorization, impact 643 values, and requirements for the protection of critical or sensitive assets. The output of the BIA is 644 the foundation for ERM/CSRM process, as described in the NISTIR 8286 series, and enables 645 consistent prioritization, response, and communication regarding information security risk. 646 Public- and private-sector enterprises must maintain a continual understanding of potential 647 business impacts, the risk conditions that might lead to those impacts, and the steps being taken 648 (as recorded in various risk registers and, ultimately, in the ERP). In many cases, when a company or agency is asked about risks, they are actually being asked to describe potential 649 650 impacts. An example of this is reflected in publicly traded enterprises' annual reports where the 651 first section describes the mission and business and the next section (Risk Factors) describes 652 potential events that might have a material adverse effect on the enterprise's financial position, 653 its ability to operate, or its corporate cash flow. Similar reports occur among public-sector 654 agencies and their administrative or legislative overseers. Adverse impacts can impair agency 655 funding and missions, so the BIA is equally important for public service enterprises. 656 Use of the BIA methodology to categorize the criticality and sensitivity of enterprise assets enables effective risk management and the subsequent integration of reporting and monitoring at 657 658 the enterprise level to ensure that risk and resource utilization are optimized in light of the value 659 of those assets.

#### References

660

The following external publications were referenced in this report.

[NISTIR8286] Stine K, Quinn S, Witte G, Gardner RK (2020) Integrating Cybersecurity

and Enterprise Risk Management (ERM). (National Institute of Standards and Technology, Gaithersburg, MD), NIST Interagency or Internal Report

(IR) 8286. https://doi.org/10.6028/NIST.IR.8286

[OCTAVE] Software Engineering Institute (2007) Introducing OCTAVE Allegro:

Improving the Information Security Risk Assessment Process. (Software Engineering Institute, Pittsburgh, PA), Technical Report CMU/SEI-2007-

TR-012. Available at

https://resources.sei.cmu.edu/asset\_files/TechnicalReport/2007\_005\_001

14885.pdf

[ISO22317] International Organization for Standardization/International

Electrotechnical Commission (2021) ISO/TS 22317:2021

Security and resilience — Business continuity management systems — Guidelines for business impact analysis (ISO, Geneva, Switzerland).

Available at https://www.iso.org/standard/79000.html

[SP800-161R1] Boyens J, Smith A, Bartol N, Winkler K, Holbrook A, Fallon M (2022)

Cybersecurity Supply Chain Risk Management Practices for Systems and

Organizations. (National Institute of Standards and Technology, Gaithersburg, MD), NIST Special Publication (SP) 800-161r1.

https://doi.org/10.6028/NIST.SP.800-161r1

[FIPS199] National Institute of Standards and Technology (2004) Standards for

Security Categorization of Federal Information and Information Systems. (U.S. Department of Commerce, Washington, DC), Federal Information

Processing Standards Publication (FIPS) 199.

https://doi.org/10.6028/NIST.FIPS.199

[NISTIR8179] Paulsen C, Boyens JM, Bartol N, Winkler K (2018) Criticality Analysis

Process Model: Prioritizing Systems and Components. (National Institute of Standards and Technology, Gaithersburg, MD), NIST Interagency or

Internal Report (IR) 8179. https://doi.org/10.6028/NIST.IR.8179

## Appendix A—Acronyms

Selected acronyms and abbreviations used in this paper are defined below	ow.
--------------------------------------------------------------------------	-----

665	ALE	Annualized Loss Expectancy

- 666 BIA Business Impact Analysis
- 667 CSRM Cybersecurity Risk Management
- 668 CSRR Cybersecurity Risk Register
- 669 DDIL Denied, Disrupted, Intermittent, and Limited Impact
- 670 ERM Enterprise Risk Management
- 671 ERP Enterprise Risk Profile
- 672 FMEA Failure Mode Effects Analysis
- 673 FMECA Failure Modes, Effects, and Criticality Analysis
- FOIA Freedom of Information Act
- 675 ICT Information and Communications Technology
- 676 IT Information Technology
- 677 ITL Information Technology Laboratory
- 678 IRP Incident Response Plan
- 679 KPI Key Performance Indicators
- 680 NPS NIST Publication System
- 681 POC Points of Contact
- 682 RDR Risk Detail Record
- 683 SSP System Security Plan