

NIST Interagency Report NIST IR 8286C-upd1

Staging Cybersecurity Risks for Enterprise Risk Management and Governance Oversight

Stephen Quinn Nahla Ivy Matthew Barrett Greg Witte R. K. Gardner

This publication is available free of charge from: https://doi.org/10.6028/NIST.IR.8286C-upd1



NIST Interagency Report NIST IR 8286C-upd1

Staging Cybersecurity Risks for Enterprise Risk Management and Governance Oversight

Matthew Barrett CyberESI Group, Inc.

Greg Witte Huntington Ingalls Industries

R.K. Gardner New World Technology Partners

This publication is available free of charge from: https://doi.org/10.6028/NIST.IR.8286C-upd1

September 2022 INCLUDES UPDATES AS OF 03-06-2024; SEE APPENDIX A



U.S. Department of Commerce Gina M. Raimondo, Secretary

National Institute of Standards and Technology Laurie E. Locascio, NIST Director and Under Secretary of Commerce for Standards and Technology

Stephen Quinn Computer Security Division Information Technology Laboratory

Nahla Ivy Enterprise Risk Management Office Office of Financial Resource Management Certain commercial entities, equipment, or materials may be identified in this document in order to describe an experimental procedure or concept adequately. Such identification is not intended to imply recommendation or endorsement by the National Institute of Standards and Technology (NIST), nor is it intended to imply that the entities, materials, or equipment are necessarily the best available for the purpose.

There may be references in this publication to other publications currently under development by NIST in accordance with its assigned statutory responsibilities. The information in this publication, including concepts and methodologies, may be used by federal agencies even before the completion of such companion publications. Thus, until each publication is completed, current requirements, guidelines, and procedures, where they exist, remain operative. For planning and transition purposes, federal agencies may wish to closely follow the development of these new publications by NIST.

Organizations are encouraged to review all draft publications during public comment periods and provide feedback to NIST. Many NIST cybersecurity publications, other than the ones noted above, are available at https://csrc.nist.gov/publications.

NIST Technical Series Policies

Copyright, Fair Use, and Licensing Statements NIST Technical Series Publication Identifier Syntax

Publication History

Approved by the NIST Editorial Review Board on 2024-03-06 Supersedes NIST IR 8286C (September 2022) https://doi.org/10.6028/NIST.IR.8286C

How to Cite this NIST Technical Series Publication:

Quinn S, Ivy N, Barrett M, Witte G, Gardner RK (2022) Staging Cybersecurity Risks for Enterprise Risk Management and Governance Oversight. (National Institute of Standards and Technology, Gaithersburg, MD), NIST Interagency or Internal Report (IR) NIST IR 8286C-upd1, Includes updates as of March 6, 2024. https://doi.org/10.6028/NIST.IR.8286C-upd1

Author ORCID iDs

Stephen D. Quinn: 0000-0003-1436-684X Nahla Ivy: 0000-0003-4741-422X Matthew Barrett: 0000-0002-7689-427X Gregory A. Witte: 0000-0002-5425-1097

Contact Information

nistir8286@nist.gov

National Institute of Standards and Technology Attn: Applied Cybersecurity Division, Information Technology Laboratory 100 Bureau Drive (Mail Stop 2000) Gaithersburg, MD 20899-2000

Additional Information

Additional information about this publication is available at <u>https://csrc.nist.gov/pubs/ir/8286/c/upd1/final</u>, including related content, potential updates, and document history.

All comments are subject to release under the Freedom of Information Act (FOIA).

Abstract

This document is the third in a series that supplements NIST Interagency/Internal Report (NISTIR) 8286, Integrating Cybersecurity and Enterprise Risk Management (ERM). This series provides additional details regarding the enterprise application of cybersecurity risk information; the previous documents, NISTIRs 8286A and 8286B, provided details regarding stakeholder risk direction and methods for assessing and managing cybersecurity risk in light of enterprise objectives. NISTIR 8286C describes how information, as recorded in cybersecurity risk registers (CSRRs), may be integrated as part of a holistic approach to ensuring that risks to information and technology are properly considered for the enterprise risk portfolio. This cohesive understanding supports an enterprise risk register (ERR) and enterprise risk profile (ERP) that, in turn, support the achievement of enterprise objectives.

Keywords

cybersecurity risk management; cybersecurity risk measurement; cybersecurity risk register (CSRR); enterprise risk management (ERM); key performance indicator (KPI); key risk indicator (KRI); risk acceptance; risk aggregation; risk avoidance; risk conditioning; risk mitigation; risk optimization; risk prioritization; risk response; risk sharing; risk transfer.

Reports on Computer Systems Technology

The Information Technology Laboratory (ITL) at the National Institute of Standards and Technology (NIST) promotes the U.S. economy and public welfare by providing technical leadership for the Nation's measurement and standards infrastructure. ITL develops tests, test methods, reference data, proof of concept implementations, and technical analyses to advance the development and productive use of information technology. ITL's responsibilities include the development of management, administrative, technical, and physical standards and guidelines for the cost-effective security and privacy of other than national security-related information in federal information systems.

Document Conventions

For this document, the terms "cybersecurity" and "information security" are used interchangeably. While information security is generally considered to be all-encompassing – including the cybersecurity domain – the term cybersecurity has expanded in conventional usage to be equivalent to information security. Likewise, the terms Cybersecurity Risk Management (CSRM) and Information Security Risk Management (ISRM) are used interchangeably based on the same reasoning.

Note to Readers

Readers are reminded that the NISTIR 8286 series, including NISTIR 8286C, provides voluntary recommendations and non-binding ERM guidance for the private sector. NISTIR 8286C references government-mandated federal agency enterprise and cybersecurity risk requirements (e.g., Office of Management and Budget Circulars A-123 and A-130) to demonstrate alignment with existing federal uses. Such references are included to provide guidance and to help bridge private and public ERM processes. However, these references must not be interpreted as mandates.

Readers may also be interested in the framework for integrating cybersecurity risk, a part of Information and Communications Technology (ICT) risk, with ERM. This is documented in NIST Special Publication (SP) 800-221, Enterprise Impact of Information and Communications Technology Risk: Governing and Managing ICT Risk Programs Within an Enterprise Risk Portfolio [12], and its companion framework document NIST SP 800-221A, Information and Communications Technology (ICT) Risk Outcomes: Integrating ICT Risk Management Programs with the Enterprise Risk Portfolio [13], which is a framework for integrating ICT and ERM.

Patent Disclosure Notice

NOTICE: ITL has requested that holders of patent claims whose use may be required for compliance with the guidance or requirements of this publication disclose such patent claims to ITL. However, holders of patents are not obligated to respond to ITL calls for patents and ITL has not undertaken a patent search in order to identify which, if any, patents may apply to this publication.

As of the date of publication and following call(s) for the identification of patent claims whose use may be required for compliance with the guidance or requirements of this publication, no such patent claims have been identified to ITL.

No representation is made or implied by ITL that licenses are not required to avoid patent infringement in the use of this publication.

Table of Contents

Executive Summary	1
1. Introduction	3
1.1. Purpose and Scope	4
1.2. Document Structure	5
2. Aggregation and Normalization of Cybersecurity Risk Registers	7
2.1. Aggregation of Cybersecurity Risk Information	7
2.2. Normalization of CSRR Information	7
2.3. Integrating CSRR Details	9
3. Integration of Cybersecurity Risk into the ERR/ERP	11
3.1. Operational and Enterprise Impact of Cybersecurity	12
3.2. Dependencies Among Enterprise Functions and Technology Systems	16
3.3. Enterprise Value of the ERP	17
3.4. Typical Enterprise Objectives, Functions, and Prioritization	
4. Risk Governance as the Basis for Cybersecurity Risk Management	20
4.1. Frameworks in Support of Risk Governance and Risk Management	20
4.2. Adjustments to Risk Direction	25
4.2.1. Adjustments to Cybersecurity Program Budget Allocation	26
4.2.2. Adjustments to Risk Appetite and Risk Tolerance	27
4.2.3. Reviewing Whether Constraints are Overly Stringent	28
4.2.4. Adjustments to Priority	28
5. Cybersecurity Risk Monitoring, Evaluation, and Adjustment	30
5.1. Key CSRM Mechanisms	31
5.2. Monitoring Risks	31
5.3. Evaluating Risks	33
5.4. Adjusting Risk Responses	
5.5. Monitor, Evaluate, Adjust Examples	35
References	37
Appendix A. Change Log	

List of Tables

Table 1. Examples of Cybersecurity Risk Normalization	8
Table 2. Examples of Risk Oversight Functional Roles and Responsibilities	20
Table 3. Cybersecurity Framework Steps as Aligned with CSRM/ERM Integration	23
Table 4. Examples of Proactive Risk Management Evaluation Activities	34

Table 5. Notional Example of MEA Activities	35
---	----

List of Figures

Fig. 1. NISTIR 8286 Series Publications Describe C-SCRM/ERM Integration	1
Fig. 2. NISTIR 8286C Activities as part of CSRM/ERM Integration	3
Fig. 3. Integration of Risk Registers to create E-CSRR, ERR, and ERP	12
Fig. 4. Notional Risk Breakdown Structure Depicting Enterprise Risk Impacts	14
Fig. 5. Notional Information and Decision Flows from Cybersecurity Framework	15
Fig. 6. Notional Enterprise Risk Profile (ERP) Example	16
Fig. 7. Cybersecurity Framework steps in Support of CSRM Integration	23
Fig. 8. Illustration of Enterprise CSRM and Coordination	26
Fig. 9. Monitor-Evaluate-Adjust cycle	30

Acknowledgments

The authors wish to thank all individuals, organizations, and enterprises that contributed to the creation of this document. This includes Lisa Carnahan, Amy Mahn, Matt Scholl and Kevin Stine of NIST; Larry Feldman and Daniel Topper of Huntington Ingalls Industries; and Mat Heyman of Impresa Management Solutions. Organizations and individuals who provided feedback on the public comment drafts include: Piyavauth Bhutrakarn, Julie Chua, Khairun Pannah, Rehana Mwalimu, Michael Young and the United States Department of Health and Human Services as part of the Cyber-ERM Community of Interest; Joel Crook, Dr. Pat Goguen, Denis Maratos, Michael Whitley and Andrew Resseguie of Consolidated Nuclear Security, LLC; Scott Bouboulis of CTIA; Jamie Ferguson and Lori Potter of Kaiser Permanente; Kelly Hood of Optic Cyber Solutions; Edward J. DeMarco, Jr. of the Risk Management Association; and Amy Hamilton of the U.S. Department of Energy.

Executive Summary

This NIST Interagency Report (NIST IR) explores the methods for integrating disparate cybersecurity risk management (CSRM) information from throughout the enterprise to create a composite Enterprise Risk Profile (ERP) to inform company executives' and agency officials' enterprise risk management (ERM) deliberations, decisions, and actions. It describes the inclusion of cybersecurity risks as part of financial, valuation, mission, and reputation exposure. **Fig. 1** expands the enterprise risk cycle from previous reports to remind the reader that the input and sentiments of external stakeholders are a critical element of risk decisions.¹

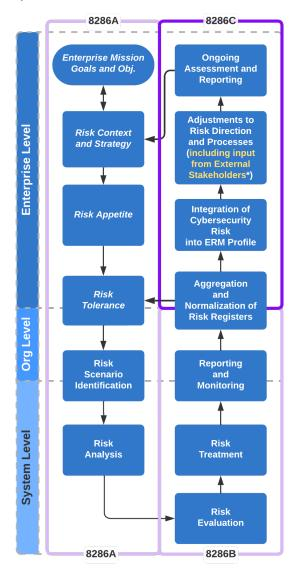


Fig. 1. NISTIR 8286 Series Publications Describe C-SCRM/ERM Integration

The importance of information and technology risks to the enterprise risk posture makes it critical to ensure broad visibility about risk-related activities to protect enterprise reputation, finances, and objectives. A comprehensive enterprise risk register (ERR) and enterprise risk profile (ERP) support communication and disclosure requirements. The integration of CSRM activities supports understanding of exposures related to corporate reporting (e.g., income statements, balance sheets, and cash flow) and similar requirements (e.g., reporting for appropriation and oversight authorities) for public-sector entities.

This NIST IR explores the methods for integrating disparate cybersecurity risk management (CSRM) information from throughout the enterprise to create a composite understanding of the various cyber risks that may have an impact on the enterprise's objectives. The report continues the discussion where NISTIR 8286B concluded by focusing on the integration of data points to create a comprehensive view of opportunities and threats to the enterprise's information and technology. Notably, because cybersecurity risk is only one of the dozens of risk types in the enterprise risk universe, that risk

¹ Key external stakeholders include shareholders, strategic partners, regulators, constituents, allies, and legislators.

understanding will itself be integrated with similar aggregate observations of other collective risk points.

NISTIR 8286C discusses how risk governance elements such as enterprise risk strategy, appetite, tolerance, and capacity direct risk performance. By monitoring the results of CSRM activities at each hierarchical level, senior leaders can adjust various governance components (e.g., policy, procedures, skills) to achieve risk objectives. This report describes how the CSRM Monitor, Evaluate, and Adjust (MEA) process supports enterprise risk management. This process also supports a repeatable and consistent use of terms, including an understanding of how the context of various terms can vary depending on the enterprise's perspective. That understanding helps to ensure effective CSRM communication and coordination.

While ERM is a well-established field, there is an opportunity to expand and improve the body of knowledge regarding coordination among cybersecurity risk managers and those managing risk at the most senior levels. This series is intended to introduce this integration while recognizing the need for additional research and collaboration. Further points of discussion include NISTIR 8286D's focus regarding a business impact assessment (BIA), which is a foundation of understanding exposure and opportunity [4]. NIST also continues to perform extensive research and publication development regarding metrics – a topic that will certainly support ERM/CSRM performance measurement, monitoring, and communication.

NISTIR 8286C continues the discussion regarding the inclusion of CSRM priorities and results in support of an improved understanding about organization and enterprise impacts of cybersecurity risks on financial, reputation, and mission considerations.

1. Introduction

This document provides guidance that supplements NIST Interagency or Internal Report (NISTIR) 8286, *Integrating Cybersecurity and Enterprise Risk Management (ERM)* [1]. NISTIR 8286C is the third in a series of companion publications that provide guidance for implementing, monitoring, and maintaining an enterprise approach designed to integrate cybersecurity risk management (CSRM) into ERM.² Readers of this report will benefit from reviewing the foundation document, NISTIR 8286, since many of the concepts described in this report are based on practices and definitions established in that NISTIR. Each publication in the series, as illustrated in **Fig. 2**, provides detailed guidance to supplement topics from NISTIR 8286.

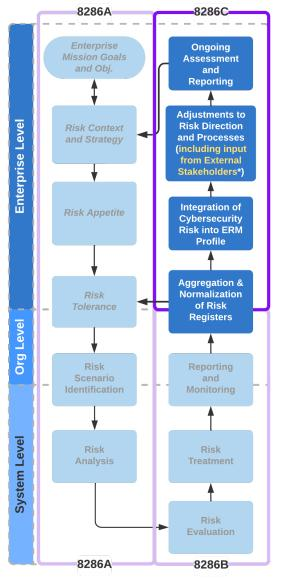


Fig. 2. NISTIR 8286C Activities as part of CSRM/ERM Integration

Activities in dark blue boxes are described in this report and are identified below; those in other documents are shown in a lighter shade.

- NISTIR 8286A details the context, scenario identification, and analysis of the likelihood and impacts of cybersecurity risk. It also includes methods to convey risk information, such as cybersecurity risk registers (CSRRs) and risk detail records [2].
- NISTIR 8286B describes ways to apply risk analysis to help prioritize cybersecurity risk, evaluate and select appropriate risk responses, and communicate risk activities as part of an enterprise CSRM strategy [3].
- NISTIR 8286C (this report) describes processes for aggregating information from CSRM activities throughout the enterprise. As that information is integrated and harmonized, organizational and enterprise leaders monitor the achievement of risk objectives, consider any changes to risk strategy, and use the combined information to maintain awareness of risk factors and positive risks (or opportunities).

² For the purposes of this document, the terms "cybersecurity" and "information security" are used interchangeably.

The terms *organization* and *enterprise* are often used interchangeably. This report defines both an organization and an enterprise as an entity of any size, complexity, or positioning within a larger organizational structure (e.g., a federal agency or company). It further defines the *enterprise level* as a unique type of organization, one in which individual senior leaders govern at the highest point in the hierarchy and have unique risk management responsibilities, such as fiduciary reporting and establishing risk strategy (e.g., risk appetite, methods). Notably, government and private industry CSRM and ERM programs have different oversight and reporting requirements (e.g., accountability to Congress versus accountability to shareholders), but the general needs and processes are similar.

1.1. Purpose and Scope

NISTIR 8286C brings the elements from preceding documents together to help inform decisions by leaders throughout the enterprise. Those decisions include intentional steps to capitalize on opportunities and proactive steps to avoid harmful surprises that might derail those opportunities. Managers at all enterprise levels depend on senior leaders to define the mission and objectives for the enterprise, and those senior leaders depend on risk practitioners to take appropriate actions and to report those actions in a consistent and timely manner. Managing cybersecurity risks (especially as part of ERM activities) can be highly beneficial. For example, in non-governmental entities such management often has a positive impact on an enterprise's ability to obtain cybersecurity insurance coverage, possibly reducing premiums or raising the coverage threshold.

This NISTIR series has focused heavily on the use of risk registers to record and share information within and among hierarchical levels. The authors have worked to make it clear that the goal of risk management is not simply to maintain lists of risks but to support effective decision-making at each of those levels. The CSRR is one of many tools to help managers and leaders continually monitor activities, evaluate available options (both to exploit opportunities and to mitigate potential harms), and adjust actions in such a way as to ensure mission success. NISTIR 8286C describes the integration of the various CSRM activities, as described within the CSRRs, to contribute to a prioritized profile of the enterprise's risk. As with other risk elements, the maintenance of an enterprise risk profile (ERP) itself is not a goal but simply another tool for helping senior leaders and enterprise executives chart and maintain a course for achieving mission success.

In support of transforming lists of risks and actions into a prioritized ERP, NISTIR 8286C describes four key ERM activities:

- 1. Aggregation of CSRM data from throughout the enterprise to create a composite CSRM understanding;
- 2. Integration of data regarding key cyber risks that should be included in overarching enterprise-level risk artifacts, such as the ERR and ERP;
- 3. Adjustments to risk direction (including risk limits and risk treatment options) within governance system components to optimize enterprise CSRM results; and

NIST IR 8286C-upd1 September 2022

4. Monitoring and reporting at various hierarchical levels to maintain situational awareness regarding changes to the risk landscape and CSRM outcomes.

These activities are part of an ongoing cycle. As adjustments are made to the ERM direction and activities, the results are reported to keep stakeholders informed and to improve subsequent risk assessments. The cycle also helps to confirm or improve decisions regarding the value and categorization of important assets that enable mission-critical (and mission-essential) functions—this determination is important to support the business impact analysis (BIA) from a loss or degradation to such assets. Additional information about BIA and asset valuation is available in NISTIR 8286D [4].

Because cybersecurity risk is only one of the dozens of risk types in the enterprise risk universe, cyber risk understanding will be integrated with similar aggregate observations of other collective risk points. When all of this data is collected and analyzed by those in an enterprise risk governance role, those senior leaders will be able to create or maintain a comprehensive ERR and ERP, enabling effective stakeholder communication regarding ERM effectiveness, changes to the entity's risk posture, and achievement of enterprise ERM strategy.

This publication discusses how risk governance elements such as enterprise risk strategy, appetite, tolerance, and capacity direct risk performance. By monitoring the results of CSRM activities at each hierarchical level, senior leaders can adjust various governance components (e.g., policy, procedures, skills, governance structures) to achieve risk objectives.

1.2. Document Structure

This publication provides recommendations for integrating CSRM information as documented in the CSRR and other communications artifacts, evaluating necessary adjustments based on the enterprise's risk strategy, and highlighting key risks that should be included in the enterprise risk documentation. Each of the sections below provides information and recommendations for integrating CSRM data and helping to evaluate enterprise-level risks based on their potential to impact enterprise mission and objectives.

The document is organized into the following major sections:

- Section 2 describes the aggregation of CSRM information from various sources.
- Section 3 describes methods for integrating cyber risk details into an enterprise-level cybersecurity risk register, providing awareness and reporting capabilities to inform stakeholders about key risks, and supporting updates to the ERR and ERP.
- Section 4 reviews the enterprise governance system and components for maintaining a comprehensive cybersecurity management program. It describes example methodologies that will help inform strategic adjustments and ongoing assessments.
- Section 5 describes processes for monitoring cybersecurity risk conditions, evaluating potential options for how to respond to changes, and adjusting the risk strategy or risk management activities.

- The References section provides links to the external sites or publications referenced in this publication.
- Appendix A contains the acronyms and abbreviations used in this publication.

2. Aggregation and Normalization of Cybersecurity Risk Registers

The NISTIR 8286 series has presented the value in using a consistent cybersecurity risk register (CSRR). The precise contents and format will vary by enterprise but generally follow the structure that has been illustrated throughout this series.

2.1. Aggregation of Cybersecurity Risk Information

The activities described in NISTIRs 8286A and 8286B provide guidance to help complete the CSRR for a given system, using that form to record information about known risk scenarios, analysis of their impact, and actual or planned activities to respond to those risks. Section 2.5 of NISTIR 8286B contains information about steps for conditioning information in the CSRRs to ease subsequent integration; that integration represents the next activity in CSRM/ERM coordination. Some of these system-level risks, as recorded in CSRRs, represent operational risks that must be considered within operational risk management (ORM) processes (described in Section 3.1).

Aggregation activities are performed using the hierarchical levels described in NISTIR 8286A Figure 3.³ System-level CSRRs are combined with others from the same lower-level organization (e.g., business department, branch office, division). In a similar way, the now-combined CSRRs at the organization level (e.g., business unit, government bureau) and enterprise level are aggregated and normalized. The method for managing the risk identifier (ID) is left to the practitioner, but a source ID (e.g., "System A" CSRR risk ID #1 might be tagged as aggregated risk ID A-1) is required to support the ability to trace a risk back to the original register.

2.2. Normalization of CSRR Information

While aggregation is occurring, the cybersecurity risk manager will also be normalizing the information contained in the various CSRRs. As data points are brought together, there will likely be some risks that occur so infrequently (or are of low enough consequence) that they do not merit inclusion in the next level CSRR. Integration decisions depend on the use of a common risk rating scheme that enables risk assessments to be translated and integrated at higher enterprise levels.

At a minimum, the normalization process at the higher level (e.g., for the enterprise CSRR) should use the same rating criteria to enable comparison and tracking. This typically includes definitions for how negative (and positive) consequences and likelihood are to be measured to allow comparability across assessment results. Risk criteria may also describe how time factors, such as risk velocity, should be considered in determining the risk severity. As noted in this series, risk criteria may also consider the organization's objectives and internal/external context. Criteria for risk escalation or risk elevation may also be considered as part of the equation for whether specific cybersecurity risks meet the minimum threshold for enterprise-level discussion. For example, enterprise leaders may note shared risks that represent a broad

³ While integration might take place across many risk disciplines, this report series is focused on cybersecurity risk management and will only describe activities related to the CSRRs.

threat that should be addressed through centralized risk mitigation, or they may identify a reputational risk that demands immediate preventative action.

During normalization, risk managers review the results from the various CSRRs to support consistent risk treatment and communication. Some examples of risk normalization are described in **Table 1**. A key element of normalization is the identification and resolution of cases where a similar risk scenario is treated differently by different enterprise participants. There may be no issue with such a difference since context and circumstances might be different, but the underlying cause should be understood, and the disparity should be recognized.

Normalization Activity	Notional Examples
De-duplicate and combine identical or similar risks	• An external attacker deploys a remote access tool and exfiltrates the plans for the company's upcoming merger.
	 External threat actors steal information about marketing plans through malicious code deployed in the sales department.
	 Malicious parties plant a web shell in an external site that enables them to access documents stored in the Legal Affairs shared document folder, resulting in the loss of critical corporate information.
Reprioritize according to ERM appetite, tolerance, and sensibilities	 Since priorities have been established at organization and system levels, it may be necessary to review their collective priority and recommend adjustments to a higher or lower priority.
Resolve CSRR Disparities	One of two alternatives might be applied:
	• The combined risk description could be listed in the CSRR for each risk response selected by system owners at lower levels. If two system owners had mitigated the above exfiltration risk and one had chosen to accept it, then the risk would appear in the combined CSRR twice, with each row indicating the number of times the relevant risk was selected.
	• The combined cybersecurity risk would be included once in the CSRR, with both of the responses included in the risk response type column.
Adjudicate Key Risks	• Those risks that warrant tracking and further communication in the enterprise-level CSRR (E-CSRR) are highlighted and reviewed by enterprise-level risk managers.

Table 1. Examples of Cybersecurity Risk Normalization

The categories of each cybersecurity risk in each register are likely to be limited and consistent, so that column provides a practical key for the initial sorting exercise. After all the risks at a given level are combined, aggregation is a straightforward activity but may require some manual adjustment. Various risk owners will likely use differing risk descriptions for the same scenario.

For example, consider that three similar risks relating to the exfiltration of sensitive documents, such as internal business documents, patient health records, and employee financial information, might be recorded from various lower-level organizations within the enterprise of the same business unit. The risk manager of that business unit would transliterate these cybersecurity risks into a single representative risk on the business unit's CSRR, perhaps "External malicious party uses malicious code to exfiltrate sensitive business-related documents." In this case, the risk must describe the type of information that is at risk of theft, since the loss of internal business documents, patient healthcare records, and employee financial information might each represent varying likelihood and impact.

The criteria for delineating these factors will be determined by each enterprise. For example, if sufficiently detailed risk appetite and risk tolerance statements have been recorded, they might provide input into those risk criteria.

It is important to note that the activities described in this report are solely intended to support enterprise information gathering and reporting. Actions for an immediate response, escalation, and notification for any particular risk event should be handled through the enterprise's incident response processes. Similarly, raw risk information from each CSRR should be fully available for any manager's review. Aggregated summarization is a valuable reporting tool but should not impede the ability of managers to review specific risk decisions. The reader should also remember that, while aggregation methods and algorithms are helpful, these formulas and data are not intended to take the place of management experience and prudent judgement.

Aggregating the risk analysis from multiple CSRRs follows the same approach as that described in NISTIR 8286A, Section 2.3, Detailed Risk Analysis. The method will vary by enterprise, but, for example, a three-point estimation could be used to complete the likelihood and impact columns on the combined register. Using the lowest observed value as the best case, the highest value as the worst case, and the mean value of the others as the most likely, the business unit risk manager could calculate these values. That manager could also apply their knowledge of the personnel and processes used to generate the CSRRs (e.g., a particularly detailed estimate might influence the understanding of the most likely value).

2.3. Integrating CSRR Details

For some enterprises, aggregation of these risk analysis and risk response values may be more art than science. Some organizations have skilled practitioners with actuarial experience who can statistically aggregate multiple data points and draw a scientific conclusion about the likelihood and impact (and, therefore, exposure rating) of various risks. Other organizations will simply work to normalize a list of highs and lows, with risk managers using their best judgment to estimate the combined exposure. Because the process of analyzing and responding to risk factors is highly iterative, an enterprise might need to begin with qualitative risk values and identify opportunities to increasingly apply quantitative approaches as more information and history become available.

It may be helpful to recall that the exercises in NISTIR 8286C are primarily communicative, sharing information after risk response has been implemented. The information provides

valuable data that will guide enterprise-level risk decisions, but the level of precision needed at higher hierarchical levels will likely be less than is needed at the system level.

Completion of the remaining columns presents opportunities for enterprise determination as follows:

- For an aggregation of the risk response cost column, an organization-level risk manager may wish to record a statistically weighted average of the risk response costs in some cases. In other cases, the manager may wish to provide a total cost allocated across all subsidiary systems and organizations.
- The column for risk owner should indicate an organization-level representative who has the accountability and authority to manage that risk. Risk ownership is a key information point that must be carefully considered and applied. The party designated as the risk owner must be continually knowledgeable about relevant risk conditions and must also have the accountability and authority to manage the risk. Since risk conditions may change as information is aggregated, responsibility and accountability should be periodically reviewed (e.g., monthly) to ensure that the risk owner is the appropriate designee.
- Risk status for each aggregated cybersecurity risk should use a consistent set of indicators. Status could be a simple indicator (e.g., open, closed, pending, waived, transferred) or provide a more detailed explanation (e.g., "risk accepted pending review by the Jan. 24 quarterly risk committee meeting").

While the methods and algorithms used will vary by enterprise, there should be a consistent risk aggregation strategy that is expressed as part of CSRM policy within a given enterprise. Given the roll-up process, CSRM – working in conjunction with enterprise risk managers – can include relevant risk policy statements, such as requirements for registering risks, regular updates, and communications about risk activities with enterprise managers and leadership.

Through these procedures and by policy statements, the various cybersecurity risks are integrated into a comprehensive enterprise-level CSRR (or E-CSRR). Note that the processes are described as a bottom-up integration, but real-world scenarios are likely to be interactive and iterative. Integration is important for gathering data and provides opportunities for analysis and adjustment, which are described in the next section.

3. Integration of Cybersecurity Risk into the ERR/ERP

Each of the steps described thus far in the NISTIR 8286 series contributes to an enterprise-wide understanding of the strengths and weaknesses of cybersecurity risk. As has been pointed out, cyber risk is only one of many risks in the risk universe, but, considering the extensive dependency of the modern enterprise on information and technology, cybersecurity represents an important subset of the overall risk picture. That overall picture, for most enterprises, is an Enterprise Risk Register (ERR), which reflects the major enterprise-level risks that require sustained management attention. A companion artifact, the Enterprise Risk Profile (ERP), describes a selected and prioritized subset of top risks from the ERR.

For federal entities, the U.S. Office of Management and Budget (OMB) Memorandum A-123 requires an ERP [5]. It states,

The primary purpose of a risk profile is to provide a thoughtful analysis of the risks an agency faces toward achieving its strategic objectives and arising from its activities and operations. The risk profile assists in facilitating a determination around the aggregate level and types of risk that the agency and its management are willing to assume to achieve its strategic objectives.

The federal ERM playbook further points out that the risk profile differs from a risk register in that it is a prioritized inventory of the most significant risks identified and assessed through the risk assessment process versus a complete inventory of risks [6].⁴ This statement supports ERP use by private-sector entities, as well, since the profile and the registers that inform it enable evidence and periodic reviews (e.g., year-over-year comparison, previous quarter, trailing twelve months) of stakeholder decisions, disclosures, and budget adjustments.

Fig. 3 illustrates the flow of risk communication recorded in various risk registers to inform the creation of the ERR and – once the ERR contents are prioritized for enterprise objectives – the ERP. While this illustrates the flow of information into the ERP, the reader should remember that this is an iterative and cyclical process. Management of the ERR and ERP drives strategic planning and direction that cascade through the enterprise as part of the standard ERM process.

⁴ The United States' Chief Financial Officers Council, Performance Improvement Council Playbook: *Enterprise Risk Management for the U.S. Federal Government*, provides extensive information regarding ERP formation, including foundational questions listed in its Appendix D. While the publication is provided for U.S. federal agencies, it is useful for any organization that seeks to develop a prioritized and informative understanding of enterprise risk conditions.

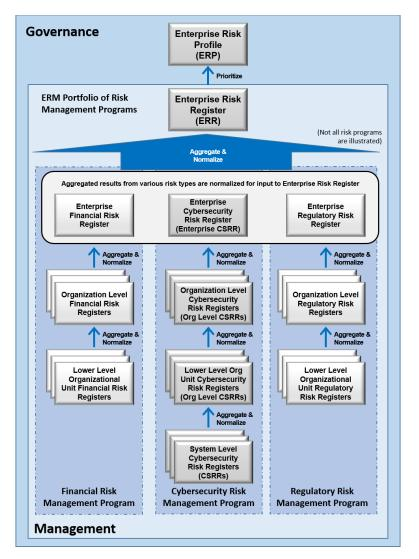


Fig. 3. Integration of Risk Registers to create E-CSRR, ERR, and ERP

3.1. Operational and Enterprise Impact of Cybersecurity

To better interpret the enterprise impact of various cybersecurity risks in the E-CSRR (enterprise-level CSRR), and as a prerequisite for contributing to the ERR, the enterprise-level risk managers will consider the primary types of consequence into which these risks can be organized. While technology has long been a risk consideration, the increasing complexity and reliance on cyber-connected systems introduce new exposures. For example, while technology failures have always represented as a risk, highly-connected systems and sensors, as part of the Internet of Things, are affected by latency and duration, as well. Many of the information technology (IT) and operational technology (OT) dependencies (for both criticality and sensitivity) can be recorded in a business impact assessment (BIA). As with other elements of the risk management life cycle, asset valuation drives an understanding of exposures (including those with impacts on the balance sheet, revenue, and cash flow). This understanding of

exposure enables improved risk assessment, response, and monitoring results throughout the enterprise based on stakeholder governance and direction.

A subset of the risks described in the enterprise CSRR represent potential losses that could jeopardize one or more aspects of operations. Senior leaders (e.g., Chief Information Security Officer) will determine whether a failed internal process (related to enterprise people, process, technology, or governance) will directly cause a significant operational impact, which would subsequently present a mission, financial, or reputation enterprise impact.

From the ERM perspective (e.g., Chief Risk Officer, Board Risk Committee), the cybersecurity risk consequences to finance, mission, and reputation inform deliberations of enterprise operational risk (OpRisk) alongside other enterprise risks (e.g., market risk, credit risk, geopolitical risk). OpRisk response activities directly protect mission operations. An example of this is the *Principles for the Sound Management of Operational Risk* described by the Basel Committee on Banking Supervision [7]. It describes operational risk management (ORM), stating that "Operational risk is defined as the risk of loss resulting from inadequate or failed internal processes, people and systems or from external events. This definition includes legal risk but excludes strategic and reputational risk."⁵ Enterprise leaders, particularly those in the financial industry, should define these OpRisk parameters as part of enterprise risk strategy.

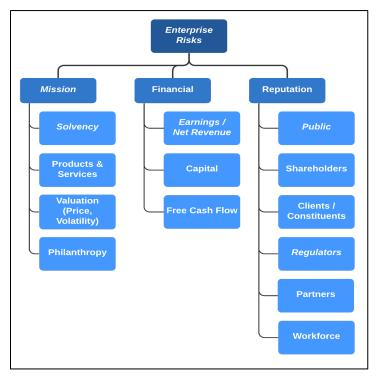
In addition to the E-CSRR, ERM officials use the information about enterprise cybersecurity risks to dynamically prioritize risks in the context of achieving the enterprise objectives – strategic, operations, reporting, and compliance – to develop the ERP. These four categories are further described in OMB Circular A-123 (2016) [5]. In its revised ERM framework, the Committee of Sponsoring Organizations of the Treadway Commission (COSO) more fully emphasizes the connection among risk, strategy, and performance, and the revised framework's name reflects that change [8].⁶ COSO posits that risks are to be considered both in strategy-setting and implementation (performance against objectives). Risk practitioners should use these integration and communication processes to manage risks and align activities with the enterprise's business strategy.

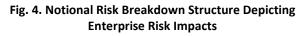
For these reasons, there is a need for a dynamic and iterative process of connecting the entity's understanding of cybersecurity risk with its strategy. To allow for comparability of risks at an ERP level, a common set of risk criteria should be utilized, similar to normalization at the E-CSRR level. The ERM function may have established a unique lexicon for enterprise risks that should be considered when communicating risks at Level 1. To ensure the relevance and effective translation of cybersecurity risks at the enterprise level, the chief information security officer (or their equivalent), who is familiar with stating risks in terms of strategic and business impacts, will need to coordinate with existing ERM functions.

⁵ More information about the Basel Committee on Banking Supervision is available from <u>https://www.bis.org/publ/bcbs195.pdf</u>.

⁶ COSO ERM Framework: *Enterprise Risk Management–Integrating with Strategy and Performance* (2017). The Committee of Sponsoring Organizations of the Treadway Commission (COSO) is a joint initiative of five professional organizations and is dedicated to helping organizations improve performance by developing thought leadership that enhances internal control, risk management, governance, and fraud deterrence.

Fig. 4 illustrates a notional risk breakdown structure that aligns cybersecurity risks with enterprise purposes and impacts:





- **Financial:** Practices that represent exposure to net income, capital, cash flow, and solvency factors, including appropriations and investments.
- **Reputation:** Considerations that might be measurable through key stakeholder surveys or sentiment analysis.
- **Mission:** Risk conditions that affect the enterprise's ability to achieve objectives.
- Secondary Impacts: Risk considerations that relate to secondary (or even tertiary) impacts from cascading consequences. For example, a risk that impedes mission objectives may have a subsidiary reputational impact that may subsequently cause a financial impact. Negative sentiment from a regulator or legislator may impede funding or authorities, restricting operations and, ultimately, mission achievement.

NIST often references a strategic view at the enterprise level, supported by business units that implement that strategy and are in turn supported by information and systems that enable tactical implementation of the enterprise objectives. For nearly 10 years, NIST has maintained the Cybersecurity Framework that helps provide an enterprise action plan to develop and refine that understanding, as illustrated by the Information and Decision Flows diagram from that framework (**Fig. 5**) [9]. Notably, while the Cybersecurity Framework (CSF) was created to help

providers of critical infrastructure better integrate CSRM into ERM, it was developed and has been implemented in such a way that it is useful for any organization.

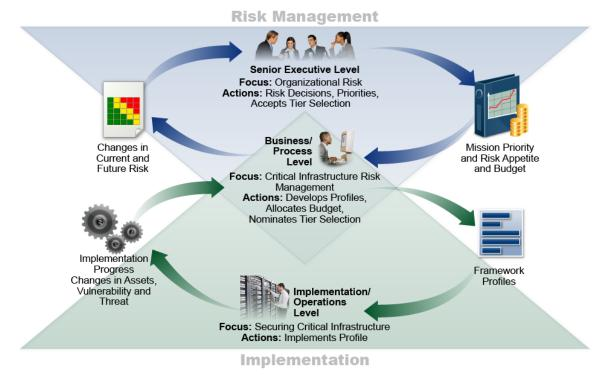


Fig. 5. Notional Information and Decision Flows from Cybersecurity Framework

This framework process can also help manage the pursuit of opportunities. The NISTIR 8286 series has stressed the importance of recording and acting upon positive risk. Each risk aggregation, normalization, and integration activity should identify the impacts of beneficial uncertainty that will accentuate the likelihood of achieving enterprise objectives. Examples could include recognition that the addition of machine-learning technology would significantly increase the throughput of the enterprise research team and could lead to expansion into new marketing areas; or that the addition of high-availability services for the enterprise web server will improve availability from 93.4 % to 99.1 % over the next year and will also improve market share by 3 % due to improved customer satisfaction.

Comments received throughout the development process of this series continue to reflect the fact that the management of positive risk represents a field of interest that is new to many readers and merits further exploration. In that way, the topic itself represents a positive risk or opportunity for the risk community to create a more balanced approach to considering, measuring, and managing the uncertainty of all types in pursuit of the enterprise mission.

The ERR informs the ERP once the risks are prioritized at the highest level of the Risk Management Function in the enterprise, as depicted in **Fig. 5**. The ERP is a subset of carefully selected risks from the larger ERR. As the federal ERM playbook points out, there is no single best way to document a risk profile. It should, however, show the connection among objectives, risks, risk changes over time, and proposed risk response information. A notional example is provided in **Fig. 6**.

	STRATEGIC OBJECTIVE – Improve Program Outcomes						
Risk	Exposure		Assessmen	t	Current Risk	Current Risk Proposed Risk	Risk
Description	Factors	Last	Current	Residual	Response	Response	Owner
Agency X may fail to achieve program	Impact	High	High	High	REDUCTION: Agency X has developed a	Agency X will monitor the capacity of	Drimon
targets due to a lack of capacity at program partners.	Likelihood	High	High	Medium	program to provide program partners with technical passistance	program partners through quarterly reporting from partners.	Primary – Program Office

Fig. 6. Notional Enterprise Risk Profile (ERP) Example

The ERP reflects assessments of mission, financial, and reputation exposures organized according to the four enterprise objectives. They may be full-value exposures or modified (and so noted) by the likelihood assessments of enterprise leaders. At the top enterprise level, ERM officials have the prerogative to add their judgment of likelihood and impact as part of the normalization process, along with other members of the enterprise risk executive function. When this occurs, it presents an opportunity for these senior leaders to initiate dialogue with the original risk managers to resolve any disparity. While the ERM process helps drive the discussion and calculation of likely risk scenarios, recent natural disasters have demonstrated that actual consequences can far exceed initial loss expectations. Enterprise executives should continually observe industry trends and actual occurrences to readjust likelihood and impact estimations and reserves based on a changing risk landscape. ERPs should also reflect comparable occurrence incidents and trends for the subject enterprise and peer organizations.

3.2. Dependencies Among Enterprise Functions and Technology Systems

Various external factors may also influence priority. For example, a new move toward digital transformation may heighten sensitivity to cybersecurity risks. For federal agencies, recent Executive Orders have established supply chain risk management and secure software development as priority focus areas, so those might become key areas of consideration for the ERP. Risks related to high value assets (HVAs) and critical enterprise functions represent key dependencies that should be factored into decisions and reporting.⁷

As with many processes in risk management, prioritization is likely to be an iterative progression. As the aggregation of CSRM risks provides an understanding of and visibility into particular cybersecurity risk types, they might gain the attention of senior leaders and become

⁷ The valuation of enterprise assets, including the determination of HVAs, is described in Section 2.2.1 of NISTIR 8286A.

a priority point of focus for subsequent reporting periods. This may, in turn, promote increased scrutiny of the extent to which those risks exist within the enterprise.

Objectives are rarely tied directly to a cybersecurity activity but are instead related to a particular set of technical resources. For example, a new customer service offering online sales will have dependencies on various types of technology, such as networks, external payment card processors, and web servers. As mentioned above, the organization may draw upon the information provided by one or more BIA analyses and possibly companion analyses in the form of Privacy Impact Assessments (PIAs).⁸ At the enterprise hierarchical level, the BIA might be used to consider the impact of cybersecurity risks on balance sheet assets and risk-weighted assets. The analysis may also record potential impacts on real-time control signals or sensor readings (such as might impact cyber-physical systems or operational technology). In each of these cases, understanding the dependencies and impacts may be strongly influenced by the potential duration or latency of cybersecurity events.

The BIA provides the connection between technology systems and enterprise risks, helping to inform the understanding of how entries in the E-CSRR may impact enterprise services. The BIA is essential for identifying:

- Business, mission, and enterprise functions;
- The relative priority of those business, mission, and enterprise functions; and
- The relationship between those functions and technology systems.

For this reason, the BIA is a valuable tool for accurately and efficiently factoring cybersecurity into enterprise risk management. Other aspects of information technology asset management (ITAM) are critical to understanding the enterprise connection between technology and business functions, so many ITAM processes (such as an accurate asset management database) are important for fully interpreting cybersecurity risks.

3.3. Enterprise Value of the ERP

As with other elements of enterprise risk governance, the specific methods and measures used in aggregating enterprise cybersecurity risk will vary. For some, simply providing the E-CSRR, perhaps supplemented by a risk map, might fulfill stakeholder expectations. Other organizations may take advantage of advances toward better quantification of cybersecurity risk. The Risk IT Practitioner Guide from the international security association, ISACA, points out that, if the board and management have a requirement to quantify risk in financial terms, aggregation might be reported in terms of probable maximum loss (PML) or the maximum foreseeable loss (MFL) [10]⁹.

⁸ Asset valuation and business impact analysis are described in *Using Business Impact Analysis to Inform Risk Prioritization and Response*, NISTIR 8286D.

⁹ Example definitions of PML and MFL are available at <u>https://www.investopedia.com/terms/p/probable-maximum-loss-pml.asp</u> and <u>https://www.investopedia.com/terms/m/maximum-foreseeable-loss.asp</u>.

A primary benefit of this aggregation is visibility. OMB Circular A-123 states,

In addition, the agency head annually must evaluate and report on the control and financial systems that protect the integrity of federal programs. The three objectives of internal control are to ensure the effectiveness and efficiency of operations, reliability of financial reporting, and compliance with applicable laws and regulations. The safeguarding of assets is a subset of all of these objectives [5].

The aggregation of risks at the enterprise level provides a panorama that is not visible at the system or organizational level. In this way, cybersecurity risk aggregation helps to identify both future risks and current issues to be addressed within multiple enterprise subdivisions and potentially determine risk response activities that might be shared among disparate groups.

Notably, while the quote above is based on a U.S. Government directive, similar considerations for aggregate risk evaluation apply to private sector organizations. These include requirements from the U.S. Securities and Exchange Commission (SEC)¹⁰ and core principles from the international Basel Committee on Banking Supervision.¹¹ Since exposure can affect investments, partner cooperation, credit lines, and other financial aspects, evaluation is critical for all types of enterprises.

An ERP that accurately weighs cybersecurity risks is dependent on:

- Accurate and ongoing understanding of the key business and mission-essential functions of the organization;
- Accurate understanding of the relationship and dependencies among enterprise functions and supporting technology systems;
- Adequate consideration and factoring of cybersecurity risks in the ERR, including the mission, financial, and reputational impacts of cybersecurity risks; and
- Accurate and comprehensive understanding and timely reporting of key cybersecurity risks and related information (e.g., likelihood, impact, exposure) via the CSRR roll-up described in Chapter 2.

3.4. Typical Enterprise Objectives, Functions, and Prioritization

As mentioned in Section 3.1, ERR and ERP contents are frequently organized in terms of four discrete enterprise objectives – strategic, operations, reporting, and compliance – and are often used as guideposts for enterprise risk reporting. Clear direction from senior leaders about how to align various types of cybersecurity risk with strategic objectives will help enable subsequent aggregation, normalization, and prioritization. Effectively capturing and reporting on the risks that are relevant to the execution of that strategy will also help monitor this alignment. For example, for federal agencies, OMB A-123 Section B1 recommends the following objectives as

¹⁰ As an example, SEC Regulation S-K requires that publicly traded organizations periodically disclose the material factors that make an investment in the registrant or offering potentially speculative or risky. See <u>https://www.ecfr.gov/current/title-17/chapter-II/part-229</u>. ¹¹ The Basel Committee on Banking Supervision (BCBS) is the primary global standard setter for the prudential regulation of banks and provides

a forum for regular cooperation on banking supervisory matters. See https://www.bis.org/bcbs.

organizing constructs for various risk categories and types. Tying CSRM risks to these objectives will help align and normalize results:

- **Strategic:** Risks that impact the core mission or objectives of the enterprise, including those related to the implementation of a new service or product offering; cybersecurity concerns that might impact an upcoming federal agency reorganization or a private-sector acquisition
- **Operations:** Cybersecurity risks regarding existing operational systems, such as a ransomware attack that disables a manufacturing line; business continuity/disaster recovery issues
- **Reporting:** Cybersecurity risks regarding the availability, integrity, and confidentiality of financial or information management systems, including those that might impact the accuracy or timeliness of reporting functions
- **Compliance:** Cybersecurity risks where a negative event might result in a failure to meet a contractual service agreement or in a regulatory penalty or fine

These are simply suggested categories and can be changed or supplemented.¹² For example, some organizations move technical risk types to their own category, while others include them among those listed above. Some entities will define categories unique to their lines of business or types of activity. Regardless of the method, it is important that a consistent categorization process be defined. If there is not a standardized way for risks to be categorized, the enterprise will find it difficult to align activities and results, and there will likely be issues with traceability.

Prioritization is largely based on the intersection of each risk type (within each risk category) and the mission objectives. For example, a particular key risk from the ERR that is likely to affect multiple mission objectives may represent a higher priority in the ERP than those that affect only one. Note that risks that do not affect *any* mission priorities are unlikely to represent a strategic risk since risk is defined as the effect of uncertainty on objectives.

¹² For federal agencies, OMB Circular A-123 states, "Risk must be analyzed in relation to achievement of the strategic objectives established in the Agency strategic plan (see OMB Circular No. A-11, Section 230), as well as risk in relation to appropriate operational objectives. Specific objectives must be identified and documented to facilitate identification of risks to strategic, operations, reporting, and compliance" [5].

4. Risk Governance as the Basis for Cybersecurity Risk Management

The final two steps of the CSRM/ERM integration process – risk management adjustments and ongoing assessment/reporting – depend directly on effective enterprise risk governance. The topic of governance, including the governance of enterprise information and technology, is sometimes enigmatic for cybersecurity professionals. The principles are straightforward: governance is simply the process of determining enterprise objectives, setting direction to achieve those objectives, and monitoring performance to adjust strategy as necessary.

There can be many details, however, and few enterprise factors are more complex than the evolving fields of IT and OT. The risks associated with governing and managing technology are numerous, but some common processes support consistent implementation. While this chapter reviews many of the topics covered in NISTIR 8286A, the intent is not to repeat what has already been documented but to demonstrate how risk management results will be compared with the risk direction and context initially provided, thereby enabling comparison, evaluation, and action.

4.1. Frameworks in Support of Risk Governance and Risk Management

This series has highlighted the distinction between governance and management. Risk governance is not intended to take the place of risk management activities, and doing so would represent a conflict. Instead, risk governance seeks to set the criteria and expectations by which risk management, including CSRM, will be conducted. It provides the transparency, responsibility, and accountability that enables managers to acceptably manage risk. In this regard, there can be multiple participants in the governance process, depending on context and enterprise type. Larger entities might implement risk governance mechanisms across the enterprise, with more specific governance mechanisms at the organization (e.g., division, portfolio, or bureau level), and apply that strategy at the system or program level. **Table 2** illustrates some notional roles and responsibilities at each level.

Risk Functions	Notional Private- Sector Roles	Notional Federal Government Roles	Notional Responsibilities
Enterprise- Level Oversight	Board of Directors, Regulators, Chief Executive Officer, Chief Operating Officer	U.S. Office of Management and Budget (OMB), U.S. Congressional Oversight Committees, Head of Agency	Ensures alignment with strategic priorities. Monitors and corrects misalignments. Holds management accountable for performance. Receives periodic progress reports.
Enterprise- Level Risk Governance	Chief Risk Officer (or Enterprise Risk Officer), Vice President – Risk Management,	Senior Accountable Official for Risk Management, Chief Risk Officer, Senior Agency Information Security Officer, Senior Agency	Provides oversight, direction and priorities for the enterprise risk management function. Identifies those risks that may require external reporting or

Table 2. Examples of Risk Oversight Functional Roles and Respo	onsibilities
--	--------------

Risk Functions	Notional Private- Sector Roles	Notional Federal Government Roles	Notional Responsibilities
	Enterprise Risk Management Council	Official for Privacy, Risk Executive (Function) (e.g., Enterprise Risk Management Council)	disclosure, including to the public, stakeholders, or regulators.
Enterprise- Level Risk Management	Chief Operating Officer, Chief Financial Officer or Controller, ¹³ Chief Risk Officer	Chief Operating Officer, Chief Financial Officer, ¹⁴ Chief Risk Officer, Enterprise Risk Management Officer	Leads and implements the enterprise risk management program. Ensures frequent visibility for high- priority risks that affect the enterprise (e.g., reports quarterly to senior executives on top risks and status of integration of risk management principles in various functions/lines of business). Aggregates and normalizes risks for comparison at the enterprise level in consultation with risk owners. Determines Enterprise Risk Threshold (Risk Appetite and Tolerance) for high-priority risks in consultation with business leads and ensures that it is communicated and known by the appropriate staff.
Organization- Level Risk Governance (Subsidiary, Bureau, Operative, or Division)	Division President, Director of Security, Chief Information Officer, Chief Information Security Officer, Division/Unit Risk Officer	Division/Unit Risk Officer, Senior Agency/Chief Information Security Officer, Senior Agency Official for Privacy, Risk Executive (Function)	Establishes and communicates risk management policies, priorities, and expectations across and through the organization in specific risk domains, such as information security and cybersecurity. Partners with enterprise-level risk functions to ensure continued visibility of organization-level risk. Ensures that sub-organization staff are aware of policies, procedures, and risk parameters (e.g., risk appetite and tolerance) to effectively balance risk with mission performance.

¹³ In U.S. federal government, the Chief Financial Officer may be given purview over enterprise risk management functions due to the partnership of those functions with internal controls per OMB Circular A-123. In some agencies, the Chief Operating Officer leads these functions to achieve an integrated view of all types of risk.

Risk	Notional Private-	Notional Federal	Notional
Functions	Sector Roles	Government Roles	Responsibilities
System-Level Risk Management	Business System Owner, Risk Owner, Information Owner, Information System Security Manager (ISSM)	Authorizing Official, System Owner, Risk Owner, Information Owner, Information System Security Manager (ISSM), Information System Security Officer (ISSO)	Coordinates with organization- level risk managers (e.g., the CISO) to document and track identified risks and provide input on alignment with established risk parameters. Ensures that risks are being monitored, periodically reports the status to the CISO, and ensures that risk response decisions are communicated back to the Risk Owner.

As shown in the table, certain enterprise and organization risk governance functions may be delegated to other senior leaders, as determined to be appropriate by the head of the agency or Chief Executive Officer (CEO). Individual risk programs - including cybersecurity, privacy, and cyber supply chain risk management (C-SCRM) – might then further translate enterprise risk direction (e.g., risk appetite statements) into program-specific risk direction, enabling holistic risk processes while supporting system owners' decision authority. This extended division of responsibility is typical in larger organizations where an officer is specifically assigned to be responsible for program governance (e.g., chief information security officer, chief privacy officer). This enterprise-wide approach is consistent with previous illustrations in the NISTIR 8286 series. Fig. 7 demonstrates how strategic oversight and direction at the enterprise level support organization-specific decisions, which in turn support system-level risk management and reporting. The NIST Cybersecurity Framework helps support a hierarchical approach to coordinating risk management activities across multiple levels, including the activities described within this publication. To illustrate this connection, each of the methods described in Fig. 7 is depicted with a relevant subcategory from one or more NIST Cybersecurity Framework steps. The correlation of activities is further detailed in Table 3.

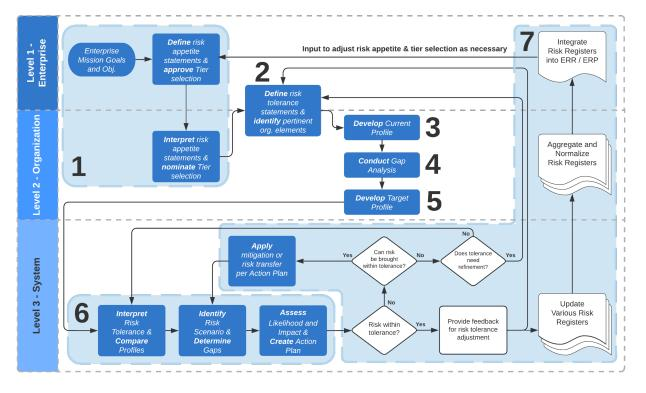


Fig. 7. Cybersecurity Framework steps in Support of CSRM Integration

Fig. 7 shows the overlay of NISTIR 8286A, Figure 6, *Continuous Interaction Between ERM and CSRM Using the Risk Register*, and the implementation steps described in Section 3.2 of the Cybersecurity Framework. This process demonstrates the application of some of the topics addressed in previous NISTIRs to maintain a comprehensive CSRM program. Specific activities for integrating CSF into CSRM/ERM integration are described in **Table 3**.¹⁵

Table 3. Cybersecurity Framework Steps as Aligned with CSRM/ERM Integration

Cybersecurity Framework Step/Activity	CSRM/ERM Integration Activity
Step 1: Prioritize and Scope	The organization identifies its business and mission objectives and high-level organizational priorities, which are used to inform enterprise risk appetite statements. Senior leaders' direction regarding the applicable budget is an important input to this step since that will influence resource implications and priorities. Stakeholders review the characteristics of the four framework implementation tiers and recommend the tier that best aligns with enterprise strategy. Senior leaders may review and approve (or adjust) the tier recommendation.

¹⁵ Because NIST has applied a consistent approach for the Privacy Framework, similar activities occur with that model but are not enumerated in this report.

Cybersecurity Framework Step/Activity	CSRM/ERM Integration Activity
Step 2: Orient	To account for varying types of hierarchical levels, risk tolerance may be interpreted at either Level 2 or Level 3 to account for variance in business lines or processes. An additional consideration is given to organizational priorities, internal and external context, and risk criteria established for risk assessments at the various levels of the enterprise. Cybersecurity risk managers will determine the relevant assets to be protected and their relative importance (see NISTIR 8286A, Section 2.2.1). A high-level determination of general threats, vulnerabilities, and their impacts is performed; these will be used in Step 4 to consider the risk implications of the current state profile outcomes. (See NISTIR 8286A Section 2.2.2 through 2.2.4.) Results from previous aggregation and integration activities (as described in Sections 2 and 3 of this report) may help inform the list of potential threats, vulnerabilities, and impacts.
Step 3: Create a Current Profile	Iterating through the relevant CSF functions, categories, and sub-categories in the CSF Core, designees document the current processes and activities that contribute to the achievement of each outcome. The resulting "current profile" provides a comprehensive report of the current risk management program. Observations and results from previous aggregation and integration activities (as described in Sections 2 and 3 of this report) may help to populate both positive and negative aspects of the current profile.
Step 4: Conduct Gap Analysis	Having documented the "as-is" for each Core outcome, one or more enterprise personnel consider the risk implications, if any, of the processes and activities described in the current profile. Unlike the high-level determination of threats and vulnerabilities in Step 2 and system-specific control assessment that may occur in Step 6, this review is focused on the current state. Step 4 provides an opportunity for enterprise stakeholders to review what is currently being done and analyze those activities while considering enterprise risk context and risk strategy (e.g., risk appetite, risk tolerance, compliance requirements). The analysis is also informed by what is already known from previous iterations of the cycle, including risk analysis (see NISTIR 8286A, Section 2.3) and risk exposure ratings (see NISTIR 8286A, Section 2.4).
Step 5: Create a Target Profile	Informed by an understanding of the risk implications defined in Step 4, risk practitioners determine the desired set of processes and activities that will accomplish stakeholder expectations cost-effectively and efficiently. These outcomes are not intended to eliminate all risk but, rather, to reduce exposure to an acceptable level based on risk appetite, risk tolerance, and previously approved and implemented risk management actions. Development of the target state includes collaboration with enterprise stakeholders regarding the suitable balance of risk optimization and resource optimization. Resources to achieve the targeted outcomes are not unlimited, so this target profile must be developed with an understanding of the priorities and budget described in Step 1. The target profile also offers an opportunity to describe the implementation of the characteristics of the target framework implementation tier. The variance between current and desired outcomes as they relate to enterprise risk management processes, integration, external participation, and cyber supply chain are included in the "to-be" description.

Cybersecurity			
Framework	CSRM/ERM Integration Activity		
Step/Activity			
Step 6: Determine,	Using the risk determinations from Step 4 and in light of risk tolerance statements, risk		
Analyze, and	practitioners at Level 3 compare the desired set of activities (as documented in the		
Prioritize Gaps	target profile) with current activities (as documented in the current profile). Any		
	outcomes that do not match provide input for planning and implementing		
	improvement. The identification of gaps will help determine system-specific scenarios		
	(as described in NISTIR 8286A, Section 2.2) and analyze their likelihood and impact		
	(see NISTIR 8286A, Section 2.3). This determination drives the selection of necessary		
	actions to respond to risk and prioritize based on stakeholder direction (see NISTIR		
	8286B, Sections 2.2 and 2.3).		
Step 7: Implement	Having determined the actions that will align the CSRM processes and activities with		
Action Plan	stakeholder expectations, budget, and priority, cybersecurity risk practitioners then		
	determine the appropriate risk treatment for the various risk scenarios (including the		
	projected risk response cost) and document the known risks in a CSRR. Scenarios that		
	have not fully satisfied the criteria for risk acceptance but that have been approved by		
	a cognizant official to be treated at a future time (or based on some future condition)		
	might also be documented in a Plan of Actions and Milestones register.		
Iteration	As CSRRs from throughout the enterprise are reviewed, aggregated, and integrated,		
	data points from these registers provide input into subsequent iterations of the cycle.		
	Continuous monitoring and learning enable input to the cybersecurity risk strategy,		
	adjustments to that strategy to pursue opportunities, and reduced exposure		
	throughout the enterprise. Stakeholders may also adjust the desired framework		
	implementation tier and apply the same process to adjust risk management, risk		
	criteria, information sharing, and supply chain management activities to achieve that		
	goal.		

By applying these steps, risk practitioners at various hierarchical levels will be able to consistently evaluate and communicate necessary actions and document any adjustments needed to ensure continued alignment. Many of the Core outcomes described in the Cybersecurity Framework and Privacy Framework contribute directly to ongoing governance processes.

4.2. Adjustments to Risk Direction

The detailed workflows in **Fig. 7** (above) illustrate six points where risk decisions drive activity to adjust risk response, risk constraints, or both. Adjustments provide both inputs to and feedback from the dynamic enterprise CSRM life cycle (**Fig. 8**, below) as a critical component of a healthy risk management ecosystem. Monitoring of performance and risk indicators provides data points that, along with other enterprise performance information, can be used to identify whether adjustments in risk direction are necessary. The high-level approach described below, informed by detailed considerations as shown in previous illustrations, provides input into the ongoing assessment and reporting of enterprise cybersecurity risk conditions. Because the enterprise objectives, risk landscape, and stakeholder needs are continually evolving, this ongoing life cycle includes dynamic adjustments. Information from the risk register, including data gathered about potential risk scenarios, their impacts, and ongoing response actions

provides input to the business impact analysis (BIA) process. Information about BIA and asset valuation is described in NISTIR 8286D [4].

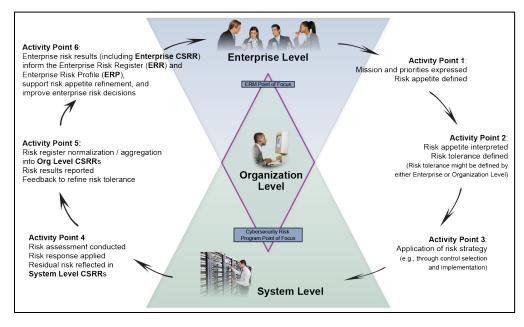


Fig. 8. Illustration of Enterprise CSRM and Coordination

These adjustments might be related to budget considerations (i.e., capital and operating expenses to support risk management investments). They may also involve changes to the risk appetite and tolerance direction that drive subsequent risk management decisions. Some considerations for each of these elements are described below.

4.2.1. Adjustments to Cybersecurity Program Budget Allocation

In both public- and private-sector enterprises, resource considerations are often described as a contributing factor of diminished cybersecurity performance or increased risk. To some extent, the claim that a program "needs more resources" is justifiable in that there are always more tools, personnel, and services that could be added. However, effective CSRM requires a balance between risk optimization, resource optimization, and the value delivered by the technology being protected. If any of these three factors result in an imbalance, the solution is untenable. For this reason, CSRM informs the decisions around what areas receive priority within limited budget environments.

The factors that have been discussed thus far in the NISTIR 8286 series can help to evaluate the extent to which the risk/resource balance is well-tuned. For example, because risk decisions are based on stakeholder needs (and the resulting enterprise and alignment objectives), cybersecurity activities can be traced back to actual business value. In theory, one can simply build a business case that demonstrates the value proposition of investment in cybersecurity protection, detection, and response resources. In reality, it can be quite challenging to directly report the subsequent return on that security investment. One way to address this challenge is by applying detailed risk assessment and reporting activities, such as those described in this

publication series. Quantitative methods provide specific calculations that enable the risk practitioner to simulate risk likelihood and financial impact before and after implementation of the cybersecurity improvement. This, then, drives a straightforward cost-benefit analysis of the resource investment.

Note that these recommendations are intended to help the enterprise develop a balanced approach to provide the information needed for management decision support. Practitioners should be cautious not to presume that collecting more operational data is always better nor that a single number (as determined from a model) is what leadership needs for management decision making. The methodology implemented must provide the complete range of information that leadership might rely on for making risk-informed decisions.

Organizational leadership is seeking assistance with translation, integration, structuring, and analysis, in order to deal with the volume of data and the complexity of the decision calculus while risk-informing strategic decisions. Many organizations have plenty of cyber operational data yet are unable to frame and aggregate analyses in a transparent and repeatable way that helps leadership consistently interpret, synthesize, and act on the messy multiple streams of data in order to make strategic decisions.

Another budgetary consideration results from the aggregation activities described in Section 2. As managers and leaders review the activities performed and the risk results provided, they might identify opportunities to centrally fund and operate risk management activities that had previously been the responsibility of individual system owners. It might make fiscal sense to combine particular activities to gain efficiencies or to reduce duplication. As such opportunities become apparent during the review of CSRR reports and results, leaders might make fiscal adjustments to gain an advantage.

4.2.2. Adjustments to Risk Appetite and Risk Tolerance

In addition to fiscal considerations, observations during the life cycle may also provide feedback on leaders' risk criteria, risk appetite, and tolerance. **Fig. 8** illustrates several key decision points, including:

- Risk acceptance at the System Level In selecting the appropriate controls for a given information system (or shared set of controls), is a risk already acceptable given the applicable risk tolerance statements?
 - If it is not acceptable, the system owner has the option of applying additional risk response (as described in NISTIR 8286B, Section 2.3), either through risk sharing or through mitigation by various security and privacy controls.
 - At times, risk cannot be brought within tolerance through any combination of controls, or the cost of the controls might be unreasonable for the system being protected. In such a case, it is possible that there might be limited ability to adjust risk tolerance. Discussion with decision-makers is necessary to determine the appropriate course of action. That discussion might also support guidance for other enterprise systems facing similar risk scenarios.

- Additional decision points occur after the aggregation and integration of CSRRs at various levels. As risk managers review the risk registers (and detailed risk registers), risk management results will be compared with stakeholder expectations. Based on the aggregated results, cybersecurity risk managers may need to consider the following questions:
 - Is risk response consistent across various organizational structures and levels? Based on risk analysis, response, and monitoring results, risk managers may determine that additional guidance is needed to better achieve repeatable and reliable risk management activities. Adjustments in policy, procedure, staff training, and other governance components might be necessary to improve process maturity.
 - Has the risk environment evolved (perhaps due to changes in internal or external context, such as new regulations or customer agreements) to such an extent that the risk direction or criteria need to be adjusted? If so, this provides an opportunity to repeat the cycle illustrated in Fig. 7.

In addition to these programmatic adjustments, specific risk treatment adjustments might be identified during continuous monitoring and ongoing assessment activities. Such adjustments are described in Section 5.

4.2.3. Reviewing Whether Constraints are Overly Stringent

A challenge for senior managers is ensuring that their organizations are permitting enough risk, especially those risks that help realize benefits (i.e., opportunities, rewards). These introspective questions help those in risk governance roles identify whether their risk managers are using the risk governance tools and processes correctly or if the risk governance tools and processes need adjustment.

It is rare that an opportunity can be realized without a negative risk. One might also question why anyone would embark on a circumstance that results in a negative risk without a corresponding opportunity that makes such an endeavor worthwhile. A basic objective of risk management programs is to identify individual negative risks so that they can be matched to their corresponding positive risks, enabling trade-off analysis. With individual negative risks identified, the risk program is prepared to move ahead with a risk response, should the tradeoff analysis render a decision to proceed with the positive risk.

4.2.4. Adjustments to Priority

A final program-level adjustment relates to enterprise priorities. As has been expressed throughout this series, all cybersecurity risk decisions flow from the enterprise's mission and priorities. This is illustrated by Activity Point 1 in **Fig. 8** where senior leaders establish the mission and priorities, which drive strategic objectives and planning, which are then used to direct CSRM activities. Subsequently, risks that are identified and assessed are recorded in the CSRR in accordance with those priorities. As shown in NISTIR 8286B, Section 2.2, the order in

which risks are addressed, the direction of appropriate responses, and even the agreement about which risks will be addressed are all derived from the enterprise priorities. For this reason, a key enterprise activity will be a periodic review of those priorities and the effects that they have on CSRM. Based on the results of such reviews, priorities might be adjusted or clarified to ensure continued alignment between CSRM activities and mission objectives.

5. Cybersecurity Risk Monitoring, Evaluation, and Adjustment

As shown throughout the NISTIR 8286 series, it is important to remember that risk management is not simply managing lists of risks. For the activities to be meaningful, risk managers throughout the enterprise must be informed about objectives, results, priorities, and opportunities. A key purpose of the various risk registers is to enable ongoing monitoring of enterprise risk activities. Based on those activities, senior leaders evaluate available options and adjust guidance and operations to help realize opportunities and minimize harmful impact.

This iterative approach begins where NISTIR 8286A started: with an understanding of what risk limits are acceptable, given enterprise context and strategic objectives. The purpose of CSRM integration in support of ERM is to enable senior leaders to remain aware of ongoing risk management activities and apply corrective measures to achieve strategic objectives. To do so, leaders apply a Monitor-Evaluate-Adjust cycle, as illustrated in **Fig. 9**.

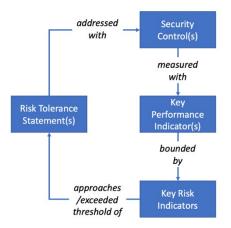


Fig. 9. Monitor-Evaluate-Adjust cycle

Risk tolerance interpreted based on risk appetite direction is achieved through the application of various risk responses, including the application of security controls. The measurement of the performance of those controls through key performance indicators (KPIs), especially those metrics that represent key risk indicators (KRIs), enables oversight and management of the achievement of the risk tolerance.

Previous discussions highlighted risk direction based on risk appetite statements and their interpretation as risk tolerance statements. There is a third component of risk direction that must be observed: risk capacity, defined as the maximum amount of risk that an organization is able to endure. While the enterprise should always take steps not to exceed risk appetite, the consequences of doing so are rarely catastrophic. Exceeding risk capacity, on the other hand, could have dire consequences and may even jeopardize the continuance of the enterprise. Catastrophic results are not limited to the private sector. Many government entities have experienced severe consequences because their risk management processes permitted them to approach or exceed risk capacity. Such cases can end the careers of senior leaders whose risk monitoring should have identified the risk conditions. It is noteworthy that, like risk appetite and tolerance, risk capacity can extend throughout the hierarchical enterprise layers. For

example, if a business unit or government bureau exceeded its risk capacity, that portion of the enterprise could be severely impeded or closed.

ISACA states that exceeding risk capacity could result in the enterprise's continued existence being questioned. ISO 31010:2019 describes a similar example: "For a commercial firm, capacity might be specified in terms of maximum retention capacity covered by assets, or the largest financial loss the company could bear without having to declare bankruptcy" [11]. While exceeding risk capacity might not immediately result in enterprise extinction, it is clearly a criterion that must be monitored closely. Because capacity reflects the aggregate risk, it is relevant to the functions described here and is an important consideration for those aggregating CSRM and evaluating the overall risk posture.

5.1. Key CSRM Mechanisms

To monitor, evaluate, and adjust risk, risk tolerance statements are translated into the interrelated triad of security controls, KPIs, and KRIs. While these mechanisms are administered at Level 3, they are dependent on the foundational Level 2 cybersecurity risk activity of establishing and communicating risk tolerance.

Risk tolerance statements are central to all risk management activities and represent a decomposition of risk appetite. In that respect, tolerance is always more specific than appetite. To help support performance measurement and reporting, it may be helpful for both risk appetite and tolerance to be specific and quantifiable. Through actionable, measurable direction, results can be measured over time through performance metrics, risk trends, and outcomes achieved. Those performance measures that demonstrate program success (i.e., KPIs) and those that are particularly valuable for predicting risk (i.e., KRIs) help to both document progress and enable necessary adjustments.

5.2. Monitoring Risks

Fig. 3. Integration of Risk Registers to create E-CSRR, ERR, and ERP illustrates that risk communication at each level is based on the risk management activities feeding into it. For example, reporting and communication about cybersecurity risks at Level 2 are informed by the results from Level 3. Each integration and aggregation cycle provides an opportunity for monitoring the results and considering any changes that have occurred since previous iterations.

KRIs can be observed to monitor trends and identify potentially beneficial (or harmful) circumstances. A risk practitioner who observes changes in a KRI might look to determine, for example, whether:

- The likelihood of an identified risk is increasing,
- The severity of the consequences is increasing,
- A new risk has entered the environment, or
- Controls are failing.

The practitioner will be further aided by the use of the CSRR, especially the risk category. At each of the hierarchical levels, the subordinate CSRRs are examined, and:

- Each of the risks in a particular category is grouped together.
- Similar risks within each category are normalized. A specific taxonomy can be applied, or the practitioner(s) can simply adjust the wording as needed.
- The enterprise (or organization) strategy can decide how the aggregate scores will be determined.
 - Evaluation could be as straightforward as counting how many of each type of risk are present and then dividing by the number of samples.
 - Since certain sub-organizations or systems have a higher priority, there might be some weighting score applied, or it could be that the total exposure is simply summed, resulting in a composite exposure value.

Because much of the aggregation and integration will have already been applied, the Enterprise CSRR represents a straightforward list of the descriptions, categories, assessment results, and status. A key element of the E-CSRR will be the priority column since this will be a key input to the overall enterprise risk considerations.

At each sub-level, risks that exceed leading KRIs may be reported according to normal periodic reporting. However, risks that exceed lagging KRIs should be reported in some form of intermediate communication, such that applicable parties understand that the risk has exceeded risk tolerance.

It may be helpful for enterprise risk stakeholders to develop a list of various actions to take during monitoring. For example, upon determining significant changes in particular risk areas, actions might include:

- Creating a working group to identify root causes and recommended next steps.
- Assigning a group of risk types to a centralized risk owner to reduce variance and ensure accountability.
- Determine other organizational processes to improve protection, detection, and response in preparation for those risks that seem both likely and impactful. Such processes might include the introduction of additional tools (e.g., logging and event orchestration), response training (e.g., incident response handling exercises), or review of insurance coverage.

Depending on enterprise strategy and policy, additional reporting actions might also be required. For example, government entities might need to advise those providing oversight, including inspectors general or regulators. Commercial organizations may have similar reporting requirements to shareholders, key stakeholders, and external auditors.

Given the dependency of the ERP and ERR on program risk assessment and evaluation, the periodicity of risk assessment and roll-up should be architected to enterprise risk reporting and disclosure requirements. For instance, publicly traded organizations may have a quarterly risk

disclosure obligation, which means that the basis of that disclosure – the ERP – needs to be updated quarterly. In this case, all subordinate assessment, evaluation, adjustment, and reporting (i.e., risk register) processes need to cycle at least quarterly, if not more frequently.

5.3. Evaluating Risks

Risk evaluation is a vital element of the continuous risk monitoring process. The purpose of the evaluation is to assess changes to any of the four components of a cybersecurity risk (i.e., asset valuation, threat event probability, vulnerability, impact).

As an input to ERM, CSRM requires a dynamic and collaborative process to maintain balance by continually monitoring risk parameters, evaluating their relevance to organizational objectives, and responding accordingly when necessary (e.g., by adjusting controls). As noted above, this evaluation also represents an opportunity to learn whether the positive risk has changed. If the likelihood of an opportunity has increased, then the offsetting risk analysis might need to be adjusted. If positive conditions have decreased, then additional scrutiny might be necessary for the cost side of a cost-benefit analysis.

Fig. 9 shows that evaluation takes place by considering whether security controls have performed effectively (through KPIs) and the extent to which that performance manages risk to an acceptable level (KRIs). While level 3 security control assessments provide an understanding of whether a given set of controls (as described in the system security plan) is achieving its objectives, the evaluation described here fulfills a broader need. Observations during the MEA process are intended to inform whether adjustments are needed to strategy, policy, or general practices. For example, a KPI for determining the number of business applications that have not been adequately protected by proven backup solutions might inform a KRI that documents an organization-level exposure. This observation may, in turn, trigger a review of whether the risk tolerance statements adequately provide direction (and metrics) regarding system and data backup requirements.

Monitoring protects the value provided by enterprise information, and technology requires the continual balancing of benefits, resources, and risk considerations. Frequent and transparent communication regarding risk options, decisions, changes, and adjustments improves the quality of information used in making enterprise-level decisions. The evolving cybersecurity risk registers and profiles provide a formal method for communicating institutional knowledge and decisions regarding cybersecurity risks and their contributions to ERM. Using automated risk management tools for reporting and dashboarding can help provide ongoing insight to various levels of stakeholders, including operations managers and senior leaders.

Risk evaluation also involves the ongoing determination of a target state. An ongoing process of considering the gaps between the current state and the desired state enables risk managers to quickly identify opportunities for improvement and to document those observations (e.g., in risk detail records).

A healthy enterprise risk culture can engage the whole enterprise in proactively monitoring risk successes, shortcomings, and results. **Table 4** (drawn from NISTIR 8286) shows some evaluation

opportunities that will enable confirmation that the program is on track or that it needs adjustment.

Example Risk Area	Example Supporting Activities	
Cultural Risk Awareness	Encourage employees to look for cybersecurity risk issues before they become significant.	
Risk Response Training	Train employees and partners on enterprise strategy, risk appetite, and selected risk responses.	
Risk Management Performance	Discuss the impact of cybersecurity risk on every employee and partner and why the effective management of risks is an important part of everyone's job.	
Risk Response Preparedness	Conduct exercises to provide practical and meaningful experience in recognizing, reporting, and responding to cybersecurity risk scenarios.	
Risk Management Governance	Remind staff of organizational policies and procedures that are established to help improve risk awareness and response.	
Risk Transparency	Enable an environment where employees and partners may openly and proactively report potential risk situations without fear of reprisal.	

A comprehensive risk evaluation process at all hierarchical levels, particularly at the enterprise level, enables the effective and efficient detection of positive risk trends that can be exploited or negative risk trends that must be rapidly addressed to avoid harmful impact.

5.4. Adjusting Risk Responses

Based on the evaluation, risk managers adjust their risk response approach. In some cases, the evaluation will provide evidence that risk response has been effective and is efficiently achieving the necessary level of risk treatment. In other cases, adjustments to risk direction, risk treatment, or both may be necessary.

Aristotle is commonly credited with teaching that the whole is not the same as the sum of its parts. Such an observation highlights that the composite set of enterprise risk likelihood and impact is something besides and not necessarily equivalent to the sum of the risk analyses described in the various CSRRs.

As controls are applied throughout the enterprise, and as indicators are produced (and reported through metrics), various managers and leaders will consider the evaluation produced in the previous section. Given the resulting observations, several adjustments may be warranted, as described below.

 Adjust Strategic Direction – Based on collective results, senior leaders may update risk appetite statements to increase or decrease risk limits, such as adjusting specific quantitative direction. In addition to or in place of risk appetite adjustment, risk tolerance interpretation may similarly be adjusted to take advantage of opportunities or to reduce the likelihood or impact of harmful risks.

- Adjusting Risk Responses To address inconsistent responses to risks or to achieve a different result, leaders may choose to direct specific response actions to one or more risk scenarios. For example, if some organizations decided to mitigate a given risk type and others chose to accept it, risk managers may clarify which treatment is the appropriate response (or clarify the criteria by which that decision is made). As with previous discussions, this adjustment may be to reduce the overall exposure by enacting a more stringent response, or it may direct a loosening of restrictions to gain some advantage in exchange for a measured risk increase. Such changes may occur gradually to ensure sufficient CSRM at all hierarchical levels.
- Adjusting Key Performance or Risk Indicators While the enterprise may adjust their specific direction or treatment of risk, the result of the evaluation will often be increased monitoring of the various conditions. Especially when conditions indicate broad variance in resulting metrics, managers may direct changes to the KPIs and KRIs that are monitored to gain better visibility. If changes to impact and/or likelihood cannot be adequately observed with the current indicators, then different (or additional) metrics may be justified. Increased frequency is indicated when impact and/or likelihood change more rapidly than the current monitoring interval.

The adjustments described are intended to provide improvement that is directly based on the results of monitoring and evaluating risk. Additional adjustments may be based on external direction, such as requirements by a regulator for increased risk management or new reporting criteria (e.g., updated quarterly metrics for the Federal Information Security Modernization Act, or FISMA).

5.5. Monitor, Evaluate, Adjust Examples

To tie it all together, **Table 5** provides several examples of related risk appetite, risk tolerance, controls, KPIs, and KRIs. Some of these example risk appetite and tolerance statements (indicated in *italics*) are drawn from Table 1 in Section 2.1.1 of NISTIR 8286A.

	Example 1	Example 2	Example 3	
Risk Appetite	Mission-critical systems must be protected from known cybersecurity vulnerabilities.	To safeguard protected health information, we must first ensure that only authorized parties have access to our computer systems.	Our customers associate reliability with our company's performance, so service disruptions must be minimized for any customer-facing websites.	
Risk Tolerance	Systems designated as mission-critical must be patched against critical software vulnerabilities (severity score of 10) within 14 days of discovery.	We will issue unique user accounts, and our computer systems will audit both positive and negative log on events.	Regional managers may permit website outages lasting up to 2 hours for no more than 5 % of its customers.	

Table 5. Notional Example of MEA Activities

	Example 1	Example 2	Example 3	
Control(s)	 Periodic vulnerability assessments Patch deployment capabilities 	 Unique user accounts Authentication method(s) Audit logs Audit log alerting/evaluation 	 Power generator AC unit Upstream network provider Web load balancers Web servers 	
КРІ	Percentage of vulnerabilities patched	 Unsuccessful logins in a 1-hour period 	Outage time in hours	
Leading KRI	Number of computers with critical (CVSS 10) vulnerabilities that have not been patched in 10 days	 4 failed logins for a single user 29 failed logins across all users 	 Outages affecting more than 5 % of customers that have lasted 1.5 hours Outages lasting over 2 hours that affect fewer than 5 % of customers 	
Lagging KRI	Number of computers with CVSS 10 vulnerabilities that have not been patched in 15 days	 5 failed logins for a single user 30 failed logins across all users 	 Current outages affecting more than 5 % of customers that have lasted more than 2 hours 	

References

- Stine K, Quinn S, Witte G, Gardner RK (2020) Integrating Cybersecurity and Enterprise Risk Management (ERM). (National Institute of Standards and Technology, Gaithersburg, MD), NIST Interagency or Internal Report (IR) NIST IR 8286. https://doi.org/10.6028/NIST.IR.8286
- [2] Quinn SD, Ivy N, Barrett MP, Witte GA, Feldman L, Gardner RK (2021) Identifying and Estimating Cybersecurity Risk for Enterprise Risk Management. (National Institute of Standards and Technology, Gaithersburg, MD), NIST Interagency or Internal Report (IR) NIST IR 8286A. <u>https://doi.org/10.6028/NIST.IR.8286A</u>
- [3] Quinn SD, Ivy N, Barrett MP, Witte GA, Gardner RK (2022) Prioritizing Cybersecurity Risk for Enterprise Risk Management. (National Institute of Standards and Technology, Gaithersburg, MD), NIST Interagency or Internal Report (IR) NIST IR 8286B. <u>https://doi.org/10.6028/NIST.IR.8286B</u>
- [4] Quinn SD, Ivy N, Chua J, Barrett MP, Feldman L, Topper D, Witte GA, Gardner RK (2022)
 Using Business Impact Analysis to Inform Risk Prioritization and Response. (National Institute of Standards and Technology, Gaithersburg, MD), NIST Interagency or Internal Report (IR) NIST IR 8286D. <u>https://doi.org/10.6028/NIST.IR.8286D</u>
- [5] Office of Management and Budget (2016) OMB Circular No. A-123, Management's Responsibility for Enterprise Risk Management and Internal Control. (The White House, Washington, DC), OMB Memorandum M-16-17, July 15, 2016. Available at <u>https://www.whitehouse.gov/wp-</u> content/uploads/legacy_drupal_files/omb/memoranda/2016/m-16-17.pdf
- [6] Chief Financial Officers Council (CFOC) and Performance Improvement Council (PIC) (2022) Playbook: Enterprise Risk Management for the U.S. Federal Government. Available at <u>https://www.doi.gov/sites/doi.gov/files/erm-playbook-2022-update-final-508-compliant.pdf</u>
- [7] Basel Committee on Banking Supervision (2011) Principles for the Sound Management of Operational Risk. Available at <u>https://www.bis.org/publ/bcbs195.pdf</u>
- [8] Committee of Sponsoring Organizations (COSO) of the Treadway Commission (2017) Enterprise Risk Management—Integrating with Strategy and Performance, Executive Summary. Available at <u>https://www.coso.org/</u>
- [9] National Institute of Standards and Technology (2018) Framework for Improving Critical Infrastructure Cybersecurity, Version 1.1. (National Institute of Standards and Technology, Gaithersburg, MD) NIST Cybersecurity White Paper (CSWP) NIST CSWP 6. <u>https://doi.org/10.6028/NIST.CSWP.6</u>
- [10] ISACA (2020), Risk IT Framework, 2nd Edition. ISBN: 9781604208191 Available at: <u>https://www.isaca.org/resources/it-risk</u>
- [11] International Organization for Standardization / International Electrotechnical Commission (2019), Risk management — Risk assessment techniques. IEC 31010:2019. Available at <u>https://www.iso.org/standard/72140.html</u>
- [12] Quinn SD, Ivy N, Chua J, Barrett M, Feldman L, Topper D, Witte GA, Gardner RK, Scarfone KA (2023) Enterprise Impact of Information and Communications Technology Risk: Governing and Managing ICT Risk Programs Within an Enterprise Risk Portfolio.

(National Institute of Standards and Technology, Gaithersburg, MD), NIST Special Publication (SP) NIST SP 800-221. <u>https://doi.org/10.6028/NIST.SP.800-221</u>

[13] Quinn SD, Ivy N, Chua J, Scarfone KA, Barrett M, Feldman L, Topper D, Witte GA, Gardner RK (2023) Information and Communications Technology (ICT) Risk Outcomes: Integrating ICT Risk Management Programs with the Enterprise Risk Portfolio. (National Institute of Standards and Technology, Gaithersburg, MD), NIST Special Publication (SP) 800-221A. https://doi.org/10.6028/NIST.SP.800-221A

Appendix A. Change Log

This table shows changes incorporated into this report. Errata updates can include corrections, clarifications, or other minor changes in the publication that are either *editorial* or *substantive* in nature. Any potential updates for this document that are not yet published in an errata update or revision—including additional issues and potential corrections—will be posted as they are identified; see the <u>publication details</u> for this report.

Publication Identifier	Date	Type of Edit	Change	Location
NIST IR 8286C-upd1	03/06/2024	Editorial	Added resources for integrating cybersecurity and ICT risk with ERM, references [12] and [13].	Note to Readers, (p. ii)
NIST IR 8286C-upd1	03/06/2024	Editorial	For clarity: Changed term in box corresponding to Step 4 from "Conduct Risk Assessment" to "Conduct Gap Analysis."	Sec. 4.1, Figure 7 (p. 21)
NIST IR 8286C-upd1	03/06/2024	Editorial	For clarity: Changed term from "Conduct Risk Assessment" to "Conduct Gap Analysis."	Sec. 4.1, Table 3, Step 4 (p. 22)
NIST IR 8286C-upd1	03/06/2024	Editorial	Updated the author list and DOI for [4] and URL for [6].	References (p. 35)
NIST IR 8286C-upd1	03/06/2024	Editorial	Added references [12] and [13] for the Note to Readers resource addition.	References (pp. 35-36)