Cyberflex Access 64K v1 With ActivCard applet suite

1

FIPS140-2 Level 2

Cryptographic Module Security Policy

Version 2.1



Cyberflex Access 64K with ActivCard Applet Suite Security Policy

Table of Contents

1.	INTRODUCTION	3
2.	OVERVIEW	
2.1 2.2 3.		
4.	CRYPTOGRAPHIC MODULE SPECIFICATION	4
4.1	Module Interfaces	6
4	1.1.1 Physical Interface description	
4	1.1.2 Electrical specifications	
4	1.1.3 Logical Interface Description	7
5.	ROLES & SERVICES	7
5	5.1.1 Roles	7
5	5.1.2 Role Authentication	
-	5.1.3 Services	
	5.1.4 Critical Security Parameters:	
5.2		
5.3		
-	5.3.1 ID Applet	
-	5.3.2 PKI Applet	
	5.3.3 GC Applet	
6.	SECURITY RULES	20
	6.1.1 Approved mode of Operation	
-	6.1.2 Authentication Security Rules	
-	5.1.3 Applet Life Cycle Security Rules	
-	6.1.4 Access Control Security Rules	
-	6.1.5 Physical Security Rules	
	6.1.6 Key Management Security Policy	
-	6.1.7 Mitigation of attacks Security Policy	
7.	SECURITY POLICY CHECK LIST TABLES	
7.1	Roles & Required Authentication	
7.2		
7.3	SERVICES AUTHORIZED FOR ROLES	
7.4	ACCESS RIGHTS WITHIN SERVICES	23
7.5	MITIGATION OF OTHER ATTACKS	
8.	REFERENCES	
9.	ACRONYMS	

2

1. INTRODUCTION

This document defines the Security Policy for the "Cyberflex Access 64K v1 with ActivCard Applet suite" cryptographic module, submitted for validation, in accordance with FIPS140-2 Level 2 standard. Included is a description of the security requirements for the module and a qualitative description of how each security requirement is achieved. In particular, this security policy specifies the security rules under which the cryptographic module must operate.

2. OVERVIEW

2.1 SCHLUMBERGER CYBERFLEX ACCESS 64K v1 CRYPTOGRAPHIC MODULE

Cyberflex Access 64K v1 cryptographic module is from SchlumbergerSema that loads and runs applets written in the Java programming language. The Cyberflex Access 64K v1 cryptographic module contains a microprocessor and EEPROM to provide processing capability and memory for storing instructions and data. The module can be used to store and update account information, personal data, and even monetary value. The module, when placed in a plastic smart card housing, is ideal for secure Internet access, purchases, portable digital telephones, and for benefit programs and health care applications. Cyberflex Access 64K v1 cryptographic module, when housed in smart card housing, brings new services, as well as increased security, portability, and convenience, to computer applications.

The Cyberflex Access 64K v1 cryptographic module combines the advantages of the Java programming language and cryptographic services with those of the cryptographic module. The security of Cyberflex Access 64K v1 cryptographic module comes from both software and hardware. Data integrity and security are provided through cryptographic services, Java features, and the Systems Software. In addition, the cryptographic module hardware provides a tamper-resistance and tamper-evidence features, that meets FIPS140-2 Level 3 physical security requirements.

The Cyberflex Access 64K v1 cryptographic module contains an implementation of the Java Card ™ specification (JC) Version 2.1.1 and of the Open Platform (OP) Version 2.0.1 specification, which defines a secure infrastructure for post-issuance programmable cryptographic module housed in a smart card housing. The JC specification defines Java Card [™] Application Programming Interface (API) that can be used by applets developers to take advantage of the various on-board cryptographic services. The Cyberflex Access 64K v1 cryptographic module is a "post-issuance programmable" cryptographic module. It includes an on-module virtual machine interpreter that allows programs (applets) written in Java to be loaded onto the cryptographic module and placed into execution. The module is considered operating in FIPS mode if (1) only FIPS validated applets are loaded and instantiated, (2) the applets are instantiated according to the security policy described in this document. Under these conditions, the module always operates in FIPS approved mode. The module checks all validated applets and will not load any applets that do not have the correct MAC. The OP specification defines a life cycle for OP compliant cryptographic modules. State transitions between states of the life cycle involve well-defined sequences of operations. Once applets loaded and the cryptographic module is initialized, external applications communicate with Cyberflex Access 64K v1 cryptographic module through a secure channel that is put into place as part of the cryptographic module's initialization process when it is inserted into a card reader. The secure channel is established by the Cryptographic Officer with the Card Manager application on the cryptographic module. Through the Card Manager, a secure communication pathway can be established with any of the applets on the cryptographic module. Each applet can provide additional "command services" which can be accessed by external applications.

2.2 ACTIVCARD APPLETS

There are three ActivCard applets defined in this document:

Cyberflex Access 64K with ActivCard Applet Suite Security Policy

ID applet

ActivCard

- PKI applet
- GC applet

The ID applet offers Card Holder Verification (CHV) services to external application.

The PKI Applet offers PKI cryptographic services to external application.

The GC Applet offers secure storage services to external application.

There may be as many instances of each applet as there are available cryptographic module resources. There are dependencies between applet instances $PKI \rightarrow GC \rightarrow ID$. This means that a PKI instance requires a GC instance and an ID instance to operate. On the other hand, an ID instance can be present alone on the cryptographic module.

4

Those applets are included within the cryptographic boundary of the module, and enable cryptographic services. They are therefore subject to validation.

The document further refers to any of these three applets by 'the applet'(s).

3. SECURITY LEVEL

The Cyberflex Access 64K v1 with ActivCard applet suite is designed and implemented to meet the Level 2 requirements of FIPS140-2. The cryptographic module enforces FIPS mode of operation at any time. The individual security requirements specified for FIPS 140-2 meet the level specifications indicated in the following table.

Security Requirements Section	Level
Cryptographic Module Specification	2
Cryptographic Module Ports and Interfaces	2
Roles, Services, and Authentication	3
Finite State Model	2
Physical Security	3
Operational Environment	N/A
Cryptographic Key Management	2
EMI/EMC	3
Self Tests	3
Design Assurance	2
Mitigation of other attacks	2

4. CRYPTOGRAPHIC MODULE SPECIFICATION

The Cyberflex Access 64K v1 with ActivCard applet suite support role based authentication of card holder, application operators and cryptographic officers using PIN or TDES keys. All services provided by the cryptographic module are protected by role based access control policy following the result of the authentication.

This validation effort will be aimed at the Systems software, virtual machine, Card Manager application, and ActivCard applets. If additional applets are loaded to this cryptographic module, then these additional applets will need to go through a separate validation and will need to be FIPS 140-2 validated. The module checks all validated applets and will not load any applets that do not have the correct MAC.

Cyberflex Access 64K v1, housed in the smart card housing, is an ID-1 class smart card that adheres to the various ISO/IEC specifications for Integrated Circuit Chip (ICC) based identification cards. The "cryptographic boundary" for the Cyberflex Access 64K v1 with ActivCard applet suite vis-à-vis the FIPS

140-2 validation is the "module edge". The module is comprised of the chip (ICC), the contact faceplate, and the micro-electronic connectors between the chip and contact pad.

Cyberflex Access 64K v1 is a single chip implementation of a cryptographic module. The Cyberflex Access 64K v1 chip is comprised of the following elements:

• Infineon SLE66CX640P, 8 bit micro controller,

System software is installed in Read Only Memory (ROM) as part of the chip manufacturing process (known as hard mask) and in Electrically Erasable, Programmable Read Only Memory (EEPROM) for system options and additional customized software (known as soft mask). The software is then designated: Hard Mask n°5 Version 01; Soft Mask n°2 Version 01. Note that in the smart card world, Hard Mask refers to software stored in ROM; in other guises, this might be referred to as "firmware". These hard mask and soft mask identification numbers are returned in the Answer To Reset (ATR) character string following the issuing of a RESET signal to the cryptographic module (05 01 02 01)

• Critical Security Parameters stored in EEPROM as part of the cryptographic module personalization operation.

The ActivCard applets are composed of the following elements:

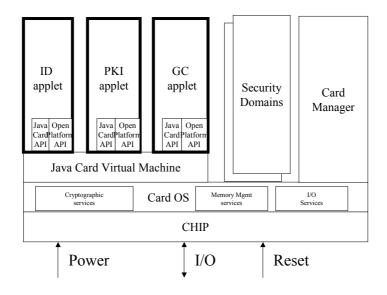
- ID applet package version 1.0.0.23, 1.0.0.24
- PKI applet package version 1.0.0.26, 1.0.0.30
- GC applet package version 1.0.0.26, 1.0.0.28

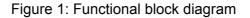
The applet package byte code is loaded in the cryptographic module memory.

The applets offer services to external applications, and rely on key management, secure memory management and cryptographic services provided by the cryptographic module. The services are activated with "APDU commands" sent to the cryptographic module.

Applets depend on a unique security domain for the security configuration. This SD can either be the Card Manager or a separate domain.

The Card Manager is itself a Security Domain with additional services to load, install applets and control the global cryptographic module status.





Cyberflex Access 64K with ActivCard Applet Suite Security Policy

Every security domain holds one or more security domain Key Sets composed of TDES keys. The ownership of a key set allows for establishing a secure channel (SC) between the host and either the security domain or the security domain applets. The SC is generally used for administrative operations such as entering the application keys in the applets instances belonging to the security domain, or entering new key sets in the security domain itself. Note that a security domain key set can be used to enter a replacement key set in the same security domain – the replacement involves the deletion of the original key set. This is how an Applet Security Controller role (ASC), which solely owns the replacement key set, can take control of the personalization of all applet instances belonging to a security domain.

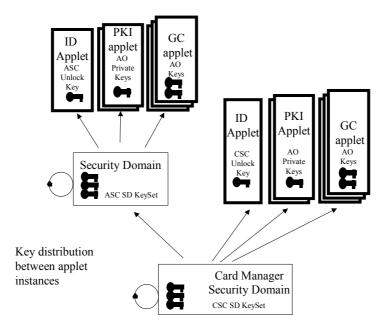


Figure 2: Key Distribution – Role separation

Also note that the Card Security Controller (CSC) role, which owns keys sets of the Card Manager, is also an Applet Security Controller role for all applet instances depending on the Card Manager security domain

4.1 MODULE INTERFACES

The electrical and physical interface of the Cyberflex Access 64K v1 with ActivCard applet suite, as a cryptographic module, is comprised of the 8-electrical contacts from the face of the cryptographic module to the chip. These contacts conform to the following specifications.

4.1.1 Physical Interface description

The Cyberflex Access 64K v1 with ActivCard applet suite supports eight contacts that lead to pins on the chip. Only five of these are used. The location of the contacts complies with ISO/IEC 7816-2 standard. Minimum contact surface area is 1.7mm * 2.0 mm.

Contact dimensions are standard credit card compliant as per ISO/IEC 7816-1 standard:

Dimension	Value
Length	85.5mm
Width	54.0mm

Cyberflex Access 64K with ActivCard Applet Suite Security Policy

Revision : 2.1

Thickness 0.80mm

4.1.2 Electrical specifications

4.1.2.1 Specific electrical functions of the contacts:

Contact	Function
C1	Vcc supply voltage 3 to 5V +/- 0.5V
C2	RST (Reset)
C3	CLK (Clock)
C4	Reserved for Future Use (RFU)
C5	GND (Ground)
C6	Not used
C7	I/O bi-directional line
C8	Reserved for Future Use (RFU)

4.1.2.2 ICC supply current:

Maximum value: 10 mA at 5MHz (3mA type), short time peak value according to ISO 7816-3.

The communication between the card reader and the Cyberflex Access 64K v1 with ActivCard applet suite is based on a standardized, half-duplex character transmission, ISO 7816 protocol.

Both protocols T=0 and T=1 are supported.

4.1.3 Logical Interface Description

Once electrical (physical) contact and data link layer contact is established between the cryptographic module and the card reader, the cryptographic module functions as a "slave" processor to implement and respond to the card reader commands. The cryptographic module adheres to a well-defined set of state transitions. Within each state, a specific set of commands is accessible. The details of these commands are listed hereafter.

5. ROLES & SERVICES

5.1.1 Roles

The Cyberflex Access 64K v1 with ActivCard applet suite defines four distinct roles that are supported by the on-module cryptographic system: Card Security Controller (CSC) role, Applet Security Controller (ASC) role, Application Operator role, and Card Holder role.

5.1.1.1 <u>User Roles:</u>

- **Card Holder Role** The Card Holder role is responsible for insuring the ownership of his cryptographic module and for not communicating his PIN. An applet authenticates the Card Holder by verifying his PIN.
- Application Operator Role The Application Operator role represents an external application
 requesting the services offered by the applets. An applet authenticates the Application Operator
 role by verifying the possession of a TDES key.

5.1.1.2 <u>Cryptographic Officers roles:</u>

- Card Security Controller (CSC) Role: This role is responsible for managing the security configuration of the card manager and security domains. The CSC role authenticates to the cryptographic module by demonstrating to the Card Manager application that he possesses the knowledge of a TDES key set stored within the Card Manager. By successfully executing a series of commands, the CSC role establishes a secure channel to the Card Manager; establishment of this channel includes mutual authentication of roles between the CSC role and the Card Manager. Once established, authorization (on the cryptographic module) to information and services is granted by the Card Manager.
- Applet Security Controller (ASC) Role: This role is responsible for managing the security configuration of the applets. The ASC role authenticates to the cryptographic module by demonstrating to the Applet Security Domain that he possesses the knowledge of a TDES key set stored within the Security Domain. The ASC role has the privilege to unblock the PIN, after successive wrong PIN values have been tried. This is done by externally authenticating himself by proving the possession of a TDES key, in order to access the PIN unblock service of an ID applet instance. Note that the protection of the PIN unblock service by external authentication is optional, as the PIN unblock service is always accessible with the ID applet Security Domain Key Set.

5.1.2 Role Authentication

The Cyberflex Access 64K v1 with ActivCard applet suite supports role authentication.

- 5.1.2.1 User Role Authentication
 - The card holder role is authenticated with PIN or PIN Always
 - **PIN**: this Card Holder role must send a Verify PIN command to any ActivCard applet to access any applet service protected with PIN. The APDU corresponding to the applet service protected by PIN can access the service before the cryptographic module is removed or a reset order is send to the cryptographic module.
 - PIN Always: this Card Holder role must send a Verify PIN command to any ActivCard applet to access any applet service protected with PIN Always. The APDU corresponding to the applet service must be sent immediately after the PIN has been verified.
 - The Application Operator role is authenticated by the possession of a TDES key.
 - **External Authentication (XAUT) key**: The Application Operator role must prove the possession of a particular TDES key to access the GC Applet read or update service protected with External Authentication with this particular key: A 8-byte challenge is first obtained from the applet. The Application controlled by the operator encrypts the challenge with a 112-bit TDES key, and submits the resulting cryptogram for verification. The APDU corresponding to the particular applet service must be sent before the cryptographic module is removed or a reset order is send to the cryptographic module.

5.1.2.2 Cryptographic Officer Role Authentication

- The Cryptographic Officer role is authenticated by a TDES key or a TDES key set.
 - Secure Channel key set: The Cryptographic Officer (CSC or ASC) role must prove the possession of a key set composed of 3 TDES keys. Two keys (K_{MAC} , K_{ENC}) are used to derive session keys according to Global Platform specification described in [VOPS]. The session keys ensure the confidentiality of the command payload, allow the mutual authentication of the parties and protect the APDU command integrity. A third key (K_{KEK}) is used to encrypt keys transported within the APDU command.

 External Authentication (XAUT) key: The Cryptographic Officer (ASC) role must prove the possession of a particular TDES key to access the ID Applet PIN Unblock service protected with External Authentication with this particular key (K_{XAUT}). The host application controlled by the Cryptographic Officer role encrypts an 8 byte Card challenge with K_{XAUT}, and submits a PIN Unblock APDU including the resulting cryptogram for verification to the cryptographic module.

9

5.1.3 Services

5.1.3.1 Crypto Officer Role Administrative Services

5.1.3.1.1 Card Platform Administrative Services

One command set is supported by the CSC, and is, in fact, used only by the CSC to allow for the administration of the Security Domains and to load applets onto the cryptographic module. This command set includes the following commands:

- **INSTALL (CSC):** installing an Applet or a Security Domain requires the invocation of several different on-module functions. The INSTALL command is used to instruct a Security Domain or the Card Manager as to which installation/instantiation step it shall perform during an Applet installation process.
- LOAD (CSC): this command is used to load the byte-codes of the Load File (package) defined in the previously issued INSTALL command.
- **DELETE (CSC):** this command is used by the CSC to delete a Load File (package) or an Applet (applet instance).
- PUT KEY (CSC & ASC) : this command is used to add or replace Security Domain key sets.
- SET STATUS (CSC & ASC): this command is used to modify the life cycle state of the cryptographic module or the life cycle state of an application.

5.1.3.1.2 Applet Administrative Services

All services below are accessible by ASC role.

Common Administrative Services

The following services are provided by all instances of ID, GC and PKI applets.

- **INITIALIZE UPDATE.** This APDU corresponds to the OP secure channel specification. It is used to mutually authenticate with the Cryptographic Officer and derive the session keys.
- **EXTERNAL AUTHENTICATE**. This APDU corresponds to the OP secure channel specification. It is used to mutually authenticate with the Cryptographic Officer and derive the session keys for the secure channel.
- **SET STATUS**: This APDU is sent when the applet instance life cycle needs to be changed. The applet instance life cycle can be: SELECTABLE, BLOCKED, and PERSONALIZED.
- **SET APPLICATION UID**: This APDU is sent when the UID associated with the applet instance needs to be changed.
- CHANGE SECURITY PROPERTY: Change Applet ACRs

ID Applet Administrative Services

The ID applet provides Card Holder Verification (CHV) services. Here are the different APDUs / Services that are provided by an ID applet instance:

• **CHANGE PIN / UNBLOCK**. All PIN-protected services of all applet instances that are attached to a particular ID instance are not accessible to the Card Holder when successive PIN verifications for that ID instance fail. These applets are then in "PIN blocked" state.

10

- The Change PIN APDU is used to set a new PIN value and recover Card Holder access when used within a secure channel of the Cryptographic Officer.
- If the applets are not blocked, and the APDU is used outside a secure channel, the Change PIN APDU is used to set a new PIN value if the current PIN can be presented by the card holder.
- The Get Challenge / AC External Authenticate may also be used to recover Card Holder access from the Cryptographic Officer when the PIN is blocked.
- **PUT KEY**. This APDU is used to enter the XAUT key used to unblock the PIN, and must be used with a secure channel. The APDU format is compliant with OP specification.
- **GET CHALLENGE**. This APDU is used in combination with AC external Authenticate to perform an external authentication of the Application Operator in order to unblock the PIN.
- **AC EXTERNAL AUTHENTICATE**. This APDU is used in combination with a Get Challenge; this APDU is used to unblock the PIN by presenting a cryptogram produced by TDES encryption of the challenge with the XAUT key (see put key). It also provides the ID applet instance with the new PIN value.
- **CHANGE PIN AFTER FIRST USE**. This APDU indicates that the Card Holder must change his PIN before any PIN protected service can be accessed.
- **UPDATE PROPERTIES**: Update install parameters of ID applet
- **RESET PIN**: Clear PIN and PIN unblock key

PKI Applet Administrative Services

The PKI Applet provides RSA-based cryptographic services. There is one RSA private key for each PKI applet instance. The corresponding certificate is located in the attached GC instance. Here are the different APDUs / Services that are provided by a PKI applet instance:

- GENERATE KEY PAIR. This APDU is used to generate a RSA Key Pair in the cryptographic module. The Private Key is associated to a PKI applet instance.
- **PUT KEY**. This APDU is used to import/unwrap the private key (Chinese Remainder Theorem) components. The APDU format follows OP specification. There is a unique private key for each PKI applet instance.

GC Applet Administrative Services

The Generic Container Applet provides secure storage services. Each GC applet instance corresponds to one storage area consisting of two buffers: one buffer contains the TAGs and Lengths of stored data elements, and the other buffer contains the values of each data element.

Here are the different APDUs / Services that are provided by a GC applet instance:

• **PUT KEY**. This APDU imports/unwraps the TDES XAUT keys. The APDU format follows OP specification. There are three XAUT keys for each GC Applet instances. Read Tag+Length Buffer key, Read Value Buffer key, and Update any buffer key.

5.1.3.2 Usage services

5.1.3.2.1 Card Platform Services

Commands that are available for both the Crypto Officer & the User are the following commands:

• **EXTERNAL AUTHENTICATE**: this command is used by the cryptographic module to authenticate the host, to establish the Secure Channel, and to determine the level of security

required for all subsequent commands within the Secure Channel. A previous and successful execution of the INITIALIZE UPDATE command is required prior to processing this command.

- **GET DATA**: the GET DATA command is used to retrieve a single data object. This command is available outside of a Secure Channel (no security condition). However, if issued within a Secure Channel, it must follow the same security level as defined in EXTERNAL AUTH.
- **GET STATUS**: if the Card Manager is the current application, this command is used to retrieve Card Manager information according to a given search criteria.
- **GET RESPONSE**: this command is restricted to T = 0 ISO protocol for an incoming command which have data to send back. That data is received with the GET RESPONSE command sent immediately after the command it is related to.
- **INITIALIZE UPDATE**: this command is used to initiate a Secure Channel with the Card Manager or a Security Domain. Cryptographic module and host session data are exchanged, and session keys are derived by the cryptographic module upon completion of this command. However, the Secure Channel is considered open upon completion of a successful EXTERNAL AUTHENTICATE command that must immediately follow the INITIALIZE UPDATE command.
- **PUT DATA**: this command is used to store or replace one tagged data object provided in the command data field.
- **SELECT**: this command is used for selecting an application (Card Manager, Security Domain or Applet). The Card Manager may be selected either for the loading of a Load File or for installing a previously loaded application (or Security Domain).
- **PRNG Statistical Test:** this command is used to execute the FIPS140-2 approved statistical tests for randomness on the on-card PRNG.

All commands except (Select, Initialize update, External Authentication and Get Status) need a secured channel to be executed. During the secured channel opening, the command access condition is specified ('CLEAR','MAC','MAC+ENC') and an access control is done on received command.

5.1.3.2.2 Applet Usage Services

Common Usage Services

The following services (APDUs) are common to all instances of GC, ID and PKI applets:

- **SELECT**: This APDU causes the selection of the applet. The select() method of the applet instance is called.
- **GET PROPERTIES**. This APDU is used to obtain information about applet instance configuration.
- **VERIFY CHV**. This APDU checks the PIN presented by the Card Holder against the current PIN associated with the ID applet instance.

ID Applet Usage Services

The ID applet provides Card Holder Verification (CHV) services. All ID applet usage services are described in the Common Usage Services section above.

PKI Applet Usage Services

The PKI Applet provides RSA-based cryptographic services. There is one RSA private key for each PKI applet instance. The corresponding certificate is located in the attached GC instance. Here are the different APDUs / Services that are provided by a PKI applet instance:

Page : 11 / 25

ActivCard[®]

• **GET CERTIFICATE**. This APDU is used to obtain the certificate corresponding to the PKI applet instance private key. The certificate is located in the GC instance that is attached to the PKI applet instance.

12

• **SIGN**. This APDU uses the RSA private key in the applet instance to sign data.

GC Applet Usage Services

The GC Applet provides secure storage services. Each GC applet instance corresponds to one storage area consisting of two buffers: one buffer contains the TAGs and Lengths of stored data elements, and the other buffer contains the values of each data element.

- Here are the different APDUs / Services that are provided by a PKI applet instance:
 - **UPDATE BUFFER**. This APDU is used to write or modify data elements in storage area.
 - **READ BUFFER**. This APDU is used to read data elements from storage area.
 - **GET CHALLENGE**. This APDU is used in combination with GC external Authenticate to perform an external authentication.
 - AC EXTERNAL AUTHENTICATE. This APDU communicates the cryptogram obtained by TDES encryption of a card challenge with the TDES key associated to the service – here read or update buffer – protected by XAUT.

5.1.3.3 Relation	ship between l	Roles & Services:	Card Platform
------------------	----------------	-------------------	---------------

Roles/Services	CSC role (Card Manager Security Domain)	No Role (Unauthenticated)
INSTALL	x	
LOAD	х	
DELETE	х	
EXTERNAL AUTHENTICATE	х	
GET DATA		Х
GET STATUS		Х
GET RESPONSE		х
INITIALISE UPDATE	x	
PUT DATA	x	
PUT KEY	x	
SELECT		х
PRNG Statistical TEST		Х
SET STATUS	Х	

Table 1: Role and possible ACR configuration for Card Manager

Cyberflex Access 64K with ActivCard Applet Suite Security Policy

5.1.3.4 <u>Relationship between Roles & Services: Applets</u>

5.1.3.4.1 Access Control Rules

Each applet service is associated with a role-based Access Control Rule that also indicates the allowed role for that service, as detailed in the previous section.

The Access Control Rule may be configurable or fixed depending on the Applet service. Each applet instance may be configured independently. Once set, the ACR cannot be deleted or modified for the applet instance lifetime.

The applet services are invoked by external APDU commands sent to the cryptographic module. The ACRs are applied on the APDU commands.

All services are specified in the respective Applet Specification documents.

Cyberflex Access 64K with ActivCard Applet Suite Security Policy

5.1.3.4.2 Roles vs. Services: ID Applet

Services with configurable ACR are in italic.

Role / Authentication Method Vs. Services	No Role / None	Cryptograp hic Officer (CSC/ASC) / SECURE CHANNEL	Application Operator / XAUT	Card Holder / PIN
ID Applet				
INSTALL		>		
CHANGE PIN/UNBLOCK		>	>>	
GET PROPERTIES	$>\!$			
INITIALIZE UPDATE	\triangleright			
EXTERNAL AUTHENTICATE		\ge		
VERIFY CHV				$\left \right\rangle$
PUT KEY		>		
GET CHALLENGE	\geq			
AC EXTERNAL AUTHENTICATE			>	
CHANGE PIN AFTER FIRST USE	\triangleright			
SET STATUS		\geq		
SET APPLICATION UID		\searrow		
CHANGE SECURITY PROPERTIES		\geq		
UPDATE PROPERTIES		$\mathbf{\mathbf{\mathbf{\mathbf{\mathbf{\mathbf{\mathbf{\mathbf{\mathbf{\mathbf{\mathbf{\mathbf{\mathbf{\mathbf{\mathbf{\mathbf{\mathbf{\mathbf{$		
RESET PIN		\ge		

Table 2. Roles & possible ACR configuration for ID applet services

5.1.3.4.3 Roles vs. Services: GC Applet

Role / Authentication Method Vs. Services	No Role / None	Cryptographic Officer (CSC/ASC) / SECURE CHANNEL	Card Holder / PIN	Card Holder / PIN ALWAYS	Application Operator / XAUT	A.O. or C.H. / XAUT or PIN	A.O. and C.H /. XAUT then PIN
GC Applet							
INSTALL							
GET PROPERTIES	$\left \right\rangle$						
INITIALIZE UPDATE	$\left \right\rangle$]					
EXTERNAL AUTHENTICATE		\land					
UPDATE BUFFER	$\left \right\rangle$		\geq	\ge	\geq	\succ	$\left \right\rangle$
READ BUFFER	$\left \right\rangle$		\succ	\ge	\ge	\succ	$\left \right\rangle$
GET CHALLENGE	$\left \right\rangle$]					
PUT KEY							
AC EXTERNAL AUTHENTICATE						\ge	\ge
PIN VERIFY			$\left \right\rangle$	$\left \right\rangle$			
SET STATUS							
SET APPLICATION UID							
CHANGE SECURITY PROPERTIES							

Table 3. Roles & possible ACR configuration for GC applet services

14

5.1.3.4.4 Roles vs. Services: PKI Applet

Role / Authentication Method Vs. Services	No Role / None	Cryptographic Officer (CSC/ASC) / SECURE CHANNEL	Card Holder / PIN	Card holder / PIN ALWAYS
PKI Applet				
INSTALL				
GET PROPERTIES	\succ			
INITIALIZE UPDATE	\succ			
EXTERNAL AUTHENTICATE				
GENERATE KEY PAIR			\triangleright	
GET CERTIFICATE	$\left \right\rangle$		\times	$\left \right\rangle$
SIGN			\times	$\left \right\rangle$
PIN VERIFY			\times	$\left \right\rangle$
PUT KEY				
SET STATUS				
SET APPLICATION UID				
CHANGE SECURITY PROPERTIES				

Table 4. Roles & possible ACR configuration for PKI applet services

5.1.3.5 Module Cryptographic Functions

The purpose of the Cyberflex Access 64K v1 with ActivCard applet suite is to provide a FIPS approved platform for applets that may in turn provide cryptographic services to end-user applications. The keys represent the roles involved in controlling the cryptographic module. A variety of FIPS 140-2 validated algorithms are used in the Cyberflex Access 64K v1 with ActivCard applet suite to provide cryptographic services; these include:

15

- TDES, (2 keys TDES)
- SHA-1,
- RSA PKCS1 (512, 768, 1024 bit keys)

The TDES (CBC mode) algorithm is used both for authenticating the Crypto Officer (EXTERNAL AUTH command) and is used for encrypting data flow from the external application to the cryptographic module environment. The reverse direction is not encrypted; i.e. the status words returned in response to an APDU are not encrypted. TDES, RSA and SHA-1 algorithms are provided as services through Java APIs to applets that may be loaded onto the cryptographic module.

5.1.3.6 <u>RNG</u>

The Cyberflex Access 64K v1 with ActivCard applet suite offers the services of a FIPS approved PRNG using ANSI X9.31 standard.

5.1.3.7 <u>Self Tests</u>

5.1.3.7.1 Power Up Self Tests

The Cyberflex Access 64K v1 with ActivCard applet suite performs the required set of self-tests at power-up time. When the Cyberflex Access 64K v1 with ActivCard applet suite is inserted into a smart card reader, once power is applied to the cryptographic module (contact) interface, a "Reset" signal is sent from the reader to the cryptographic module. The cryptographic module then performs a series of

ActivCard

GO/NO-GO tests before it responds (as specified by ISO/IEC 7816) with an Answer To Reset (ATR) packet of information. These tests include:

16

- RAM functional test & clearing at Reset,
- HRNG functional test,
- EEPROM Firmware integrity check,
- Algorithm (known answer) tests for:
 - CRC16,
 - DES (ECB & CBC mode encrypt/decrypt, not available for use),
 - TDES (ECB & CBC mode encrypt/decrypt),
 - SHA-1 Hashing,
 - RSA PKCS1 sign and verify.

If any of these tests fail, the cryptographic module will respond with an ATR and a status indication of self-test error. Then, the cryptographic module will go mute. No data of any type is transmitted from the cryptographic module to the reader while the self-tests are being performed. DES is not available through the cryptographic module interface.

5.1.3.7.2 Conditional Tests

RSA Key generation:

A pair wise consistency check is performed during key generation.

Random Number Generator:

HRNG: A 16 bits continuous testing is performed during each use of the Hardware nondeterministic RNG. The HRNG is used to generate seed values to feed the PRNG.

PRNG: A 16 bits continuous testing is performed during each use of the FIPS140-2 approved deterministic RNG.

Software/Firmware load test

A TDES CBC MAC is verified each time an applet is loaded onto the cryptographic module.

5.1.4 Critical Security Parameters:

5.1.4.1 Cryptographic Keys :

The Cyberflex Access 64K v1 with ActivCard applet suite includes the following keys:

- Initialization Key, K_{init} used only for the first Card Manager key-set loading,
- Crypto Officer Security Domain keys,
- TDES Session keys (keys derived from Crypto Officer keys set(s))
- And in addition, applets Security Domain keys sets.

A Security Domain key set is structured in such a way as to contain three types of TDES keys:

- K_{enc,auth} used to derive session keys for Crypto Officer authentication and encrypted mode of the secure channel,
- K_{mac}, used to derive session key for MAC mode of the secure channel,
- K_{kek} used to encrypt keys, to be imported into the platform.

Security Domains allow a number of distinct roles to be established on the cryptographic module. These are roles that control access to the various applets stored on the cryptographic module. A Security Domain represents the role of an application (applet) operator.

5.2 LIST OF APPLETS CSPS

The following Critical Security Parameters (CSPs) are managed from the applets:

• Authentication Method (or ACR): These data elements define the Authentication Method that is permanently set for the service. Several services offer a configurable Authentication Method. For such services, the authentication method should be set according to the tables in section 5.1.3.4.

External Authentication Keys: These are TDES keys that enable the authentication of Application • Operators (GC read / GC Write) or Cryptographic Officers (PIN Unblock).

17

- RSA private keys: are managed (generated, unwrapped) from the PKI applet using the java card • cryptographic services. These keys are used to sign data.
- Personal Identification Numbers or passwords (PIN): PINs and PIN attributes are managed from . the ID applet, which relies on the Java Card PIN management service.

The following Security Relevant Data Items are used (but not managed) from the applets:

Open Platform Key Sets: are managed by the card manager or security domain. These keys enable the authentication of the Cryptographic Officer, and the encryption of data or keys incoming from these entities. Although the applets do not manage these CSPs, the OP key sets are used by the applets to enable the secure channel service at the applet level.

The different applet services rely on the Java Card API to generate, create, modify, control, protect, transport, use or delete the CSPs.

Cyberflex Access 64K with ActivCard Applet Suite Security Policy

Revision: 2.1

5.3 ACCESS TO CSPS VS SERVICES

The following Matrix shows for each applet how services access CSPs.

18

5.3.1 ID Applet

ID applet Columns: Services(roles) Rows: Access to CSPs	Card	Application Operator	Cryptographic Officer	INSTALL-instantiate (CSC)	CHANGE PIN/UNBLOCK(ASC)	GET PROPERTIES(any)	INITIALIZE UPDATE(any)	EXIERNAL AUTHENTICATE(ASC)	VERIFY CHV(C.H)	PUT KEY(ASC)	GET CHALLENGE (any)	AC EXTERNAL AUTHENTICATE(ASC)	CHANGE PIN AF LEK FIKS I USE(any)	UPDATE PROPERTIES (ASC)	CHANGE SECURITY PRPERTIES	RESET PIN (ASC)	Set Status (ASC)
Access Control Rules																	
Set ACR			\ge	\ge											\ge		
PIN or Password																	
Set PIN controls			$\left \right>$	\times										ig >			
Set PIN			\succ	\times												\ge	
Change/Unblo ck PIN	$\left \right\rangle$	\mathbb{X}	$\left \right>$		\times												
Verify PIN	\ge								\ge								
External Authentication Keys																	
Delete key			\ge							\times							
Enter key			\succ							\succ							
Verify cryptogram		X			\times							ig					
Card Manager Key set																	
Verify Cryptogram			\mathbb{X}		\mathbf{X}			X		\mathbf{X}							
Decrypt APDU payload			\square		\times			`		\times							
Applet Instance Status																	
Change Status			\ge													\ge	\ge

5.3.2 PKI Applet

PKI applet services Columns: Services (roles) Rows: Access to CSPs	Card Holder	Cryptographic Officer	INSTALL instantiate (CSC)	GET PROPERTIES (any)	INITIALIZE UPDATE(any)	EXTERNAL AUTHENTICATE(ASC)	GENERATE KEY PAIR (ASCor CH)	GET CERTIFICATE(any)	SIGN(C.H)	Set Status(ASC)	CHANGE SECURITY PROPERTIES(ASC)	PIN VERIFY(C.H)	PUT KEY(ASC)
Access Control Rules													
Set ACR		\ge	\ge								\ge		
PIN or Password													
Verify PIN	\ge											\ge	
RSA Key Pair													
Generate Key Pair	\ge	\ge					\times						
Enter CRT components		\ge											\succ
Delete private key		\succ											\succ
Sign data	\succ								\times				
Card Manager Key set													
Verify Cryptogram		\searrow				\times							
Decrypt Data		\searrow				\times							\ge
Applet Instance Status													
Change Status		\searrow								$\left \right>$	1		

5.3.3 GC Applet

GC applet services Columns: Services (roles) Rows: Access to CSPs	Card Holder	Cryptographic Officer	Application Operator	INSTALL (Instantiate) (CSC)	GET PROPERTIES (any)	INITIALIZE UPDATE (any)	EXTERNAL AUTHENTICATE (ASC)	Set Status	UPDATE BUFFER (ASC or A.O or C.H)	READ BUFFER (ASC or A.O or C.H)	GET CHALLENGE (any)	PUT KEY (ASC)	CHANGE SECURITY PROPERTIES (ASC)	GC EXTERNAL AUTHENT(A.0)	PIN VERIFY (C.H)
Access Control Rules															
Set ACR		\ge		\ge									\ge		
PIN or Password															
Verify PIN	\ge														\ge
External Authentication Keys															1
Delete key		\ge										\times			
Enter key		\ge										\times			
Verify cryptogram			\ge											\ge	
Card Manager Key set															
Verify Cryptogram		\ge					\ge					\ge			
Decrypt Data		\ge							\bowtie	\bowtie		$\overline{\mathbf{X}}$			
Applet Instance Status															
Change Status		\bowtie						\succ	1						

6. SECURITY RULES

6.1.1 Approved mode of Operation

To maintain the module in an approved mode of Operation, the operator must restrict the usage of the module as follows:

- Module service access control rules must be configured per tables 1, 2, 3, and 4 in section 5.1.3.
- follow all security rules below.

6.1.2 Authentication Security Rules

The module implements specific methods for identifying and authenticating the different roles. The implementation consists of the binding of a role-based Access Control Rule to each service.

- The module shall provide the following distinct operator roles: The Card Holder role, Application Operator role, Applet Security Controller role and Card Security Controller role.
- The applets shall provide role-based authentication: the card holder is authenticated by the card unique identifier, and the application operator and crypto officers are authenticated by the specific key set version and key index associated with their respective role.

ActivCard

• The Cryptographic Officer must prove the possession of a Key Set composed of 3 TDES keys. Two keys are used to authenticate the command payload. A third key is used to encrypt keys transported within the APDU command (Initialize Update & External Authenticate commands).

21

- Cryptographic services are restricted to authenticated roles.
- The Role authentication methods (ACRs) for each applet service are set by the Cryptographic officer during Applet instantiation and cannot be modified during the lifetime of the ID applet instance.
- When authentication of the role cannot be performed because the related key or password or key attributes are missing, the corresponding service must be disabled.
- The results of authentication must be set in transient memory and therefore cleared when the module is powered down.
- The Applet instance configuration may require the combined authentication of different roles to access a particular service. For instance the Application Operator and then the Card holder must both authenticate themselves to access the UpdateBuffer service.
- The Card Holder can access services requiring Application Operator authentication after the Application Operator has been authenticated successfully.
- The Application Operator can access services requiring Card Holder authentication by PIN after the Card Holder has been authenticated successfully. This rule is not applicable for services requiring Card Holder authentication with PIN ALWAYS.

6.1.3 Applet Life Cycle Security Rules

The Cyberflex Access 64K v1 with ActivCard applet suite allows only loading of FIPS approved applets. Applets can only be loaded through a secure channel; i.e. they pass from the external application to the cryptographic module in an encrypted and MACed form.

- The Card Holder must take the necessary measures to insure that the terminal and/or the Card Acceptance Device are controlled by a valid role: Card Holder, application operator or Cryptographic Officer / crypto-officer.
- The management of the life cycle of the applets load, install, delete, personalize keys, shall follow the Open Platform standard.
- Applets management and key management APDU commands (such as download, install, delete, put key) are protected by secure channel MAC (TDES-CBC). They have their origin authenticated and their integrity verified. In particular this protects the applet byte code against tampering when downloaded at post issuance.
- The download of validated applets packages and the installation of applet instances may either occur at pre-issuance, issuance or post-issuance.
- There may be as many instances of each applet as there are available cryptographic module resources.

6.1.4 Access Control Security Rules

- Keys must be loaded through a secure channel. Consequently, keys are always loaded in the encrypted form.
 - The password or PIN that is used by the applet to authenticate the Card Holder must not be divulged to other parties than the Card Holder.
 - The ID applet must be configured by the cryptographic officer so that:
 - After 1 <= N <= 255 consecutive unsuccessful PIN code validation attempts, the Card Holder services must be disabled. (eg. The PIN is blocked)
 - The PIN length L verifies the following rules:
 - 6 <= L <= 255 for PIN composed with random numeric (0-9) or alpha-numeric (0-9, a z, A Z) characters
 - If separation of roles between the Card Holder and Cryptographic officer is required for a particular service, such as the RSA Signature service the PIN always ACR must be selected.

6.1.5 Physical Security Rules

The physical security of the Cyberflex Access 64K v1 with ActivCard applet suite is designed to meet FIPS 140-2 level 3 requirements. A hard opaque epoxy is used to encapsulate the module to meet level 3 requirements. From the time of its manufacture, the cryptographic module is in possession of the Cryptographic Officer until it is ultimately issued to the end user.

6.1.6 Key Management Security Policy

6.1.6.1 Cryptographic key generation

-TDES Session key derivation using FIPS140-2 approved ANSI X9.31 PRNG for Secure Channel Opening.

- RSA key pair generation using FIPS140-2 approved ANSI X9.31 PRNG.

6.1.6.2 Cryptographic key entry

Keys shall always be input in encrypted format, using the Put Key command within a secure channel. During this process, the keys are double encrypted (using the Session Key and the K_{kek} Key).

6.1.6.3 Cryptographic key storage

The Keys are structured to contain the following parameters:

- Key id, which is the Id of the key,
- Algo Id, which determines which algorithm to be used,
- Integrity Mechanisms.

6.1.6.4 Cryptographic key destruction

The cryptographic module destroys cryptographic keys by reloading another key-set for Crypto Officer keys, Security Domains Applets Keys, or closing of secure channel for session keys. Key Management Details can be found in a specific proprietary document.

6.1.7 Mitigation of attacks Security Policy

Cyberflex Access 64K v1 with ActivCard applet suite has been designed to mitigate the following attacks:

- Simple Power Analysis,
- Differential Power Analysis.

7. SECURITY POLICY CHECK LIST TABLES

7.1 ROLES & REQUIRED AUTHENTICATION

Role	Type of authentication	Authentication data
Card Security Controller	TDES challenge response authentication	TDES keys (Secure Channel)
Applet Security Controller	TDES challenge response authentication	TDES key (Secure Channel and XAUT)
Application Operator	TDES challenge response authentication	TDES keys (XAUT)
Card Holder	Verify PIN	PIN

Cyberflex Access 64K with ActivCard Applet Suite Security Policy

Revision: 2.1

7.2 STRENGTH OF AUTHENTICATION MECHANISMS

Authentication Mechanism	Strength of Mechanism
TDES authentication	High
PIN	> 1 : 1,000,000

23

7.3 SERVICES AUTHORIZED FOR ROLES

Role	Authorized Services
Card Security Controller	The Card Security Controller services are listed in Section 5.1.3.1.1
Applet Security Controller	The Applet Security Controller services are listed in Section 5.1.3.1.2
Application Operator	The Application Operator Services are listed in Section 5.1.3.2.1
Card Holder	The card holder services are listed in Section 5.1.3.2.2

7.4 ACCESS RIGHTS WITHIN SERVICES

Service	CSP	Types of Access (eg. Read, Write, Execute)
Crypto Officer (CSC/ASC) Service	TDES Crypto Officer Keys	Execute (encrypt, decrypt), write (put key)
Application Operator Service	TDES Application Operator Keys	Execute (encrypt, decrypt)
Card Holder Service	PIN	Execute (Verify PIN), write (Change PIN)

7.5 MITIGATION OF OTHER ATTACKS

Other Attacks	Mitigation Mechanism	Specific Limitations
Simple Power Analysis	Counter Measures against SPA	N/A
Differential Power Analysis	Counter Measures against DPA	N/A

8. <u>References</u>

[JVM]	Java Card ™ 2.1 Virtual Machine Specification v1.1 - june 1999, Sun Microsystems
[JCAPI]	Java Card [™] 2.1 Application Programming Interface, Sun Microsystems
[JCDG]	Java Card ™applet developer's guide
[JCRE]	Java Card ™ 2.1 Runtime Environment (JCRE) Specification, Sun Microsystems
[VOPS]	Global Platform - Open Platform Card Specification, v2.0.1' – April 2000
[VOPI]	Visa Open Platform Card Implementation Specification - march 1999, Visa International

ActivCard[®]

[X9.31]	American Bankers Association, Digital Signatures using Reversible Public Key Cryptography for the Financial Services Industry (rDSA), ANSI X9.31-1998, Washington, D.C., 1998.
[FIPS140-2]	National Institute of Standards and Technology, FIPS 140-2 standard.
[FIPS140-2A]	0,
[FIPS140-2B]	National Institute of Standards and Technology, FIPS 140-2 Annex B: Approved Protection Profiles,
[FIPS140-2C]	National Institute of Standards and Technology, FIPS 140-2 Annex C: Approved Random Number Generators
[FIPS140-2D]	National Institute of Standards and Technology, FIPS 140-2 Annex D: Approved Key Establishment Techniques
[DES]	National Institute of Standards and Technology, Data Encryption Standard, Federal Information Processing Standards Publication 46-3, October 25, 1999.
[DES Modes]	National Institute of Standards and Technology, DES Modes of Operation, Federal Information Processing Standards Publication 81, December 2, 1980.
[DSS]	National Institute of Standards and Technology, Digital Signature Standard (DSS), Federal Information Processing Standards Publication 186-2, January 27, 2000.

9. ACRONYMS

Cyberflex Access 64K with ActivCard Applet Suite Security Policy

24

ActivCard

Acronyms	Definitions
ACR	Access Control Rule
AO	Application Operator
AP	Application Provider
APDU	Application Protocol Data Unit
API	Application Programming Interface
ASC	Applet Security Controller
ATR	Answer To Reset
CBC	Cipher Block Chaining
CO	Cryptographic Officer
СН	Card Holder
CSP	Critical Security Parameter
CSC	Card Security Controller
DES	Data Encryption Standard
ECB	Electronic Code Book
EEPROM	Electrically Erasable and Programmable Read Only Memory
GC	Generic Container
JCRE	Java Card ™ Runtime Environment
MAC	Message Authentication Code
OP	Open Platform
PIN	Personal Identification Number
RAM	Random Access Memory
ROM	Read only Memory
SD	Security Domain
SC	Secure Channel
TDES	Triple DES (112-bit length keys)
XAUT	External Authentication

25